October 10, 2022

HUD CAPITAL NEEDS ASSESSMENT

Environmental Due Diligence

Property Identification:

Peabody 1875 Dorchester Avenue Dorchester, Massachusetts 02124

AEI Project No. 463342

Site Inspection Date: July 26, 2022

Building Assessments

Site Investigation & Remediation

Energy Performance & Benchmarking

Industrial Hygiene

Construction Risk Management

Zoning Analysis Reports & ALTA Surveys

Prepared For:

Boston Housing Authority 52 Chauncy Street Boston, Massachusetts 02111

Prepared By:

AEI Consultants 112 Water Street, 5th Floor Boston, MA 02109 (857) 205-4165

AEI Main Contact: Karla King

National Presence

Regional Focus

Local Solutions



Boston Housing Authority 52 Chauncy Street, Boston, Massachusetts 02111

Subject: HUD CAPITAL NEEDS ASSESSMENT

Peabody

1875 Dorchester Avenue, Dorchester, Massachusetts 02124

AEI Project No. 463342

Dear Rick Jegorow:

AEI's Capital Needs Assessment (CNA) (the Physical Inspection Report) has been prepared for the above-mentioned asset (the Property). During the property assessment and research, our needs assessor met with agents representing the Property, or agents of the owner, and reviewed the property and its history. This assessment and Physical Inspection Report have been prepared in accordance with ASTM E2018-15 "Standard Guide for Property Condition Assessments: Baseline Property Condition Assessment Process", and HUD protocols, including the use of MAP Guide, revised March 2021. This Physical Inspection Report is written to meet the Multifamily Accelerated Processing (MAP) guidelines pursuant to the U.S. Department of Housing and Urban Development (HUD) mortgage insurance programs.

The purpose for which this report shall be used shall be limited to the use as stated in the contract between the Client and AEI.

The CNA was performed at the Client's request using the methods and procedures consistent with good commercial or customary practice designed to conform to acceptable industry standards. The Report may be relied upon by Boston Housing Authority, their respective successors and assigns, and by the United States Department of Housing and Urban Development (HUD).

In expressing the opinions stated in this report, AEI has exercised the degree of skill and care ordinarily exercised by a reasonably prudent capital needs assessor in the same community and in the same time frame given the same or similar facts and circumstances. Documentation and data provided by the Client, designated representatives of the Client or other interested third



parties, or from the public domain, and referred to in the preparation of this assessment, have been used and referenced with the understanding that AEI assumes no responsibility or liability for their accuracy.

The independent conclusions represent our professional judgment based on information and data available to us during the course of this assignment. AEI's evaluations, analyses and opinions are not representations regarding the design integrity, structural soundness, or actual value of the property. Factual information regarding operations, conditions and test data provided by the Client or their representative has been assumed to be correct and complete. The conclusions presented are based on the data provided, observations and conditions that existed on the date of the on-site visit.

Should you have any questions or require additional information, please contact Jeb Bonnett at 804-955-8373 or jbonnett@aeiconsultants.com.

Sincerely,

DRAFT
Karla King
Executive Vice President
AEI Consultants

DRAFT
Jeb Bonnett
Vice President - HUD Building Assessments
AEI Consultants

TABLE OF CONTENTS

1.0	EXECUTIVE SUMMARY AND PROPERTY DESCRIPTION	. 6
1.1	Overall Condition Of The Property	. 8
1.2	Remaining Useful Life	
1.3		
	PURPOSE AND SCOPE	
	Purpose	
	Scope of Work	
	Site Visit Information	
2.4	Reliance	15
	OVERALL GENERAL DESCRIPTION	
	Building and Unit Summary	
3.2		16
3.3		23
3.4		
3.5		
	Life & Fire Safety	
3./ 4.0	Interior Elements	41
	Moisture and Microbial Growth	
4.1		
4.3		
	Wind Zone	
4.5		
	Known Problematic Building Materials	
5.0	DOCUMENT REVIEW & INTERVIEWS	64
	Documents Reviewed	
	Interviews	
5.3		
5.4		
5.5		
5.6	HUD Real Estate Assessment Center (REAC) Inspection	65
6.0	ACCESSIBILITY & INTRUSIVE EXAMINATIONS	66
	Accessibility	
	Intrusive Examinations	
	Owner Proposed Improvements	
	OPINIONS OF PROBABLE COST	
	Financial Recap	
	Critical Repairs	
7.3	•	
7.4		
7.5		
	ASSESSOR QUALIFICATIONS	
9.0	LIMITING CONDITIONS	85

TABLE OF APPENDICES

APPENDIX A: Dwelling Unit Photo Documentation APPENDIX B: General Photo Documentation APPENDIX C: Street Map and Aerial Photo APPENDIX D: USGS Seismic Design Map



APPENDIX E: Pre-Site Visit Questionnaire
APPENDIX F: Record of all Documents Reviewed, Interviews, and Supporting Information

APPENDIX G: Property Evaluator Qualifications





1.0 EXECUTIVE SUMMARY AND PROPERTY DESCRIPTION

AEI was retained by Boston Housing Authority on May 24, 2022 to conduct a Capital Needs Assessment (CNA) at Peabody located at 1875 Dorchester Avenue in Dorchester, Massachusetts. The property features 103 dwelling units within 1 building, which was built in 1982 and is situated on 0.74 acres. The property was observed in good to fair physical condition.

According to the site contact, recently completed work includes

- full elevator machinery and cab modernization (2020)
- domestic hot water boiler replacement
- corridor lighting replacement with additional motion sensor activation (5 years)
- leasing office flooring replacement (2022)
- upgrade flooring to vinyl plank and some granite counters in approximately 10% of dwelling units (2020 to present)

According to the site contact, current work includes

full renovations to unit 221

Reported future renovations include

· on going dwelling unit renovations

In addition, the Boston Housng Authority reported a pilot program is in process to assess intercom replacements with intercoms which provide visual recognition capability.

A summary of the Property improvements is provided in the following table.

Item	Description
Property Type	Senior apartments
Number of Floors	Seven
Number of Apartment Units	103
Total Number of Buildings	1
Number of Apartment Buildings	1
Ancillary Buildings	None
Parking	21 total spaces
	19 of Regular Spaces
	2 of Accessible Spaces / 0 of Van Accessible Spaces
	13 Covered /4 Uncovered
	Source: Site Count
Gross Floor Area	77,798 per City of Boston Assessing Department
Net Rentable Floor Area	55,190 per Estimated from floor plans
Site Area	0.74 acres per City of Boston Assessing Department



Item	Description
Year of Construction	1982 per City of Boston Assessing Department



1.1 Overall Condition Of The Property

Code Compliance and Design

Subject property improvements appear to have been carried out in compliance with contemporary building codes and standard building practices at the time of their construction. The Project Manager did not observe any obvious building code violations, nor did management or City report any violations. The quality of planning and design provided for site improvements appears to be suitable, reflecting a relatively efficient use of space and an acceptable use of building materials and systems.

Overall Condition of the Property

Based on AEI's observation of the Property and improvements, the Property appears to be in overall good to fair condition.

Assuming the level of maintenance currently being provided at the subject property is continued and deferred maintenance specified herein is corrected, the property should continue to retain its ability to perform and compete in the local market in the future.

Recommendations in this Report

The recommendations in this report are based upon ASTM guidelines and are limited to visual observations. Testing of systems was not performed and no invasive or destructive testing was undertaken. No recommendations for immediate, further investigation have been included in the Assessment and Recommendation sections of this report.

1.2 REMAINING USEFUL LIFE

Based on the general condition of the Property reported above, it is AEI's opinion that the Remaining Useful Life (RUL) of the Property is estimated to be not less than 50 years barring any natural disasters. This opinion is based on its current condition and maintenance status, assuming any recommended Immediate Repairs or Replacement Reserves are completed and appropriate routine maintenance and replacement items are performed on an annual or as-needed basis. AEI's building RUL estimate is a subjective opinion based on observed and reported conditions obtained as part of the CNA assessment and is not an estimate of the Remaining Economic Life (REL) of the property.

AEI will identify items addressed as operating expenses as opposed to capital replacements that would be included in our Reserves for Replacement when sufficient documentation has been provided by the borrower.

No documentation regarding the differentiation between operating expenses and capital replacements was provided by the borrower.

1.3 LIST OF COMMONLY USED ACRONYMS

ADA	The Americans with Disabilities Act
-----	-------------------------------------



AHU	Air Handling Unit
ASTM	American Society for Testing and Materials
BOMA	Building Owners & Managers Association
BUR	Built-up Roof System
BTU	British Thermal Unit (a measurement of heat)
DWV	Drainage, Waste, Ventilation
EIFS	Exterior Insulation and Finish System
EMS	Energy Management System
EPDM	Ethylene Propylene Diene Monomer (rubber membrane roof)
EUL	Expected Useful Life
FCU	Fan Coil Unit
FEMA	Federal Emergency Management Agency
FFHA	Federal Fair Housing Act
FHA	Forced Hot Air
FHW	Forced Hot Water
FIRMS	Flood Insurance Rate Maps
FOIA	U.S. Freedom of Information Act (5 USC 552 et seq.) and similar state statutes.
FOIL	Freedom of Information Letter
GFI	Ground Fault Interrupt (circuit)
GPNA	Green Physical Needs Assessment
GWB	Gypsum Wall Board
HVAC	Heating, Ventilating and Air Conditioning
IAQ	Indoor Air Quality
IM / IR	Critical or Non-Critical Repair
MEP	Mechanical, Electrical & Plumbing
MDP	Main Distribution Panel
NA	Not Applicable
NFPA	National Fire Protection Association
PCA	Property Condition Assessment
PCR	Property Condition Report
PML	Probable Maximum Loss
PTAC	Packaged Through-wall Air Conditioning (Unit)
R&M	Repair and Maintain - Routine Maintenance
RR	Replacement Reserve
RTU	Rooftop Unit
SF	Square Feet
TPO	Thermoplastic Polyolefin Roof Membrane
VAV	Variable Air Volume Box
WDO	Wood Destroying Organisms



2.0 PURPOSE AND SCOPE

Cost Calculation Methodology

Estimates are based on construction costs developed by construction resources such as Marshall & Swift, RS Means, AEI's Commercial Inspectors' experience with past costs for similar projects, city cost indexes, consulting with local specialty contractors, client provided information, and assumptions regarding future economic conditions.

Actual costs may differ from AEI's cost estimates. Actual cost estimates are determined by many factors including but not limited to: choice and availability of materials, choice and availability of a qualified contractor, regional climate zone, quality of existing materials, site compatibility, and access to the subject property and buildings. Costs are solely based on material replacement and do not account for soft costs.

Critical Repairs

Items which will need to be performed as Critical Repairs (before loan closing) are included in the Critical Repairs Cost Estimate Table 7.2. Critical repairs are identified as either Life Safety or Accessibility. Those identified as "Life Safety" are needed to address hazards to life and health while those identified as "Accessibility" are needed to correct accessibility deficiencies. While these are not mutually exclusive, only one designation may be applied to each repair or alteration.

Life Safety repairs must be completed prior to Endorsement.

Accessibility repairs must be completed as soon as possible; and the CNA e Tool requires that the time estimated to complete each accessibility repair be identified as a number of months. If "as soon as" possible exceeds twelve months for any Accessibility repair, the corrective action plan must be referred to HUD headquarters to the attention of the Director of Technical Support in the Office of Multifamily Housing Production, who will determine whether the proposed corrective action plan is acceptable.

Non-Critical Repairs

Each of the Non-Critical (within 1 year of loan closing) Repair items noted during the survey is listed Table 7.3. Non-Critical Repairs are recommended for deferred maintenance that could result in physical depreciation or loss of property value. Non-critical repairs must be promptly and timely executed and completed within twelve months of endorsement, provided that the MF Regional Center/Satellite Office Director may approve an extended period not to exceed six additional months for unusual circumstances (e.g. work constrained by weather conditions or work requiring temporary relocation of elderly or disabled tenants.). A program of repairs and alterations which because of scale or quantity is reasonably expected to require more than a year to complete should be reconsidered as substantial rehabilitation.

Replacement Reserves



Items that will most likely need to be performed over the length of the evaluation period (20 years) such as repairs, replacements and significant maintenance items are listed in the Replacement Reserves Table (Table 7.4).

Items included in the Replacement Reserve Table are determined based upon the estimated useful life (EUL) of a system or component, the effective age (EA) of the system, and the remaining useful life (RUL) of that system. Factors that may affect the age and condition of a system include, but are not limited to, the frequency of use, exposure to environmental elements, quality of construction and installation, and amount of maintenance provided. Based on these factors, a system may have an effective age that is greater or less than its actual chronological age. Routine maintenance costs are not included as part of this assessment.

The Effective Useful Life (EUL) is the average amount of time in years that a system, component or structure is estimated to function when installed new and assuming that routine maintenance is practiced. It is based upon site observations, research, and judgment, along with referencing EUL tables from the United States Department of Housing and Urban Development guidelines. Accurate historical replacement records, if provided, are typically the best source of information. Exposure to the elements, initial quality and installation, extent of use, the quality and amount of preventive maintenance exercised, etc., are all factors that impact the effective age of a system or component. As a result, a system or component may have an effective age that is greater or less than its actual chronological age. The Remaining Useful Life (RUL) of a component or system equals the EUL less its effective age.

The Remaining Useful Life (RUL) is a subjective estimate based upon observations, or average estimates of similar items, components, or systems, or a combination thereof, of the number of remaining years that it is estimated to be able to function in accordance with its intended purpose before requiring replacement. Such period of time is affected by the initial quality of the system or component, the quality of the initial installation, the quality and amount of preventive maintenance, climatic conditions, extent of use and other factors.

The RUL estimate is an expression of a professional opinion and is not a quarantee or warranty, expressed or implied. This estimate is based upon the observed physical condition of the property at the time of the visit and is subject to the possible effect of concealed conditions or the occurrence of extraordinary events such as natural disasters or other unforeseen events that may occur subsequent to the date of the site visit. The RUL estimate is made only with regard to the expected physical or structural integrity of the improvements on the Property. Based upon observations during our site visit and information received from our interviews with building management and service personnel, which for the purpose of the CNA was deemed reliable, AEI prepared general-scope, Opinions of Probable Cost based on appropriate remedies for the deficiencies noted. Such remedies and their associated costs were considered commensurate with the Property's position in the market and prudent expenditures. These opinions are for components of systems exhibiting significant deferred maintenance, and existing deficiencies requiring major repairs or replacement. Repairs or improvements that could be classified as (i) cosmetic, (ii) decorative, (iii) part or parcel of a building's renovation program or to reposition the asset in the marketplace, (iv) routine or normal preventative maintenance, or (v) that are the responsibility of the tenants were not included.



2.1 PURPOSE

The purpose of this survey and related report is to assist Boston Housing Authority and HUD in the evaluation of the physical aspects of the subject property and how its condition may affect the soundness of their financial decisions over time. For this assessment, the Project Manager has performed a reconnaissance assessment of the subject property and its improvements, evaluated the apparent physical conditions, reviewed available documentation, assessed the expected useful life (EUL), and estimated the cost for repairs, replacements, and significant maintenance items. The Project Manager assessed a representative sample of the building/s; the assessment typically included roofs, operational components, parking structures, and all common areas and exteriors.

The CNA is not, and should not be construed as, a warranty or guarantee about the condition of the improvements. Neither is the Assessment intended to assure clear title to the property in question. This investigation was prepared for the sole use and benefit of Boston Housing Authority and HUD. Neither this report, nor any of the information contained herein shall be used or relied upon for any purpose by any person or entity other than Boston Housing Authority and HUD.

We have performed our services and prepared this Report in accordance with applicable, generally accepted engineering, environmental or appraisal consulting practices. We make no other warranties, either expressed or implied, as to the character and nature of such services and product.

2.2 SCOPE OF WORK

AEI was retained by Boston Housing Authority on May 24, 2022 to conduct a Capital Needs Assessment (CNA) to fulfill the due diligence requirements of a pending real estate transaction. The CNA was performed in conformance with the scope and limitations of ASTM Standard Practice E2018-15 and the U.S. Department of Housing and Urban Development Multifamily Accelerated Processing (MAP) Guide, Chapter 5 and related Appendices, revised March 2021. The CNA was performed at Peabody property located at 1875 Dorchester Avenue in Dorchester, Massachusetts. The scope of work included the following:

- The inspection of at least 10% of each unit type;
- The visual examination of the property's components, including MEP equipment, exterior walls, roofing, foundations, landscaping, utilities, and interior elements;
- The interviewing of property management and tenants;
- The information gathering from Freedom of Information request letters from the local Building, Zoning, and Fire departments;
- The data population of HUD's CNA E-Tool;

Any exceptions to, or deletions from, this practice are described in Section 7 of this report.



2.2.1 ASSESSMENT METHODOLOGY

The CNA meets the specifications of the lender and has included the following:

Preliminary Due Diligence

Prior to the site visit by the Property Evaluator, the pre-survey questionnaire was provided to the managers of the Property with a request that the questionnaire be completed prior to the visit.

Site Reconnaissance

The CNA findings are based on the visual, non-intrusive and non-destructive evaluation of various external and internal site and building systems and components as noted during a site walk-through survey conducted by AEI representatives. The survey included access and observation of representative tenant spaces and common areas.

Interviews and Research

AEI representatives conducted limited research to identify and review available maintenance procedures, available drawings, and other readily available documentation concerning the property. AEI representatives also conducted interviews with available management and maintenance staff. As conditions warranted, contractors for the property were contacted for pertinent information. AEI requested readily available records with public agencies familiar with the property to gather historical property information. A summary of findings have been included in the narrative sections of this report.

Report

The evaluation covered readily apparent conditions at the property. Upon completion of the site reconnaissance, interviews, and research, AEI produced this summary report. This report includes a discussion of topics related to the property condition and outlines the costs to correct the deficiencies noted. AEI formulates and presents the Critical Repairs, Non-Critical Repairs, and Replacement Reserves Schedule. The content in these tables is generated from the HUD CNA E-Tool.

Based upon observations during our site visit and information received from our interviews with building management and service personnel, which for the purpose of the CNA was deemed reliable, AEI prepared general-scope, Opinions of Probable Cost based on appropriate remedies for the deficiencies noted. Such remedies and their associated costs were considered commensurate with the Property's position in the market and prudent expenditures. These opinions are for components of systems exhibiting significant deferred maintenance, and existing deficiencies requiring major repairs or replacement. Repairs or improvements that could be classified as (i) cosmetic, (ii) decorative, (iii) part or parcel of a building's renovation program or to reposition the asset in the marketplace, (iv) routine or normal preventative maintenance, or (v) that are the responsibility of the tenants were not included.

It is the intent of the CNA to reflect material physical deficiencies and the corresponding opinion of probable costs that are (i) commensurate with the complexity of the Property and (ii) not minor or insignificant.



Standard Estimated Useful Life (EUL)

The EUL is the average amount of time in years that a system, component or structure is estimated to function when installed new and assuming that routine maintenance is practiced. HUD has hard coded an EUL associated with every component in the HUD CNA E-Tool. Neither AEI, nor any other provider can use different EULs for components in the CNA E-Tool.

Assessed Remaining Useful Life (ARUL)

This is the Needs Assessor's best professional judgment of the actual RUL of the Component ID based on observed conditions that may not agree with the auto-populated value in the Standard Remaining Useful Life field. Needs Assessors must provide a comment each time the ARUL field is populated in the CNA E-Tool.

Standard Remaining Useful Life (SRUL)

The SRUL Displays the RUL based on the Standard EUL less the current age of the component. This is an auto-populated field that is strictly math based.

2.3 SITE VISIT INFORMATION

Site Visit Facts

Date of Site Visit	July 26, 2022
Time of Site Visit	9 am
Weather Conditions	85 and Clear
Site Assessor	Keith Hoffses, R.A.
Site Escorts	Beatrice Ortega
Point of Contact	Beatrice Ortega
Total Units Inspected	22 units were inspected

Dwelling Units Inspected

Divening office trispected			
Building Identification	Unit Type	Unit Identification	Unit Status
1875 Dorchester Avenue	1-bed-1-bath	102	Occupied
1875 Dorchester Avenue	1-bed-1-bath	205	Occupied
1875 Dorchester Avenue	1-bed-1-bath	211	Occupied
1875 Dorchester Avenue	1-bed-1-bath	221	Vacant
1875 Dorchester Avenue	1-bed-1-bath	231	Occupied
1875 Dorchester Avenue	1-bed-1-bath	307	Occupied
1875 Dorchester Avenue	1-bed-1-bath	308	Occupied
1875 Dorchester Avenue	1-bed-1-bath	311	Occupied
1875 Dorchester Avenue	1-bed-1-bath	313	Occupied
1875 Dorchester Avenue	2-bed-1-bath	409	Occupied
1875 Dorchester Avenue	1-bed-1-bath	411	Occupied
1875 Dorchester Avenue	1-bed-1-bath	413	Occupied
1875 Dorchester Avenue	1-bed-1-bath	422	Occupied
1875 Dorchester Avenue	1-bed-1-bath	503	Occupied
1875 Dorchester Avenue	1-bed-1-bath	504	Occupied
1875 Dorchester Avenue	1-bed-1-bath	505	Occupied
1875 Dorchester Avenue	2-bed-1-bath	509	Occupied
1875 Dorchester Avenue	1-bed-1-bath	513	Occupied



Building Identification	Unit Type	Unit Identification	Unit Status
1875 Dorchester Avenue	1-bed-1-bath	514	Occupied
1875 Dorchester Avenue	1-bed-1-bath	606	Occupied
1875 Dorchester Avenue	1-bed-1-bath	607	Occupied
1875 Dorchester Avenue	1-bed-1-bath	612	Occupied

2.4 RELIANCE

The CNA is not, and should not be construed as, a warranty or guarantee about the condition of the improvements. Neither is the Assessment intended to assure clear title to the property in question. The investigation was conducted on behalf of and for the exclusive use of Boston Housing Authority (Client) and HUD solely for use in a property condition evaluation of the subject property. The report has been prepared only for the purpose of securing mortgage financing/re-financing and/or loan securitization. This report and findings contained herein shall not, in whole or in part, be disseminated or conveyed to any other party, nor used by any other party, in whole or in part without prior written consent of AEI. AEI acknowledges and agrees that the report may be conveyed to and relied upon by the Client, their successors and assigns, rating agencies and bond investors.

Reliance is provided in accordance with AEI's Proposal and Terms and Conditions executed by Boston Housing Authority on May 24, 2022. The limitation of liability defined in the Terms and Conditions is the aggregate limit of AEI's liability to the client and all relying parties.



3.0 OVERALL GENERAL DESCRIPTION

3.1 BUILDING AND UNIT SUMMARY

The Project Manager's findings are derived from a thorough review of all available resources, including but not limited to, construction drawings, rent rolls, interviews with property management, and field inspection observations. Please note that the building and unit matrices were populated in the CNA E-Tool and the Building Unit Mix report generated from that effort is attached below:

Unit Mix Breakdown

Unit Type ID	Square Feet	# of This Floorplan	Total Unit Square Footage
1-bed/1-bath	530	98	51,940
2-bed/2-bath	650	5	3,250
		Total NSF:	55,190

Building Breakdown

Building Identifier	Number of Stories	Gross Square Feet
1875 Dorchester Avenue	7	77,798
	Total GSF:	77,798

3.2 SITE

3.2.1 SITE TOPOGRAPHY

The property is generally flat with only minor variations in slope. There are no notable deficiencies or indications of deferred maintenance associated with the site's topography.

3.2.2 STORMWATER DRAINAGE

Item	Description	Action	Condition
Topography	Relatively level with no discernible slope	R&M	Good
Retaining Walls	Concrete retaining walls	RR	Good
	Subterranean subway enclosure		
Adjoining	Roughly at similar elevation to the Property.	R&M	Good
Properties			
Storm Water	Underground municipal drainage system	R&M	Good
Collection System			
Landscape	Landscaped areas sloped towards area drains	R&M	Good
Drainage System			
Pavement Drainage	Storm water area drains	R&M	Good
System			
Foundation	Not applicable	NA	Not applicable
Drainage System			



ASSESSMENT / RECOMMENDATION

No notable deficiencies or indications of deferred maintenance of topography, drainage or retaining wall features were observed or reported.

Photographs



Topography



Topography



Retaining wall



Surface drain

3.2.3 Access & Egress

Items	Description	Action	Condition
Site Access	Provided by 2 entrances / exits from following adjoining	R&M	Good
	municipal streets: Dorchester Avenue and Talbot Avenue		
Signalization at Site	No traffic lights are provided at the entrances to the	NA	Not applicable
Access	Property.		
Easement or Alley	A public transit subway system runs beneath the building	R&M	Good
Way			





Property entrance - parking garage



Property entrance - surface parking



Public transit subway enclosure



Public transit subway enclosure

3.2.4 PAVING, CURBING, & PARKING

Items	Description	Action	Condition
Asphalt Pavement	Asphalt pavement is provided for on-site parking and	RR	Good/Fair
	drive lanes		
Concrete Pavement	Not applicable	NA	Not applicable
Curbing	Granite	RR	Good
Seal Coating	Worn with grayish appearance but functional	RR	Good/Fair
Striping	Painted parking striping faded and worn	RR	Good/Fair
Total Number of	21 spaces: 8 spaces in an open lot; 13 spaces in grade	R&M	Good
Parking Spaces	level common parking garage		
Number of ADA	2	IM	Good/Fair
Spaces			



Parking overview - surface



Pavement and striping condition



Parking - garage



Parking garage pavement condition

3.2.5 FLATWORK (WALKS, PLAZAS, TERRACES, PATIOS)

Item	Description	Action	Condition
Sidewalks	Concrete	RR	Good/Fair
	Brick pavers		
Ramps	Not applicable	NA	Not applicable
Exterior Steps	Not applicable	NA	Not applicable
Handrails	Not applicable	NA	Not applicable
Loading Docks	Not applicable	NA	Not applicable







Main entry walkway

3.2.6 LANDSCAPING & APPURTENANCES

Item	Description	Action	Condition
Landscaping	Trees, shrubbery, and mulch	R&M	Good
Irrigation	Not applicable	NA	Not applicable
Perimeter Fencing	Wrought iron fencing Concrete site wall Chain link	RR	Good
Entry Gates	Not applicable	NA	Not applicable
Patio Fencing	Not applicable	NA	Not applicable
Refuse Area Fencing	Not applicable	NA	Not applicable
Site/Building Lighting	Exterior building mounted LED lights	R&M	Good
Parking Area Lighting	Exterior building mounted LED lights	R&M	Good
Signage	Building-mounted signs	RR	Good
Water Features	Not applicable	NA	Not applicable



Property signage



Landscaping



Metal fencing



Site wall



Chain link fencing



Building mounted lighting

3.2.7 RECREATIONAL FACILITIES

Other Structures

Item	Description	Action	Condition
Garages	Integral grade level common garage providing 13 parking	R&M	Good/Fair
	spaces		
Carports	Not applicable	NA	Not applicable
Maintenance Shed	Not applicable	NA	Not applicable
Porte Cochere	Not applicable	NA	Not applicable
Landscaping	Not applicable	NA	Not applicable
Structures			

3.2.8 SITE UTILITIES

Utility Provider	Provider
Natural Gas	Eversource
Electricity	Eversource
Potable Water	Boston Water & Sewer
Sanitary Sewerage	Boston Water & Sewer
Storm Sewer	Municipal
Fuel Oil	Not Applicable

Item	Description	Action	Condition
Domestic Water	Copper pipe	RR	Good/Fair
Supply Lines			
Waste Service Lines	PVC	RR	Good/Fair
	Cast Iron		
Lift Stations	Not applicable	NA	Not applicable
Waste Water	Not applicable	NA	Not applicable
Treatment System			
Water Wells	Not applicable	NA	Not applicable
Emergency	Diesel	RR	Good/Fair
Generator			
Transformers	Utility-owned, pad-mounted electrical transformer	R&M	Good
Alternative Energy	Not applicable	NA	Not applicable
Systems			







Transformer

Gas meter

3.3 STRUCTURAL FRAME & BUILDING ENVELOPE

3.3.1 FOUNDATION

A public transit subway system runs beneath the building.

Item	Description	Action	Condition
Foundation Type	Concrete slab-on-grade	R&M	Good
Foundation Walls	Thickened and reinforced concrete slab	R&M	Good
Building Slab	Concrete slab-on-grade	R&M	Good
Moisture Control	Pavement abuts the perimeter of the foundation.	R&M	Good
Uniformity	The foundation is considered to be generally uniform, but	NA	Not applicable
-	this could not be confirmed.		

ASSESSMENT / RECOMMENDATION

No notable deficiencies or indications of deferred maintenance of foundations were observed or reported.





Public transit subway enclosure



Parking - garage

3.3.2 FRAMING

3.3.2.1 FRAMING SYSTEM, FLOORS & WALLS

Item	Description	Action	Condition
Wall Structure	Concrete Frame, Masonry, Steel	R&M	Good
Secondary Framing Members	Steel lintels at window and door openings	R&M	Good
Mezzanine	Not applicable	NA	Not applicable
Walls and Floors Plumb, Level and Stable	No unusual problems were observed or reported.	R&M	Good
Significant Signs of Deflection, Movement	No unusual problems were observed or reported.	R&M	Good

3.3.2.2 CRAWL SPACES, ENVELOPE PENETRATIONS

As-built plans of the Property were unavailable for review to confirm the below ground components. An enclosed full height crawl space is located under the upper lobby area. The crawl space consists of load-bearing reinforced concrete perimeter and concrete masonry unit walls and interior columns.

The floor of the crawl space is poured concrete, and contains a concrete encased public transit subway tunnel . The flooring of the level above is constructed of concrete and steel framing.





Retaining wall



Property entrance - surface parking



Public transit subway enclosure



Public transit subway enclosure



Parking - garage

3.3.2.3 ROOF FRAME & SHEATHING

Item	Description	Action	Condition
Roof Design	Low-slope with no attic space	R&M	Good
Roof Framing	Steel framing	R&M	Good



Item	Description	Action	Condition
Roof Deck or	Metal deck with lightweight concrete	R&M	Good
Sheathing			
FRT Plywood	FRT plywood was not observed	NA	Not applicable
Significant Signs of	No unusual problems were observed or reported.	R&M	Good
Deflection,	·		
Movement			

3.3.2.4 FLASHING & MOISTURE PROTECTION

Roof flashing appeared to be in overall good to fair condition.

3.3.2.5 ATTICS & EAVES

Not applicable. The building does not have attics or eaves.

3.3.2.6 Insulation

The roofs are insulated with rigid insulation.

The depth of the insulation was not observable and the R value could not be determined.

3.3.2.7 EXTERIOR STAIRS, RAILS, BALCONIES/PORCHES, CANOPIES

Item	Description	Action	Condition
Balcony Framing	Not applicable	NA	Not applicable
Balcony Deck Material	Not applicable	NA	Not applicable
Balcony Railing	Concrete wall located at raised terrace	R&M	Good
Patio Construction	Brick paver patio	RR	Good/Fair
Terraces	Outdoor raised terrace has concrete pavers set over the roofing membrane	RR	Good/Fair
Fire Escapes	Not Applicable	NA	Not applicable
Elevated Walkway	Not applicable	NA	Not applicable
Exterior Stairs	Steel frame stairs with steel treads.	RR	Good/Fair






Common area patio



Raised terrace



Raised terrace



Exit stair

3.3.2.8 EXTERIOR DOORS & ENTRY SYSTEMS

Item	Description	Action	Condition
Unit Entry Doors	Not applicable	NA	Not applicable
Service Doors	Steel clad insulated door	RR	Good/Fair
Sliding Glass Doors	Aluminum frame	RR	Good
Overhead Doors	Not applicable	NA	Not applicable
Common Entrance	Aluminum storefront	RR	Good
Doors			



Main entry



Slding glass door



Storefront system



Service doors

3.3.3 SIDEWALL SYSTEM

Minor vertical joint cracking was observed at a window bay located on Talbot Avenue. Repair is required. (Non-Critical Repair)

Staining was observed on the building exterior, primarily due to condensate and deterioration at thru wall and window air conditioners. Pressure washing is recommended. (Non-Critical Repair)

Item	Description	Action	Condition
Primary Exterior	Unpainted Masonry Brick Veneer	IM/RR	Good/Fair
Wall Finishes and			
Cladding			
Trim Finishes	Not applicable	NA	Not applicable
Soffits/Eaves	Concealed	RR	Good
Sealants	Sealants are used at control joint locations of dissimilar	R&M	Good
	materials as well as at windows and doors.		
Painting	Not applicable	NA	Not applicable





Elevation - Dorchester Avenue



Elevation - side



Elevation - side



Elevation - Talbot Avenue



Masonry condition



Masonry crack (Non-Critical Repair)



Masonry staining (Non-Critical repair)



Masonry staining (Non-Critical repair)

3.3.3.1 **WINDOWS**

Condensation was observed at several windows scattered throughout the building. The condensation occurs due to failure of the insulating glazing perimeter seal. According to the site contact, approximately 10% of the windows are currently affected. Replacement of insulating glass at affected units is recommended. (Non-Critical Repair)

Residents reported difficulty with window opening operation at units 205, 422, 514 and generally throughout the building. This appears to be due to failure of sash counterbalances. An allowance for repair is recommended. (Non-Critical Repair)

Gaps and deterioration were observed at thru-wall air conditioner opening panels, scattered throughout the exterior elevations. Panel replacement and gap sealing is recommended. (Non-Critical Repair)

Item	Description	Action	Condition
Window Type	Single hung windows	RR	Good/Fair
Window Frame	Aluminum frame	RR	Good/Fair
Window Panes	Double pane insulated	RR	Good/Fair





Typical windows



Typical window



Typical window frame



Window condensation - 1-bed-1-bath - unit 221 (Non-Critical Repair)



Window lacks screen - 1-bed-1-bath - UFAS - unit 311 (Non-Critical Repair)



Window operation condition - 1-bed-1-bath - unit 514 (Non-Critical Repair)







Thru wall panel condition (Non-Critical Repair) Thru wall panel condition (Non-Critical Repair)

3.3.4 ROOFING FINISH

Roof ID	Construction Type	Approx. Area	Reported Age	RUL	Warranty	Action	Condition
Main	Low slope with	17,200	8 years	12 years	Not	RR	Good
	TPO (white)	SF			reported		
Raised Terrace	Low slope with	1,700 SF	8 years	12 years	Not	RR	Good
	membrane				reported		
	covered with						
	concrete pavers						

Roof ID	Drainage	Coping (parapet)	Skylights	Action	Condition
All	Internal drains	Not	Not	R&M	Good/Fair
		applicable	applicable		

Photographs



Roof overview



Roofing





Roof drain



Flashing



Roof penetration flashing



Raised terrace

3.4 MECHANICAL & ELECTRICAL SYSTEMS

3.4.1 PLUMBING

A leaking toilet was reported at unit 504. Repair is required. However, the work can be performed as a part of the property routine maintenance program. No costs are included in the Tables.

Item	Description	Action	Condition
Hot and Cold Water	Copper pipe	RR	Good/Fair
Distribution			
Polybutylene Water	No polybutylene piping was observed or reported.	NA	Not applicable
Piping			
Sanitary Waste and	PVC pipe	RR	Good/Fair
Vent	Cast iron pipe		
Domestic Water	Not applicable	NA	Not applicable
Circulation Pumps			
Domestic Water	Not applicable	NA	Not applicable
Heaters			
Domestic Water	Two (2) central natural gas-fired boilers with 399,999 btu	RR	Good
Boilers	capacity (manuf 2019)		



Item	Description	Action	Condition
Boiler Peripherals	Two (2) hot water storage tanks with 120 gallon capacity (manuf 2019)	RR	Good
Water Softening / Treatment	Not applicable	NA	Not applicable



Domestic hot water boilers



Hot water storage tanks



Water meter



Toilet leak reported - 1-bed-1-bath - unit 504

3.4.2 HVAC SYSTEMS

Non-functional and noisy bathroom fans were reported at units 205 and 514. Repairs are recommended. (Non-Critical Repair)

AEI observed damaged and loose baseboard heaters covers scattered throughout the property. An allowance for replacement is recommended. (Non-Critical Repair)

AEI observed gaps at a thru-wall air conditioner located on the Talbot Avenue elevation. Repair is required. (Non-Critical Repair)

Item	Description	Action	Condition
Cooling Equipment	Individual Split Systems with air-cooled condensing units	RR	Good



Item	Description	Action	Condition
Heating Equipment	Central Hydronic Boilers with Baseboard distribution	RR	Good/Fair
Cooling Tower	Not applicable	NA	Not applicable
Terminal Units	Baseboard radiant heaters	IM/RR	Good/Fair
Tonnage of Cooling	Two (2) split system condensers with a capacity of 1.5	RR	Good/Fair
Equipment	tons each served the community room. Tenants provide		
	their own thru wall air conditioners.		
Distribution System	Two pipe hydronic distribution system using steel pipe	R&M	Good/Fair
Controls	Local Thermostat	R&M	Good/Fair
Supplemental	Not applicable	NA	Not applicable
Systems			
Corridor and Stair-	Rooftop makeup air unit	RR	Good/Fair
tower Ventilation			
Toilet Room	Direct vent fans connected to central roof-mounted	R&M	Good
Ventilation	exhaust fans		



Hot water boilers



Fan not working - 1-bed-1-bath - unit 205 (Non-Critical Repair)



Typical bathroom ventilation fan - unit 221



Baseboard heater cover condition - 1-bed-1-bath - unit 221 (Non-Critical Repair)





Bathroom fan condition - 1-bed-1-bath - unit 514 (Non-Critical Repair)



Thru wall HVAC unit installation (Non-Critical Repair)



Common area - community room - split system fan coil



Split-system condenser - community room

3.4.3 ELECTRICAL SYSTEM

Item	Description	Action	Condition
Service Type	Underground lines to pad-mounted transformer	R&M	Good
Building Service	600-Amp, 120/208-Volt, three-phase, four-	R&M	Good
	wire, alternating current (AC)		
Typical	125 Ampere breaker panel	R&M	Good
Tenant Service			
Amperage			
Panel Manufacturer	General Electric (GE)	RR	Good/Fair
Overload Protection	Circuit breaker switches	R&M	Good
Service Wire	Not reported	R&M	Good
Branch Wiring	Copper wiring	R&M	Good
Ground Fault Circuit	Unit 514 kitchen lacks GFCI receptacle	IM	Good/Fair
Interrupter	·		





Main electrical distribution panel



Electric meters



Typical unit electrical panel - 1-bed-1-bath - unit 221



Emergency generator



1-bed-1-bath - unit 514 - kitchen lacks GFCI receptacle (Critical Repair)



Typical kitchen GFCI receptacle - unit 413



ASSESSMENT / RECOMMENDATION

The kitchen located at unit 514 lacks a GFCI receptacles. Installation of a GFCI receptacle is required. (Critical Repair)

The power to the property was reportedly sufficient.

3.5 ELEVATORS

Elevator Summary

Elevator/ Escalator ID	Туре	Brand	Capacity	Floors/ Stops	Install/ Modernize Date	Action	Condition
1 and 2	Two hydraulic elevators	Not provided	2,500 pounds	7 floors	2019	RR	Good

Elevator Inspection

Elevators/ Escalators	Inspection/ Certificate Type	Last Inspection/ Certification Date	Inspection Entity	Action	Condition
Elevators	Annual	06/04/21	Commonwealth of Masssachusetts	R&M	Good

ASSESSMENT / RECOMMENDATION

According to the site contact, the elevators were modernized in 2019. The elevators were observed to be in good condition with no significant deficiencies observed. The elevator machine rooms appeared to be well maintained. No unusual problems or concerns were noted or reported concerning speed, leveling, or sequencing. The elevator is serviced by an outside contractor as part of a yearly maintenance contract.



Elevator



Elevator machinery



3.6 LIFE & FIRE SAFETY

According the fire alarm inspection report, dated 3/9/2022, smoke detector deficiencies exist, including lack of access to devices in units 89, 105, 432, 433, 464, and 465. A heat detector in unit 37 was painted. Corrective action is required. (Critical Repair)

According the fire sprinkler inspection report, dated 9/9/2021, the following system deficiencies exist:

- ATS on the fire pump controller not wired to the generator
- lack of a guard on the fire pump shaft
- fire pump needs new packing glands and packing bolts
- test and drain on 6th floor leaking during test
- jockey pump not working and corroded

During the site visit it appeared that some items have been corrected. However, confirmation, reinspection, and correction of any remaining deficiencies is required. (Critical Repair)

The emergency call system appears to be original, and is beyond its estimated useful life. Replacement is recommended. (Non-Critical Repair)

Item	Description	Condition	Action
Fire Suppression Systems	100% Sprinkler Coverage with Wet pipe system	Good	RR
Fire Suppression System Inspection Date	A fire sprinkler inspection report dated 9/9/2021 was provided. Deficiencies were noted.	Fair	IM
Other Equipment and Devices	Strobe light alarms Illuminated exit signs Battery back up light fixtures Hard-wired smoke detectors are provided in common areas and dwelling unit halls and bedrooms. Emergency pull-cords were observed in bathrooms.	Fair	IM
Fire Extinguishers	Mounted on interior common area walls Last inspection completed on August 2022	Good	R&M
Fire Alarms	Hard-wired alarm panel	Good/Fair	RR
Fire Alarm Inspection Date	A fire alarm inspection report dated 3/9/2022 was provided. Deficiencies were noted.	Fair	IM
Fire Hydrants	There are fire hydrants located along the drive lanes	Good	R&M
Fire Egress Stairs	The building features interior staircase towers	Good	R&M





Fire alarm control panel



Fire department connection



Fire extinguisher



Fire life safety devices



Fire pump motor



Fire sprinkler riser and pump



Typical hardwired smoke detector - unit 221 - bedroom




Typical hardwired smoke detector - unit 221 - hall



Typical common area smoke detector



1-bed-1-bath- UFAS - unit 513 - emergency call device (Non-Critical Repair)



Emergency call annunicator panel



Interior exit stair

3.7 INTERIOR ELEMENTS

3.7.1 COMMON AREA INTERIOR ELEMENTS

Item	Description	Action	Condition
Community Room	A community room with numerous chairs and tables is located in the main building. Finishes include vinyl tile flooring with painted drywall walls and suspended acoustical tile ceilings.	RR	Good/Fair
Leasing Office	A leasing office with chairs, desks and office equipment is located in the building. Finishes include vinyl plank flooring with painted drywall walls and suspended acoustical tile ceilings.	RR	Good/Fair
Common Area Kitchen	A common area kitchen with cabinets, countertop, refrigerator, range, sink and microwave is located adjacent to the community room. Finishes include vinyl tile flooring with painted drywall walls and suspended acoustical tile ceilings.	RR	Good/Fair
Common Area Laundry	A common area laundry with 3 commercial washers and 3 commercial dryers is located in the main building. Finishes include vinyl tile flooring with painted drywall walls and suspended acoustical tile ceilings. The washers and dryers are leased.	RR	Good/Fair



Main lobby



Common area - upper lobby



Common area - kitchen, not UFAS compliant (Critical Repair)



Common area - laundry



Typical corridor



Upper level elevator lobby

3.7.2 DWELLING UNIT INTERIOR ELEMENTS

AEI observed deteriorated carpet located in unit 606. Replacement is required. (Non-Critial Repair)

AEI observed deteriorated vinyl flooring located in unit 205. Replacement is required. (Non-Critical Repair)

AEI observed damaged drywall walls located in units 205, 505 and 513. Repair is required. (Non-Critical Repair)

AEI observed damaged drywall ceilings and paint located in units 311, 504, 509 and 606. Repair is required. (Non-Critical Repair)

AEI observed kitchen cabinet deterioation located in units 311 and 509. Replacement is required. (Non-Critical Repair)

AEI observed vanity deterioation located in unit 606 bathroom. Replacement is required. (Non-Critical Repair)



AEI observed damaged and misaligned doors located in units 211, 311, 413 and 514. Repair is required. (Non-Critical Repair)

AEI observed a damaged range burner located in units 213. The residents reported a range not working properly in unit 413 and 509. Repair is required. (Critical Repair)

Unit Finishes

Item	Description	Action	Condition
Carpet	Residential grade carpet	IM	Poor
Resilient Flooring	Sheet vinyl	IM/RR	Good/Fair
(vinyl)	Vinyl tile		
	Vinyl tile		
Other	Not applicable	NA	Not applicable
Walls	Gypsum board with painted finish	IM	Good/Fair
Ceilings	Exposed concrete with painted finish	IM	Good/Fair
Window Coverings	Window blinds are provided	R&M	Good/Fair



1-bed-1-bath - unit 102 - living room



1-bed-1-bath - unit 102 - bathroom



1-bed-1-bath - unit 102 - bedroom



1-bed-1-bath - unit 102 - kitchen





1-bed-1-bath - unit 205 - bedroom



Flooring condition - 1-bed-1-bath - unit 205 - bathroom (Non-Critical Repair)



1-bed-1-bath - UFAS - unit 211 - kitchen



1-bed-1-bath - unit 205 - living room



1-bed-1-bath - unit 205 - kitchen



1-bed-1-bath - UFAS - unit 211 - bedroom






1-bed-1-bath - UFAS - unit 211 - bathroom



1-bed-1-bath - UFAS - unit 211 - bedroom



1-bed-1-bath - unit 221 - livingroom



1-bed-1-bath - unit 307 - living room



1-bed-1-bath - unit 307 - kitchen



1-bed-1-bath - unit 307 - kitchen





1-bed-1-bath - unit 307 - bedroom



1-bed-1-bath - unit 307 - bathroom



1-bed-1-bath - unit 307 - bathroom



1-bed-1-bath - unit 308 - kitchen



1-bed-1-bath - unit 308 - living room



1-bed-1-bath - unit 308 - bedroom



1-bed-1-bath - unit 308 - bathroom



1-bed-1-bath - UFAS - unit 311 - kitchen



1-bed-1-bath - UFAS - unit 311 - living room



1-bed-1-bath - UFAS- unit 311 - bathroom



1-bed-1-bath - UFAS - unit 313 - kitchen



1-bed-1-bath - UFAS- unit 313 - bathroom



1-bed-1-bath - UFAS - unit 313 - bedroom



1-bed-1-bath - UFAS - unit 411 - living room



1-bed-1-bath - UFAS - unit 411 - bathroom



1-bed-1-bath - unit - living room



1-bed-1-bath - unit - bedroom



1-bed-1-bath - unit - bathroom



1-bed-1-bath - unit 422 - kitchen




1-bed-1-bath - unit 422 - bedroom



1-bed-1-bath - unit 422 - bathroom



1-bed-1-bath - unit 503 - kitchen



1-bed-1-bath - unit 505 - bedroom



1-bed-1-bath - unit 505 - kitchen



1-bed-1-bath- UFAS - unit 513 - kitchen



1-bed-1-bath - UFAS - unit 513




2-bed-1-bath- UFAS - unit 409 - kitchen



2-bed-1-bath- UFAS - unit 409 - living room



2-bed-1-bath - UFAS- unit 409 - bedroom



2-bed-1-bath- UFAS - unit 409 - bedroom





2-bed-1-bath- UFAS - unit 409 - bathroom




2-bed-1-bath - unit 509 - bathroom



2-bed-1-bath - unit 509 - bedroom



2-bed-1-bath - unit 509 - bedroom



2-bed-1-bath - unit 509 - living room



2-bed-1-bath - unit 509 - kitchen



Wall base condition - 1-bed-1-bath - unit 205 (Non-Critical Repair)



Door condition - 1-bed-1-bath - UFAS - unit 211 (Non-Critical Repair)



Door condition - 1-bed-1-bath - UFAS - unit 213 (Non-Critical Repair)



Door condition - 1-bed-1-bath - UFAS - unit 311 (Non-Critical Repair)



Ceiling repair - 1-bed-1-bath - UFAS - unit 311 (Non-Critical Repair)



Entry door misalignment - 1-bed-1-bath - UFAS - unit 413 (Non-Critical Repair)





Ceiling condition - 1-bed-1-bath - unit 504 (Non-Critical Repair)



Wall condition - 1-bed-1-bath - unit 505 bathroom (Non-Critical Repair)



Wall base condition - 1-bed-1-bath - UFAS - unit 513 (Non-Critical Repair)



Wall base condition - 1-bed-1-bath - UFAS - unit 513 (Non-Critical Repair)



Wall condition - 1-bed-1-bath - UFAS - unit 513 (Non-Critical Repair)



Entry door closer condition - 1-bed-1-bath - unit 514 (Non-Critical Repair)





Ceiling condition - 1-bed-1-bath - unit 606 (Non-Critical Repair)



Flooring condition - 1-bed-1-bath - unit 606 (Non-Critical repair)



Bathroom ceiling condition - 2-bed-1-bath - unit 509 (Non-Critical Repair)



UFAS - kitchen cabinets - unit 213



1-bed-1-bath - UFAS - unit 213 - kitchen



1-bed-1-bath - UFAS - unit 213 - living room



UFAS - bathroom fixtures - unit 213

Appliances

Item	Description		Condition
Refrigerators	Units vary in age and condition	RR	Good/Fair
Ranges	Units vary in age and condition	IM/RR	Good/Fair
Range hoods	Units vary in age and condition	RR	Good/Fair
Dishwashers	Not applicable	NA	Not applicable
Microwaves	Not applicable	NA	Not applicable
Garbage Disposals	Not applicable	NA	Not applicable
Dryers	Not applicable	NA	Not applicable
Washers	Not applicable	NA	Not applicable
Washer/Dryer	Not applicable	NA	Not applicable
Connection			



1-bed-1-bath - unit 504 - appliances



1-bed-1-bath - unit 612 - range





1-bed-1-bath - unit 612 - range hood



UFAS - cooktop - unit 211



UFAS - wall oven - unit 313



Range condition - 1-bed-1-bath - UFAS - unit 213 (Critical Repair)

Cabinets & Fixtures

Item	Description	Action	Condition
Kitchen Sink &	Plastic laminate countertops with stainless steel, single	IM/RR	Good/Fair
Countertop	basin sink		
Bathroom Sink and	Vanity unit with cultured marble counter with integral sink	IM/RR	Good/Fair
Countertop	Plastic laminate countertop with surface mounted		
	porcelainl sink		
Kitchen Cabinetry	Wood frame with solid wood doors	IM/RR	Good/Fair
Bathroom Cabinetry	Wood frame with solid wood doors	IM/RR	Good/Fair
Bathtub/Shower	Enamel over steel bathtub with ceramic tile tub surround	RR	Good/Fair
and Enclosure	Fiberglass bathtub with fiberglass tub surround		
Toilet	Water saver toilet	RR	Good/Fair
	Tank top toilet with large capacity tank		
Accessories	Medicine cabinet	RR	Good/Fair
	Towel bars		





1-bed-1-bath - unit 504 - kitchen cabinets



1-bed-1-bath - unit 514 - bathroom vanity



1-bed-1-bath - unit 612 - tub shower (newer)



2-bed-1-bath - unit 509 - tub shower (older)



UFAS - kitchen cabinets - unit 213



UFAS - bathroom sink - unit 213



UFAS - bathroom fixtures - unit 213



UFAS - unit 213 - roll in shower



Kitchen cabinet condition - 1-bed-1-bath - UFAS - unit 311 (Non-Critical Repair)



Vanity cabinet condition - 1-bed-1-bath - unit 606 (Non-Critical Repair)



Kitchen cabinet condition - 2-bed-1-bath - unit 509 (Non-Critical Repair)

4.0 ADDITIONAL CONSIDERATIONS

4.1 MOISTURE AND MICROBIAL GROWTH

Microbial growth (e.g., mold or fungus) may occur when excess moisture is present. Porous building materials such as gypsum board, insulation in walls and ceilings, and carpeting retain moisture and become microbial growth sites if moisture sources are not controlled or mitigated. Potential sources of moisture include rainwater intrusion, groundwater intrusion, condensation on cold surfaces, and water leaks from building systems (e.g., plumbing leaks, HVAC system leaks, overflowing drains, etc.). Inadequate ventilation of clothes dryers and shower stalls may also result in excess moisture conditions. Microbial growth may be clearly visible (e.g., ceramic tile mortar in shower stalls) or may be concealed with no visible evidence of its existence (e.g., inside wall cavities). However, without proper tests, the existence of mold cannot be verified. Testing for mold is outside the scope of a base-line PNA.

AEI conducted a limited visual survey for the presence of microbial growth at the Property. Sampling or testing was not included in the scope of work for this survey. The assessment consisted of gaining entry to interior spaces, and visually evaluating the accessible areas.

Beatrice Ortega reported that she was not aware of suspected mold or microbial growth at the Property and that tenant occupants have not had complaints concerning suspected mold or microbial growth. Beatrice Ortega indicated that no formal indoor air quality management plan currently exists at the Property.

AEI identified no documents regarding indoor air quality or microbial concerns.

Scattered areas of mold were observed at bathroom ceilings and caulking at bathtub shower areas. Improved air circulation and frequent cleaning are recommended.

Beatrice Ortega was not aware of any roof leaks, water leaks or infiltration and associated damage from pipes, fixtures, or HVAC systems at the Property. No flood drain or ground water problems were reported.

ASSESSMENT / RECOMMENDATION

No repair or reserve funding is recommended at this time.

4.2 PEST MANAGEMENT

As part of the site and property assessment, AEI conducted limited, visual, non-intrusive observations to ascertain if there was evidence of wood destroying organism (WDO) activity on the physical structures at the Property during our site visit. Our WDO assessment process included visual observation of select interior and exterior building systems for noticeable signs of WDO activity, such as damaged or deteriorated wood, noticeable remnants of deceased WDO's (termites, beetles, ants, bees, etc.), and applying hand pressure (with a hard object tool) to reachable areas where these types of organisms generally attack to determine if there is any hidden damage to such surfaces (surfaces generally limited to trim work along baseboards and around windows).



Our WDO assessment process also included a limited visual and physical assessment of easily accessible and observable site conditions. The visual assessment included looking for noticeable signs of WDO activity on the Property, such as mud tubes on walls, round or oval holes, mounded soil around building perimeters, trace insect residue, and damaged wood. Our observations of exterior materials also include the application of hand pressure to reachable areas where these types of organisms generally attack, to determine if there is any hidden damage to such surfaces. This information is provided incidental to our standard PNA assessment. WDO observations, conducted by AEI, are not intended, and may not be interpreted as a professional pest inspection, and AEI makes no representation or warranty as to these activities or observations.

Our WDO assessment did not identify any unusual problems or concerns related to WDO activity on the property.

ASSESSMENT / RECOMMENDATION

No unusual problems or concerns with termites or wood destroying organisms were reported or observed.

No repair or reserve funding is recommended at this time.

4.3 SEISMIC ZONE

AEI reviewed the property location in order to determine whether or not the site is located in an area that may constitute a seismic hazard as determined by the ASCE/SEI Standard ASCE 41-13 "Seismic Evaluation and Retrofit of Existing Buildings. The determination employs output from design mapping with data provided from the US Geological Survey.

Per HUD MAP Guide (revised March 19, 2021), any detached or semi-detached structure where the calculated Design Earthquake Spectral Response Acceleration Parameter ($S_{\chi S}$) is less than .400g and any building where both Design Earthquake Spectral Response Acceleration Parameters ($S_{\chi S}$ and $S_{\chi 1}$) are less than .330g and .133g respectively, a detailed seismic hazard and building performance analysis is not required.

The values for S_{XS} and S_{X1} have been provided as output from a Design Maps Summary Report as derived from current USGS data.

A copy of the USGS data is included in the USGS Design Maps Appendix.

The value for S_{XS} was calculated at LESS than 0.330g.

The value for S_{χ_1} was calculated at LESS than 0.133g.

ASSESSMENT / RECOMMENDATION

There are no further recommendations.



4.4 WIND ZONE

AEI reviewed the property location in order to determine the wind zone in which the property is located. The Design Wind Speed measuring criteria are consistent with ASCE 7-05. Our judgement is that the property is located in Wind Zone II. This map also indicates that the Property is also located in a Hurricane Susceptible Region.

Wind Zones are defined as follows:

Zone I (130 MPH)

Zone II (160 MPH)

Zone III (200 MPH)

Zone IV (250 MPH)

Special Wind Zone

Hurricane Susceptible Zone

4.5 FLOOD PLAIN

AEI reviewed FEMA flood zone maps to identify the flood zone in which the property is located. According to Panel No. 25025C0087G, dated 9/29/2009, this property is located within Flood Zone X (Non-shaded).

Flood Zones are described as follows:

Flood Zone A, defined as an area of 100-year flood; base flood elevations and flood hazard factors not determined.

Flood Zone AE, defined as an area of 100-year flood; base flood elevation determined.

Flood Zone B, defined as an area between limits of the 100-year flood and 500-year flood; an area subject to 100-year flooding with average depths less than one foot or where the contributing drainage area is less than one square mile; or an area protected by levees from the base flood.

Flood Zone C, defined as an area of minimal flooding.

Flood Zone D, defined as an area of undetermined, but possible flood hazards.

Flood Zone V, defined as an area of 100-year flood with velocity (wave action); base flood elevations and flood hazard factors not determined.

Flood Zone X (shaded area), defined as an area of 500-year flood; an area of 100- year flood with average depths of less than one foot or with drainage areas less than one square mile; or an area protected by levees from 100-year flood.



Flood Zone X (non-shaded area), defined as an area outside the 500-year flood plain.

This information is provided for reference purposes only. Further Study may be undertaken at the discretion of our client.

4.6 Known Problematic Building Materials

The following list of Known Problematic Building Materials has been developed by Fannie Mae and is typically referenced in CNA reports as a general summary of systems or organisms that have been part of a manufacturer recalled or have been specifically identified as problematic. If these items are identified through reports or observation, the topic will be further discussed in the report sections listed in the following table:

Red Flag Material or System	Identified	Action Recommended
Fire Retardant Treated Plywood (FRTP)	No	Not applicable
Compressed Wood or Composite Board Siding	No	Not applicable
Exterior Insulation and Finishing (EIFS)	No	Not applicable
Problem Drywall (aka "Chinese Drywall")	No	Not applicable
Unit electrical capacity less than 60 amps	No	Not applicable
Electrical Overload Protection - Fused Subpanels	No	Not applicable
Federal Pacific Electric Stab-Lok panels	No	Not applicable
Polybutylene Water Distribution Lines	No	Not applicable
Galvanized Steel Water Distribution Lines	No	Not applicable
Recalled fire sprinkler heads (Central, Omega, Gem, Star)	No	Not applicable
Recalled Cadet Brand Electric in-Wall Heaters	No	Not applicable
Recalled General Electric / Hotpoint dishwashers	No	Not applicable
Microbial Growth	No	Not applicable
Wood Destroying Organisms	No	Not applicable

5.0 DOCUMENT REVIEW & INTERVIEWS

5.1 DOCUMENTS REVIEWED

Document	Source / Author	Date
Pre-Survey Questionnaire	Management	Undated
Construction Drawings	Not received	NA
ALTA Survey	Not received	NA
Historical Capital Schedule	Not received	NA
Rent Roll	Management	Undated
Development Profile	Management	Undated
General Mechanical Equipment	Management	Undated
Information		
Fire Sprinkler Test and Inspection Report	Carlysle Engineering, Inc.	9/9/2021
Fire Alarm Inspection Report	Aetna Fire Alarm Service Co., Inc.	3/9/2022
Boiler Certificates	Commonwealth of Massachusetts Department	5/9/2022
	of Fire Services	
REAC Report	HUD	5/13/2022
Floor Plans	Boston Housing Authority	Undated
Site Diagrams	Boston Housing Authority	Undated
Elevator Certificates	Commonwealth of Massachusetts	6/4/2021
Emergency Generator Certificate	Boston Housing Authority	4/11/2021

5.2 Interviews

Contact Name	Contact Title	Contact Phone	Information Source Provided
Beatrice Ortega	Property Manager	617.988.5114	Provided interview and conducted the site visit

5.3 BUILDING CODE COMPLIANCE

AEI requested a record of open violations on file for the Property from the City of Boston Building Department.

As of the date of this report, a written response has not been provided. AEI will continue to follow-up with the respective parties and will forward information received separately as soon as it has been received.

5.4 FIRE CODE COMPLIANCE

AEI requested a record of open violations on file for the Property from the City of Boston Fire Department.

As of the date of this report, a written response has not been provided. AEI will continue to follow-up with the respective parties and will forward information received separately as soon as it has been received.



5.5 ZONING COMPLIANCE

The property is zoned MFR: Multifamily Residential and based on online research the property is a legal conforming use.

5.6 HUD REAL ESTATE ASSESSMENT CENTER (REAC) INSPECTION

AEI was provided with a copy of the most recent REAC inspection, dated 5/13/2022 following the site visit.

The results of the most recent REAC inspection are as follows:

Non-Life Threatening Projected Counts: 28

Life Threatening Projected Counts: **0** Smoke Detector Projected Counts: **0**

Final Score: 95b

Because the property received a REAC score of 60 or above, HUD requires that all Non-EH&S deficiencies be corrected as part of the property's ongoing maintenance program. The site contacts indicated that the correction of Non-EH&S deficiencies has been completed as of the date of this Report.



6.0 ACCESSIBILITY & INTRUSIVE EXAMINATIONS

6.1 ACCESSIBILITY

Determination of ADA, UFAS, FHA Applicability

Determination of ADA, UFAS, FHA App	· · · · · · · · · · · · · · · · · · ·	Dofinition
Application	Yes/No	Definition
Age: Was this property constructed after July 1992? (ADAAG Question)	No	Under Title III of the ADA, all "new construction" (construction, modification, or alterations) after the effective date of the ADA (approx. July 1992) must be fully compliant with the ADAAG.
Use: Does the property feature areas of public accommodation? (ADAAG Question)	Yes, leasing office	A public accommodation is a private entity that owns, operates, leases, or leases to a place of public accommodation. Places of public accommodation include restaurants, hotels, theaters, doctor's offices, pharmacies, retail stores, museums, libraries, parks, private schools, and day care centers, and entities that offer certain examinations and courses related to educational or occupational certification.
Use : Is the property classified as a historic structure? (ADAAG Question)	No	Properties listed or are eligible for listing in the National Register of Historic Places or properties designated as historic under state or local law should comply to the "maximum extent feasible" unless the changes would destroy the historic significance of a feature of the building.
Use: Is the property classified as a private club or religious structure? (ADAAG Question)	No	Properties classified as such are exempt from complying with the ADAAG.
Use: Does the property plan a significant renovation that is at least 20% of the value of the building? (If so, the renovation budget should include upgrades to correct all ADA issues). (ADAAG Question)	No	Alterations include, but are not limited to, remodeling, renovation, rehabilitation, reconstruction, historic restoration, changes or rearrangement in structural parts or elements, and changes or rearrangement in the plan configuration of walls and full-height partitions. Normal maintenance, reroofing, painting or wallpapering, asbestos removal, or changes to mechanical and electrical systems are not alterations unless they affect the usability of the building or facility.
Use: Does the property feature federal financial assistance? (UFAS Question)	Yes	Section 504 of the Rehabilitation Act of 1973 states: No otherwise qualified individual with a disability in the United Statesshall, solely by reason of her or his disability, be excluded from participation in, be denied the benefits of, or be subjected to discrimination under any program, service or activity receiving federal financial assistance or under any program or activity conducted by any Executive agency or by the United States Postal Service. (29 U.S.C. 794). This



Application	Yes/No	Definition
		means that Section 504 prohibits discrimination on the basis of disability in any program or activity that receives financial assistance from any federal agency, including the U.S. Department of Housing and Urban Development (HUD) as well as in programs conducted by federal agencies including HUD.
Age: Was this property constructed prior to July 11, 1988? (UFAS Question)	Yes	While UFAS is still applicable for all project based properties; HUD has allowed for load bearing wall, financial, and administrative burden exceptions to retroactively achieving UFAS compliance.
Age: Was this property constructed after March 13, 1991? (FHA Question)	No	Multi-family properties constructed after March 13, 1991 should be in compliance with the Fair Housing Act Accessibility Guidelines. There are select exceptions.
Age: Was this property provided original building permits after June 15, 1990? (FHA Question)	No	Buildings where the last building permit was issued on or before June 15, 1990 are not covered by the design and construction requirements. Even if the last building permit was issued after June 15, 1990, if the property was occupied before March 13, 1991, it is not covered. HUD adopted these dates to allow time for the requirements to be considered during the design and construction phase of new properties.

Abbreviated Screening Checklist for ADAAG Compliance

	Building History	Yes	No	N/A	Comments		
1.	Has an ADA survey previously been completed on the property?		~		No previous ADA Survey for the property was provided or reported.		
2.	Have any ADA improvements been made to the property?		~				
3.	Does a Transition Plan / Barrier Removal Plan exist for the property?		~				
4.	Has building ownership or management received any ADA-related complaints that have not been resolved?		>				
5.	Is any litigation pending related to ADA issues?		~				
Pai	Parking Parkin						
1.	Are there sufficient accessible parking spaces with respect to the total number of reported spaces?	•			21 total spaces 2 designated accessible spaces		
2.	Are there sufficient van-accessible parking spaces available (96" wide aisle for van)?		*		No van accessible spaces are provided		
3.	Are accessible spaces marked with the International Symbol of Accessibility? Are there signs reading "Van Accessible" at van spaces?	•	~		Van accessible signage is not provided		



	Building History	Yes	No	N/A	Comments
4.	Is there at least one accessible route	. 03		, ^	Johnnend
l	provided within the boundary of the site				
	from public transportation stops,				
	accessible parking spaces, passenger	~			
	loading zones, if provided, and public				
	streets and sidewalks?				
5.	Do curbs on the accessible route have				
	depressed, ramped curb cuts at drives,	~			
	paths, and drop-offs?				
6.	If required does signage exist directing				
	you to accessible parking and an			~	
	accessible building entrance?				
	mps				
1.	Do all ramps along accessible path of				
	travel appear to meet slope				
	requirements? (1:12 or less) Please note	~			
	shorter ramps can be more steep than				
_	1:12 if rise is less than 6-inches.				
2.	Are ramps that appear longer than 6 ft	V			
2	complete with railings on both sides?				
3.	Does the width between railings appear to be at least 36 inches?	~			
4.	Are the cross slopes less steep than				
٦.	1:48?	~			
5.	Do the ramp runs rise no more than				
٦.	30-inches?	~			
6.	Are there level landings at the bottom				
	and top of the ramp runs?	~			
Ent	rances/Exits		•		
1.	Do all required accessible entrance				
	doorways appear at least 32 inches wide	~			
	and not a revolving door?				
2.	If the main entrance is inaccessible, are			.	
	there alternate accessible entrances?				
3.	Is the door hardware easy to operate				
	(lever/push type hardware, no twisting				
	required and not higher than	~			
	approximately 48 inches above the				
D-:	floor)?				
	hs of Travel	I	I		
1.	Are all paths of travel free of obstruction				
	and wide enough for a wheelchair	~			
-	(appear at least 36 inches wide)?	-	-		
2.	Are wheelchair-accessible facilities (toilet rooms, exits, etc.) identified with				
1	signage?	~			
3.	Is there a path of travel that does not	 	-		
ار.	require the use of stairs?	~			
	require the use of stalls!	L	<u> </u>		



	Building History	Yes	No	N/A	Comments
Ele	vators	1.00		11,71	30
1.	Do the call buttons have visual and				
	audible signals to indicate when a call is	٠,			
	registered and answered when car	🕶			
_	arrives?				
2.	Are there visual and audible signals	•			
2	inside cars indicating floor change? Are there standard raised and Braille				
3.	marking on both jambs of each hoist				
	way entrance as well as all cab/call	~			
	buttons?				
4.	Do elevator doors have a reopening				
	device that will stop and reopen a car	.,			
	door if an object or a person obstructs	🕶			
	the door?				
5.	Are elevator controls low enough to be				
	reached from a wheelchair (appears to	~			
6.	be between 15 and 48 inches)? If a two-way emergency communication				
0.	system is provided within the elevator				
	cab, is it usable without voice	~			
	communication?				
Toi	let Rooms				
1.	Are common area public restrooms				
	located on an accessible route?	_			
	Are pull handles push/pull or lever type?	~			
3.	Are toilet room access doors wheelchair-				
	accessible (appear to be at least 32	~			
_	inches wide)?				
4.	Are public restrooms large enough to accommodate a wheelchair turnaround	_			· ·
	(appear to have 60"• turning diameter)?	•			
5.	Are toilet stall doors wheelchair				
	accessible (appear to be at least 32"•	~			
	wide)?				
	Are grab bars provided in toilet stalls?	~			
7.	Are sinks provided with clearance for a	•			
_	wheelchair to roll under?	ľ			
8.	Are sink handles operable with one hand	~			
	without grasping, pinching or twisting?				
9.	Are exposed pipes under sink sufficiently insulated against contact?	~			
Pod					
1.	Are public access pools provided? If the				
	answer is no, please disregard this			~	
	section.				
2.	How many accessible access points are				
	provided to each pool/spa? Provide			✓	
	number in comment field.				



Abbreviated Screening Checklist for UFAS Compliance

<u>Abb</u>	reviated Screening Checklist for UFAS Com				
	Building History	Yes	No	N/A	Comments
Co	mmon Area Paths of Travel				
1.	Are all paths of travel free of obstruction and wide enough for a wheelchair?	~			
2.	Do the common laundry rooms have a front controlled washing machine?	~			
3.	Is there a path of travel that does not require the use of stairs to get to all common areas?	~			
Pla	y Area				
	Are the common area playgrounds accessible by wheelchair?			~	
	Designated Ha	ndic	appe	d Dw	elling Units
1.	Do the unit entrance doors as well as the bathroom and bedroom doors feature 32" clear openings and low entrance thresholds for wheelchair access?	•			The following units were identified as accessible (UFAS): 209, 211, 213, 309, 311, 313, 409, 411, 413, 413, 509, and 513 These units also feature audio/visual
					alarms.
2.	Do all accessible doors have adequate space provided at latch side of door (see UFAS Figure 25)?	~			aiams.
3.	Are exterior balconies/decks <1/2" below interior floor level?			•	
4.	Are all switches, controls and outlets located at between 15" and 54" above floor	~			
5.	Accessible Kitchens: Is a 30x48 clear space provided at range/cooktop as well as front controls?	~			
6.	Accessible Kitchens: Is 40" clearance provided between counters, cabinets, walls, or appliances and opposing item.Is a 60" turning radius available in U-shaped kitchens if sink or range/ cooktop is located at base of U? Are the sinks roll-under for a 30"x48" forward approach?	•			
7.	Accessible Kitchens: Are the countertops and sinks lowered from 36" to approximately 34"?		~		Kitchen countertops were observed to be 36 inch height at sinks and cooktops
8.	Accessible Bathrooms: Do the bathrooms feature adequate clear floor space to each of the fixtures?	~			
9.	Accessible Bathrooms: Do the bathrooms feature accessible accessories (levered hardware, shower hoses, shower chairs or benches, lowered mirrors etc)?	~			



Abbreviated Screening Checklist for FHA Compliance

<u>Abb</u>	reviated Screening Checklist for FHA Comp	liance	•		
	Building History			N/A	
	Fair Housing	Act A	Acces	sibilit	ty Review
1.	Requirement 1. Are there accessible building entrances on an accessible route? All covered multifamily dwellings must have at least one accessible building entrance on an accessible route unless it is impractical to do so because of the terrain or unusual characteristics of the site.			*	
2.	Requirement 2. Are the public and common use areas accessible? Covered housing must have accessible and usable public and common-use areas. Public and commonuse areas cover all parts of the housing outside individual units. They include for example building-wide fire alarms, parking lots, storage areas, indoor and outdoor recreational areas, lobbies, mailrooms and mailboxes, and laundry areas.			~	
3.	Requirement 3. Are the doors "Usable" (usable by a person in a wheelchair)? All doors that allow passage into and within all premises must be wide enough to allow passage by persons using wheelchairs (32-inch nominal clearance). Requirement 4. Is there an			•	
	accessible route into and through the dwelling unit? There must be an accessible route into and through each covered unit.			•	
5.	Requirement 5. Are the light switches, electrical outlets, thermostats and other environmental controls in accessible locations? Light switches, electrical outlets, thermostats and other environmental controls must be in accessible locations.			~	
6.	Requirement 6. Are there reinforced walls in bathrooms for later installation of grab bars? Reinforcements in bathroom walls must be installed, so that grab bars can be added when needed. The law does not require installation of grab bars in bathrooms.			*	



	Building History	Yes	No	N/A	Comments
7.	Requirement 7. Are the kitchens and bathrooms "Usable"?. Kitchens and bathrooms must be usable - that is, designed and constructed so an individual in a wheelchair can maneuver in the space provided.			•	

RECOMMENDATIONS

ADAAG Concerns:

• The property lacks a designated van accessible parking space and van sign (Critical Repair).

UFAS/State Code Concerns:

- Several of the designated handicapped dwelling unit doors lack lever hardware. Installation of lever hardware is required. (Critical Repair)
- The designated handicapped dwelling unit kitchen countertops were observed to be 36 inch height at sinks and cooktops. Countertops must be lowered to 34 inches to comply with UFAS requirements. (Critical Repair)
- The designated handicapped dwelling unit cabinet storage mounted at max 48" AFF for at least one shelf. (Critical Repair)

FHA Design Concerns:

The property was built before March 13, 1991 and therefore FHA Design does not apply.



Accessible parking lacks van space and signage (Critical Repair)



Accessible route





Main entry



Main entry



Leasing office



Leasing office



Leasing office



Kitchen sink lacks pipe protection - UFAS - unit 211 (Critical Repair)



Doors lack lever hardware - UFAS - unit 213 (Critical Repair)



Bathroom sink lacks pipe protection - UFAS - unit 213 (Critical Repair)



UFAS - unit 213 - roll in shower



Kitchen stovetop counter exceeds 34 inches -UFAS - unit 313 (Critical Repair)



Kitchen sink counter exceeds 34 inches -UFAS - unit 313 (Critical Repair)



Kitchen cabinet lacks 48 inch shelf - UFAS - unit 413 (Critical Repair)

6.2 Intrusive Examinations

6.2.1 SEWER INSPECTION

No sewer inspections were performed as part of this investigation.

6.2.2 ELECTRICAL INSPECTION

No electrical inspections were performed as part of this investigation.

6.3 OWNER PROPOSED IMPROVEMENTS

There are no additional owner proposed improvements.



7.0 OPINIONS OF PROBABLE COST

7.1 FINANCIAL RECAP

Replacement Reserve Summary Table

Replacement Reserve Schedule Term/Inflation Status	Replacement Reserve Schedule Summary Costs	Replacement Reserve Schedule Summary Costs/Per Unit Per Annum						
1-10 Year Un-Inflated Costs	\$1,533,010	\$1,488						
1-10 Year Inflated Costs	\$1,709,459	\$1,660						
11-20 Year Un-Inflated Costs	\$1,957,813	\$1,901						
11-20 Year Inflated Costs	\$2,536,494	\$2,463						
1-20 Year Un-Inflated Costs	\$3,490,823	\$1,695						
1-20 Year Inflated Costs	\$4,245,953	\$2,061						

7.2 CRITICAL REPAIRS



	CRITICAL REPAIRS														
Need Category	Component	Repair or Replacement Classification of Work Quantity Unit of Measure					Jnit Cost	Tota	al	Comments					
	CRITICAL REPAIRS (ACCESSIBILITY)														
Striping and Marking	Install Compliant Handicapped Parking (Critical Repair)	Designated handicapped parking	Repair						The property lacks a designated van accessible parking space and van sign. Van spaces require wider spaces or wider access aisles than standard ADA spaces.						
Cabinets & vanities	Accessibility Kitchen Cabinet Modifications (Critical Repair)	Designated handicapped dwelling unit kitchens	Level 1 Alteration	12	Each	\$	5,600.00	\$ 67,	,200.00	The cabinets and countertops in the designated handicapped dwelling unit kitchens were generally in poor condition and older. In addition, the countertops were observed to be 36 inch height at sinks and cooktops. Countertops must be lowered to 34 inches to comply with UFAS requirements. The designated handicapped dwelling unit cabinet storage mounted at max 48" AFF for at least one shelf.					
Passage & lock sets	Install Levered Door Hardware (Critical Repair)	Designated handicapped dwelling unit doors	Repair	12	Each	\$	150.00	\$ 1,5	,800.00	Several of the designated handicapped dwelling unit entry doors lack lever hardware. Installation of lever hardware is required.					
					CRITICAL REPAI	RS (LIFE SA	AFETY)								
Range, cook top, wall oven	Repair Range/Oven (Dwelling Unit) (Critical Repair)	Dwelling unit ranges in213, 413 and 509	Level 1 Alteration	3	Each	\$	869.00	\$ 2,0		AEI observed a damaged range burner located in units 213. The residents reported a range not working properly in unit 413 and 509. Repair is required.					
Unit/building wiring	Install GFCI Outlets (Critical Repair)	Dwelling unit 514 kitchen	Repair	1	Each	\$	25.00	\$	25.00	The kitchen located at unit 514 lacks a GFCI receptacles. Installation of a GFCI receptacle is required.					
Smoke and fire detection system, central panel	Fire Alarm System Deficiencies (Critical Repair)	General building	Repair	1	Each	\$	2,000.00	\$ 2,0	,000.00	According the fire alarm inspection report, dated 3/9/2022, smoke detector deficiencies exist, including lack of access to devices in units 89, 105, 432, 433, 464, and 465. A heat detector in unit 37 was painted. Corrective action is required.					
Building fire suppression sprinklers, standpipes	Fire Sprinkler System Deficiencies (Critical Repair)	General building	Repair	1	Each	\$	10,000.00	\$ 10,	0.000.00	According the fire sprinkler inspection report, dated 9/9/2021, several system deficiencies exist. Repair is required.					

Accessibility Subtotal: \$ 69,175.00
Life Safety Subtotal: \$ 14,632.00
Total: \$ 83,807.00

7.3 Non-Critical Repairs



	NON-CRITICAL REPAIRS									
Need Category	Component	Repair or Replacement Location	Classification of Work	Quantity	Unit of Measure		Unit Cost		Total	Comments
Paints and stains, exterior	Exterior Pressure Washing (Non-Critical Repair)	Building exterior	Repair	60000	SF	\$	0.15	\$	9,000.00	Staining was observed on the building exterior, primarily due to condensate and deterioration at thru wall and window air conditioners. Pressure washing is recommended.
Brick/block veneer	Brick Veneer - Repair (Non-Critical Repair)	Window bay located on Talbot Avenue	Repair	1	Each	\$	2,200.00	\$	2,200.00	Minor vertical joint cracking was observed at a window bay located on Talbot Avenue. Repair is required.
Aluminum	Replace Window Glazing (Non-Critical Repair)	10% of apartment building windows	Repair	20	Each	\$	300.00	\$	6,000.00	Condensation was observed at several windows scattered throughout the building. The condensation occurs due to failure of the insulating glazing perimeter seal. According to the site contact, approximately 10% of the windows are currently affected. Replacement of insulating glass at affected units is recommended.
Aluminum	Repair Window Counterbalances (Non- Critical Repair)	10% of apartment building windows	Repair	20	Each	\$	200.00	\$	4,000.00	Residents reported difficulty with window opening operation at units 205, 422, 514 and generally throughout the building. This appears to be due to failure of sash counterbalances. An allowance for repair is recommended.
Aluminum	Repair Thru-Wall Panels (Non-Critical Repair)	Thru-wall air conditioner opening panels	Repair	6	Each	\$	500.00	\$	3,000.00	Gaps and deterioration were observed at thru-wall air conditioner opening panels, scattered throughout the exterior elevations. Panel replacement and gap sealing is recommended.
Radiation-steam/hydronic (baseboard or freestanding radiator)	Repair Hydronic Baseboard Heater Covers (Non-Critical Repair)	Baseboard heaters covers scattered throughout the property	Repair	80	Each	\$	100.00	\$	8,000.00	AEI observed damaged and loose baseboard heaters covers scattered throughout the property. An allowance for replacement is recommended.
Window or thru-wall air conditioners	Repair Window A/C Unit Sealant (Non- Critical Repair)	Thru-wall air conditioner located on Talbot Avenue	Repair	1	Each	\$	200.00	\$	200.00	AEI observed gaps at a thru-wall air conditioner located on Talbot Avenue. Repair is required.
Tenant space alarm systems	Emergency Call System (Non-Critical Repair)	Apartment building dwelling units	Level 1 Alteration	55190	SF	\$	0.65	\$	35,873.50	The emergency call system appears to be original, and is beyond its estimated useful life. Replacement is recommended.
Resilient tile or sheet floor (vinyl, linoleum)	Vinyl Flooring - Kitchens, Living Rooms, Bedrooms, Baths (Dwelling Units) (Non- Critical Repair)	Dwelling unit 205	Repair	1	Each	\$	1,800.00	\$	1,800.00	AEI observed deteriorated vinyl flooring located in unit 205. Replacement is required.
Carpet	Carpet (Dwelling Units) (Non-Critical Repair)	Dwelling unit 606	Repair	1	Each	\$	600.00	\$	600.00	AEI observed deteriorated carpet located in unit 606. Replacement is required.
Cabinets & vanities	Replace Cabinets/Tops (Dwelling Units) (Older)(Non-Critical Repair)	Dwelling unit kitchens 311 and 509	Level 1 Alteration	2	Each	\$	5,061.73	\$	10,123.46	AEI observed kitchen cabinet deterioration located in units 311 and 509. Replacement is required.
Cabinets & vanities	Replace Bathroom Vanities (Dwelling Units) (Non-Critical Repair)	Dwelling unit 606 bathroom	Level 1 Alteration	1	Each	\$	500.00	\$	500.00	AEI observed vanity deterioration located in unit 606 bathroom. Replacement is required.
Interior, hollow core doors	Replace Doors (Non-Critical Repair)	Dwelling units 211, 311, 413 and 514	Repair	4	Each	\$	300.00	\$	1,200.00	AEI observed damaged and misaligned doors located in units 211, 311, 413 and 514. Repair is required.
Bath/kitchen vent/exhaust fans	Repair Bathroom Exhaust Fan (Non- Critical Repair)	Dwelling units 205 and 514	Repair	2	Each	\$	150.00	\$	300.00	Non-functional and noisy bathroom fans were reported at units 205 and 514. Repairs are recommended.
Drywall	Repair Damaged Ceiling (Non-Critical Repair)	Dwelling units 311, 504, 509 and 606	Repair	4	Each	\$	500.00	\$	2,000.00	AEI observed damaged drywall ceilings and paint located in units 311, 504, 509 and 606. Repair is required.
Drywall	Repair Damaged Drywall (Non-Critical Repair)	Dwelling units 205, 505 and 513	Repair	3	Each	\$	500.00	\$	1,500.00	AEI observed damaged drywall walls located in units 205, 505 and 513. Repair is required.

Total: \$ 86,296.96

7.4 REPLACEMENT RESERVES



Need Category	Component	Quantity	Unit of Measure	Unit Cost	First Action Cost Estimated Useful Life	Current Age	RUL	Year 00	Year 01	Year 02	Year 03	Year 04	Year 05	Year 06 Y	Year 07	Year 08 Year 09	Year 10	Year 11 Year 12	Year 13	Year 14 Year 15	Year 16	Year 17	Year 18	Year 19	Year 20
Asphalt Pavement	Overlay Asphalt Parking Lot	4600	SF	\$ 3	\$ 13,754 25	19	6	\$ -	\$ -	\$ -	\$ -	\$ -	\$ -	\$ 13,754 \$	-	\$ - \$ -	\$ -	\$ - \$ -	\$ -	\$ - \$ -	\$ -	\$ -	\$ -	\$ -	\$ -
Asphalt Seal Coat	Seal Coat Asphalt Parking Lot	4600	SF	\$ 1	\$ 2,300 5	4	1	\$ -	\$ 2,300	\$ -	\$ -	\$ -	\$ -	\$ 2,300 \$	-	\$ - \$ -	\$ -	\$ 2,300 \$ -	\$ -	\$ - \$ -	\$ 2,300	\$ -	\$ -	\$ -	\$ -
Concrete	Replace Concrete Sidewalks	1000	SF		\$ 5,550 50	40	10	\$ -	\$ -	\$ -	\$ -	\$ -	\$ -	\$ - \$	-	\$ - \$ -	\$ 5,550	\$ - \$ -	\$ -	\$ - \$ -	\$ -	\$ -	\$ -	\$ -	\$ -
Permeable Paving (brick, concrete pavers)	Replace Brick Pavers	1000 1700	Each Fach		\$ 8,000 30 \$ 13,600 30	22 8	8	\$ -	\$ -	\$ -	\$ -	\$ -	\$ -	\$ - \$	-	\$ 8,000 \$ -	\$ -	\$ - \$ -	\$ -	\$ - \$ -	\$ -	\$ -	\$ -	\$ -	\$ -
Permeable Paving (brick, concrete pavers) Fencing, chain-link	Replace Raised Terrace Concrete Pavers Chain-Link Fencing	1700 80	Lach LF		\$ 13,600 30 \$ 2,528 40	4	36	\$ -		\$ -	· Ş -	\$ -	\$ -	\$ - \$	-	\$ - \$ -	\$ -	\$ - \$ -	\$ -	\$ - \$ -	\$ -	\$ -	\$ -	\$ -	\$ -
Fencing, wrought Iron	Wrought Iron Fencing	250	LF		\$ 13.750 60	22	38	ς .		\$ -	. \$ -	\$ -	\$ -	\$ - \$	-	\$ - \$ -	\$ -	\$ - \$ -	\$ -	\$ - \$ -	\$ -	\$ -	\$ -	\$ -	\$ -
Signage, Entrance/Monument	Property Signage	1	Each			4	21	\$ -	· \$ -	\$ -	· \$ -	\$ -	\$ -	\$ - \$	-	\$ - \$ -	\$ -	\$ - \$ -	\$ -	\$ - \$ -	\$ -	\$ -	\$ -	\$ -	\$ -
Retaining Walls, reinforced concrete masonry unit (CMU)	Concrete Retaining Wall	500	SF	\$ 37	\$ 18,335 40	22	18	\$ -	\$ -	\$ -	· \$ -	\$ -	\$ -	\$ - \$	-	\$ - \$ -	\$ -	\$ - \$ -	\$ -	\$ - \$ -	\$ -	\$ -	\$ 18,335	\$ -	\$ -
Emergency Generator	Emergency Generator	1		\$ 100,000	7	22	3	\$ -	\$ -	\$ -	\$ 100,000	\$ -	\$ -	\$ - \$	-	\$ - \$ -	\$ -	\$ - \$ -	\$ -	7	Y	\$ -	\$ -	\$ -	\$ -
Compactors (exterior, commercial grade)	Trash Compactors	1 1 1 1 1 1 1 1 1 1 1 1 1 1 1 1 1 1 1 1	Each SF	\$ 23,192 \$ 10	7	16	4 60	\$ -	\$ -	\$ -	· \$ -	\$ 23,192	\$ -	\$ - \$	-	\$ - \$ -	\$ -	\$ - \$ -	\$ -	\$ - \$ -	\$ -	\$ -	\$ -	\$ -	\$ -
Slab, reinforced concrete Exterior Stairs-steel frame/stringer	Concrete Foundation Exterior Metal Staircase	17200	Each	\$ 1,750	7	40 22	18	\$ -	· \$ -	\$ -	· Ş -	\$ -	\$ -	\$ - \$	-	\$ - \$ -	\$ -	\$ - \$ -	\$ -	\$ - \$ -	\$ -	\$ -	\$ 1.750	\$ -	\$ -
Sliding Glass Doors	Sliding Glass Doors, Common Area	1	Each			22	8	\$.	\$ -	\$ -	. \$ -	\$ -	\$ -	\$ - \$		\$ 1,000 \$ -	\$ -	\$ - \$ -	\$ -	\$ - \$ -	\$ -	\$ -	\$ 1,730	\$ -	\$ -
Commercial Entry Systems	Commercial Entry Door Systems	2	Each	\$ 1,982		40	10	\$ -	\$ -	\$ -	\$ -	\$ -	\$ -	\$ - \$	-	\$ - \$ -	\$ 3,964	\$ - \$ -	\$ -	\$ - \$ -	\$ -	\$ -	\$ -	\$ -	\$ -
Common Exterior Door, solid wood /metal clad	Service Doors	3	Each	\$ 600	\$ 1,800 25	17	8	\$ -	\$ -	\$ -	\$ -	\$ -	\$ -	\$ - \$	-	\$ 1,800 \$ -	\$ -	\$ - \$ -	\$ -	\$ - \$ -	\$ -	\$ -	\$ -	\$ -	\$ -
Brick/block veneer	Brick Veneer - Pointing	60000	SF		7	40	20	\$ -	\$ -	\$ -	. \$ -	\$ -	\$ -	\$ - \$	-	\$ - \$ -	\$ -	\$ - \$ -	\$ -	\$ - \$ -	\$ -	\$ -	\$ 54,480	\$ 54,480	\$ 163,440
Aluminum	Aluminum Windows, Single	103				27	13	\$ -	\$ -	\$ -	. \$ -	\$ -	\$ -	\$ - \$	-	\$ - \$ -	\$ -	\$ - \$ 22,900	, , , , , , ,	7 7 7 7 7 7 7 7 7 7 7 7 7 7 7 7 7 7 7 7	_	\$ -	\$ -	\$ -	\$ -
Aluminum	Aluminum Windows, Triple	103	Each	7 -,000		27	13	\$ -	\$ -	\$ -	· \$ -	\$ -	Ş -	\$ - \$	-	\$ - \$ -	\$ -	\$ - \$ 61,800	\$ 61,800	\$ 61,800 \$ -	\$ -	\$ -	\$ -	\$ -	\$ -
Aluminum Low slope-Rubberized/elastomeric white/cool roof	Aluminum Windows, Storefront, Fixed Roofton Terrace TPO Roofing (Mid-Rise)	500 1700	SF SF	\$ 45 \$ 13	7/	32 8	8 12	\$ -	\$ -	\$ -	\$ - . \$	\$ -	\$ -	\$ - \$		\$ 22,500 \$ -	\$ -	\$ - \$ - \$ 22.525	\$ -	\$ - \$ -	\$ -	\$ -	\$ -	\$ -	\$ -
Low slope-Thermoplastic membrane, (TPO, vinyl)	TPO Roofing (High-Rise)	17200	SF	\$ 16	7/	8	12	Ś .	Š -	\$ -	· \$ -	\$ -	\$ -	\$ - \$		\$ - \$ -	\$ -	\$ - \$ 275.200	\$ -	\$ - \$ -	\$ -	\$ -	\$ -	\$ -	\$ -
Cast iron sanitary waste	Sewer Main	1	Each	\$ 54,750		40	35	\$ -	\$ -	\$ -	\$ -	\$ -	\$ -	\$ - \$	-	\$ - \$ -	\$ -	\$ - \$ -	\$ -	\$ - \$ -	\$ -	\$ -	\$ -	\$ -	\$ -
DHW storage tanks	Water Storage Tank	2	Each			3	12	\$ -	\$ -	\$ -	\$ -	\$ -	\$ -	\$ - \$	-	\$ - \$ -	\$ -	\$ 1,368 \$ 1,368	\$ 1,368	\$ - \$ -	\$ -	\$ -	\$ -	\$ -	\$ -
Boilers, Oil/ Gas/ Dual Fuel, Low MBH	Gas-Fired Boiler (Domestic) 399,999 Btu	2	Each	\$ 30,000	\$ 60,000 30	3	27	\$ -	\$ -	\$ -	\$ -	\$ -	\$ -	\$ - \$	-	\$ - \$ -	\$ -	\$ - \$ -	\$ -	\$ - \$ -	\$ -	\$ -	\$ -	\$ -	\$ -
Boilers, Oil/ Gas/ Dual Fuel, Low MBH - Centralized	Gas-Fired Boiler (HVAC) 500,000 Btu	4		\$ 40,000		19	11	\$ -	\$ -	\$ -	\$ -	\$ -	\$ -	\$ - \$	-	\$ - \$ -	\$ 53,333	\$ 53,333 \$ 53,333	\$ -	\$ - \$ -	\$ -	\$ -	\$ -	\$ -	\$ -
Hydronic/Water Circulating Pumps	Hydronic HVAC Circulation Pumps	2	Each	\$ 1,750	\$ 3,500 20	12	8	\$ -	\$ -	\$ -	. \$ -	\$ -	\$ -	\$ - \$	-	\$ 3,500 \$ -	\$ -	\$ - \$ -	\$ -	\$ - \$ -	\$ -	\$ -	\$ -	\$ -	\$ -
Radiation-steam/hydronic (baseboard or freestanding radiator)	Hydronic Baseboard Heaters 1.5-Ton A/C Unit. Community Room	250	Each	\$ 400		40	10	\$ -	\$ -	\$ -	· \$ -	\$ - \$ 4,000	\$ -	\$ - \$	-	\$ 20,000 \$ 20,000	\$ 20,000	\$ 20,000 \$ 20,000	\$ -	\$ - \$ -	\$ -	\$ -	\$ -	\$ -	\$ -
Electric AC condenser, pad or rooftop Electric furnace/air handler	Flectric Air Handler - Residential, Community Room	2	Each	\$ 2,000 \$ 1,400		11 11	9	\$	5 -	\$ -	. 5 -	\$ 4,000	\$ -	\$ - \$	-	\$ - \$ 2.800	\$ -	5 - 5 -	\$ -	\$ - \$ -	\$ -	\$ -	\$ -	\$ 4,000	\$ -
Elevator, machinery	Elevator Machinery Upgrades	2		\$ 115,000		2	28	\$	\$	\$ -		\$ -	\$ -	\$ - \$	-	\$ - \$ 2,800	\$ -	3 - 3 -	\$ -	\$ - \$ -	\$ -	\$ -	\$ -	\$ -	\$ -
Elevator, interior finish	Elevator Cab Finish	2		\$ 9,175		2	18	\$	Š -	Ś -	· \$ -	\$ -	\$ -	\$ - \$	-	\$ - \$ -	\$ -	\$ - \$ -	\$ -	\$ - \$ -	\$ -	\$ 6.117	\$ 6.117	\$ 6.117	\$ -
Building fire suppression sprinklers, standpipes	Refurbish Fire Sprinkler System	77798	SF		\$ 232,616 50	40	10	\$ -	\$ -	\$ -	· \$ -	\$ -	\$ -	\$ - \$	-	\$ - \$ 77,539	\$ 77,539	\$ 77,539 \$ -	\$ -	\$ - \$ -	\$ -	\$ -	\$ -	\$ -	\$ -
Smoke and fire detection system, central panel	Central Fire Panel	1		\$ 13,077		4	11	\$ -	\$ -	\$ -	\$ -	\$ -	\$ -	\$ - \$	-	\$ - \$ -	\$ -	\$ 13,077 \$ -	\$ -	\$ - \$ -	\$ -	\$ -	\$ -	\$ -	\$ -
Tenant space alarm systems	Emergency Call System (Non-Critical Repair)	55190	SF		\$ 35,874 15	40	0		4 \$ -	\$ -	. \$	\$ -	\$ -	\$ - \$	-	\$ - \$ -	\$ -	\$ - \$ -	\$ -	\$ 11,958 \$ 11,958	\$ 11,958	\$ -	\$ -	\$ -	\$ -
Floor tile, ceramic, natural stone - Common	Ceramic Tile - Common Flooring	150	SF	7 -	\$ 1,200 50	40	10	\$ -	\$ -	\$ -	\$ -	\$ -	\$ -	\$ - \$	-	\$ - \$ -	\$ 1,200	\$ - \$ -	\$ -	\$ - \$ -	\$ -	\$ -	\$ -	\$ -	\$ -
Floor tile, ceramic, natural stone - Common	Brick Pavers - Common Flooring	1000	SF	\$ 8	\$ 8,000 50	40	10	\$	\$ -	\$ -	· \$ -	\$ -	\$ -	\$ - \$	-	\$ - \$ -	\$ 8,000	\$ - \$ -	\$ -	\$ - \$ -	\$ -	\$ -	\$ -	\$ -	\$ -
Resilient tile or sheet floor (vinyl, linoleum) - Common	Vinyl Flooring - Common Floor	12420	SF	\$ 7	\$ 85,450 20	4	16	\$ -	\$	\$ -	\$ -	\$ -	\$ -	\$ - \$	-	\$ - \$ -	\$ -	\$ - \$ -	\$ -	\$ - \$ 28,483	\$ 28,483	\$ 28,483	\$ -	\$ -	\$ -
Cabinets & vanities - Common Refrigerator/freezer - Common	Cabinet Upgrades - Common Area Standard Refrigerator - Common Area	1	Each Each			4	21 11	Ş -	\$ -	\$ - \$ -		\$ -	\$ -	\$ - \$	-	\$ - \$ -	\$ -	\$ 650 \$ -	\$ -	\$ - \$ -	\$ -	\$ -	\$ -	\$ -	\$ -
Range, cook top, wall oven - Common	Range/Oven - Common Area	1	Each			4	21	\$.	3 -	\$ -		\$ -	\$ -	\$ - \$	-	\$ - \$ -	\$ -	\$ - \$ -	\$ -	\$ - \$ -	\$ -	\$ -	\$ -	\$ -	\$ -
Interior doors, solid core, wood, metal clad	Unit Entrance Doors	103	Each			4	31	\$ -	\$ -	\$ -	\$ -	\$	\$ -	\$ - \$	-	\$ - \$ -	\$ -	\$ - \$ -	\$ -	\$ - \$ -	\$ -	\$ -	\$ -	\$ -	\$ -
Resilient tile or sheet floor (vinyl, linoleum)	Vinyl Flooring - Kitchens, Living Rooms, Bedrooms, Baths (Dwelling Units) (Older)	75	Each	\$ 1,800	\$ 135,000 20	14	6	\$ -	\$ -	\$. \$ -	\$ 27,000	\$ 27,000	\$ 27,000 \$	27,000	\$ 27,000 \$ -	\$ -	\$ - \$ -	\$ -	\$ - \$ -	\$ -	\$ -	\$ -	\$ -	\$ -
Resilient tile or sheet floor (vinyl, linoleum)	Vinyl Flooring - Kitchens, Living Rooms, Bedrooms, Baths (Dwelling Units) (Newer)	28	Each	\$ 1,800		6	14	\$ -	\$ -	\$ -	\$ -	\$ -	\$ -	\$ - \$	-	\$ - \$ -	\$ -	\$ - \$ 10,080	\$ 10,080	\$ 10,080 \$ 10,080	\$ 10,080	\$ -	\$ -	\$ -	\$ -
Cabinets & vanities	Replace Cabinets/Tops (Dwelling Units) (Older)	63	Each	\$ 5,062	\$ 318,889 25	20	5	\$ -	\$ -	\$ -	\$ 63, 778	\$ 63,778	\$ 63,778	\$ 63,778 \$	63,778	\$ - \$ -	\$ -	\$ - \$ -	\$ -	\$ - \$ -	\$ -	\$ -	\$ -	\$ -	\$ -
Cabinets & vanities	Replace Cabinets/Tops (Dwelling Units) (Older)(Non-Critical	2	Each	\$ 5,062	\$ 10,123 25	32	0	\$ 10,12	3 \$ -	\$ -	. s -	s -	\$ -	s - s	_	\$ - \$ -	\$ -	\$ - \$ -	\$ -	\$ - \$ -	\$ -	\$ -	s -	s -	s -
	Repair) Replace Cabinets/Tops (Dwelling Units) (Newer)	28	Fach	\$ 5.062	1		19						^				,	· ·		s - s -	s -	ć 20.24C	\$ 28,346	ć 20.24C	
Cabinets & vanities Cabinets & vanities	Replace Cabinets/Tops (Dwelling Units) (Newer) Replace Bathroom Vanities (Dwelling Units) (Older)	28 75	Each	\$ 5,062	7	6 20	19 5	\$	\$ -	\$ -	\$ 7500	\$ 7500	\$ 7.500	\$ 7500 \$	7 500	\$ - \$ -	\$ -	\$ - \$ -	\$ -	\$ - \$ -	\$ -	\$ 28,346	\$ 28,346	\$ 28,346	\$ 56,691
Cabinets & vanities	Replace Bathroom Vanities (Dwelling Units) (Non-Critical Repair)	1	Each	\$ 500		32	0	\$ 500	0 \$ -	\$ -	\$ -	\$ 7,500	\$ -	\$ - 3	-	\$ - \$ -	\$ -	\$ - \$ -	\$ -	\$ - \$ -	\$ -	\$ -	\$ -	\$ -	\$ -
Cabinets & vanities	Replace Bathroom Vanities (Dwelling Units) (Newer)	28	Each	\$ 500		6	19	\$ -	\$ -	\$ -	\$ -	\$ -	\$ -	\$ \$		\$ - \$ -	\$ -	\$ - \$ -	\$ -	Y	Ÿ	\$ -	\$ 4,667	7 4,007	7 4,007
Refrigerator/freezer	Standard Refrigerator (Dwelling Units) (Older)	75	Each			12	3	\$ -	\$ 9,750	\$ 9,750	9,750	\$ 9,750	\$ 9,750	\$ - \$		\$ - \$ -	\$ -	\$ - \$ -	\$ -	\$ - \$ -	\$ 9,750	\$ 9,750	\$ 9,750	\$ 9,750	\$ 9,750
Refrigerator/freezer	Standard Refrigerator (Dwelling Units) (Newer)	28	Each			6	9	\$ -	\$ -	\$ -	\$ -	\$ -	\$ -	\$ - \$		\$ 6,067 \$ 6,067	\$ 6,067		\$ -	\$ - \$ -	\$ -	\$ -	\$ -	\$ -	\$ -
Range, cook top, wall oven	Range/Oven (Dwelling Unit) (Older)	72	Each			12	13	\$ -	\$ -	\$ -	\$ -	\$ -	\$ -	\$ - \$		\$ - \$ -	\$ -	\$ 12,514 \$ 12,514	\$ 12,514	\$ 12,514 \$ 12,514	_	\$ -	\$ -	\$ -	\$ -
Range, cook top, wall oven	Range/Oven (Dwelling Unit) (Newer)	28 3	Each Each	_		6 10	19 0	\$ 2.00	7 6	\$ -	\$ -	\$ -	\$ -	\$ - \$		\$ - \$ -	\$ -	\$ - \$ -	\$ -	\$ - \$ -	\$ -	\$ -	\$ 8,111	\$ 8,111	\$ 8,111
Range, cook top, wall oven Cabinets & vanities	Repair Range/Oven (Dwelling Unit) (Critical Repair) Accessibility Kitchen Cabinet Modifications (Critical Repair)	12	Each	\$ 5,600		5	0	\$ 67,200	0 \$ -	\$ -	. \$ -	\$ -	\$ -	\$ \$	-	\$ - \$ -	\$ -	\$ - \$ -	\$ -	\$ - \$ -	\$ -	\$ -	\$ -	\$ -	\$ -
Tenant electrical panel	Replace Electrical Panels	103	Each	\$ 1,400	\$ 144,200 50	40	10	Ś.	· s -	Ś -	· \$ -	Ś -	\$ -	5 - 5		\$ - \$ 48.067	\$ 48,067	\$ 48,067 \$ -	\$ -	\$ - \$ -	\$ -	\$ -	\$ -	\$ -	\$ -
Bath tubs & sinks, cast iron	Fully Remodel Bathrooms				\$ 1,802,500 75	40	35	\$ -	\$ -	\$ -	\$ -	\$ -	\$ -	\$ - \$	-	\$ - \$ -	\$ -	\$ - \$ -	\$ -	Ÿ	Ŷ	\$ -	\$ -	\$ -	\$ -
Copper Tube, supply	Plumbing Supply Line Replacement	103	Each			40	10	\$ -	\$ -	\$ -	\$ -	\$ -	\$ -	\$ - \$	-	\$ 49,440 \$ 49,440	\$ 49,440	\$ 49,440 \$ 49,440	\$ -	\$ - \$ -	\$ -	\$ -	\$ -	\$ -	\$ -
Lighting- interior common space	Modernize Common Area Exterior/Interior Lighting	1	Each	, ,,,,,		5	25	\$ -	\$ -	\$ -	\$ -	\$ -	\$ -	\$ - \$	-	\$ - \$ -	\$ -	\$ - \$ -	\$ -	\$ - \$ -	\$ -	\$ -	\$ -	\$ -	\$ -
Paints, stains, clear finishes, interior - Common	Repaint Common Area Walls/Ceilings	25858	SF	7 -	\$ 25,858 20	5	15	\$ -	\$ -	\$ -	. \$ -	\$ -	\$ -	\$ - \$	-	\$ - \$ -	\$ -	\$ - \$ -	\$ -	\$ - \$ 25,858	\$ -	\$ -	\$ -	\$ -	\$ -
Paints, stains, clear finishes, interior	Repaint Unit Walls/Ceilings	103	Each			5	10	\$ -	\$ -	\$ -	\$ -	\$ -	\$ -	\$ - \$	-	\$ 41,200 \$ 41,200	\$ 41,200	\$ 41,200 \$ 41,200	\$ -	\$ - \$ -	\$ -	\$ -	\$ -	\$ -	\$ -
Lighting - Tenant Spaces	Modernize Existing Unit Lighting	103	Each			5	20	\$ -	\$ -	\$ -	\$ -	\$ -	\$ -	\$ - \$		\$ - \$ -	\$ -	\$ - \$ -	\$ -	\$ - \$ -	\$ -	\$ -	\$ -	\$ 18,437	\$ 36,874
2 pipe/4 pipe hydronic distribution-above grade Central exhaust fans/blowers	Replace Hydronic HVAC Plumbing Lines Replace Roof-Top Make-Up Air Unit	103	Each Fach	7		40 14	10 6	\$ -	\$ -	\$ -	\$ -	\$ - ¢	\$ 2,667	\$ - \$ \$ 2.667 \$	2.667	\$ - \$ 14,248	\$ 14,248	\$ 14,248 \$ -	\$ -	\$ - \$ -	\$ -	\$ -	э - ¢	\$ -	\$ -
Bath accessories (towel bars, grab bars, etc.)	Replacement Bathroom Accessories	103	Each	\$ 400	7 0,000	4	8	\$, s	\$ -	· S -	\$ -	\$ 2,007	\$ - \$	13,733	7 7	\$ -	\$ - \$ -	\$ -	\$ - \$ -	\$ -	\$	\$ -	\$ 13,733	\$ 27.467
Mirrors & medicine cabinets	Replacement Bathroom Mirrors	103	Each			20	5	\$ -	\$ -	\$ -	\$ -	\$ 8,583	\$ 8,583	\$ 8,583 \$	-	\$ - \$ -	\$ -	\$ - \$ -	\$ -	\$ - \$ -	\$ -	\$ -	\$ -	\$ -	\$ -
Closet/storage specialties, shelving	Replacement Tenant Unit Shelving Systems		Each			15	10	\$ -	\$ -	\$ -	\$ -	\$ -	\$ -	\$ - \$	-	\$ - \$ 15,450	\$ 15,450	\$ 15,450 \$ -	\$ -	\$ - \$ -	\$ -	\$ -	\$ -	\$ -	\$ -
		_		_			_																		

7.5 INSURABLE VALUE - REPLACEMENT COST

Replacement Cost Per Building

Building	Replacement Cost of	Source of Replacement Cost	Replacement Cost of				
Identifier	Building Per SF		Building				
1875 Dorchester Avenue	\$215	Marshall and Swift	\$17,425,320				



8.0 ASSESSOR QUALIFICATIONS

I understand that my Capital Needs Assessment will be used by Boston Housing Authority to document to the U.S. Department of Housing and Urban Development that the MAP Lender's application for FHA multifamily mortgage insurance was prepared and reviewed in accordance with HUD requirements. I certify that my review was in accordance with the HUD requirements applicable on the date of my review and that I have no financial interest or family relationship with the officers, directors, stockholders, or partners of the Borrower, the general contractor, any subcontractors, the buyer or seller of the proposed property or engage in any business that might present a conflict of interest.

I am employed full time by the MAP Lender (underwriter) or under contract for this specific assignment (as Needs Assessor) and I have no other side deals, agreements, or financial considerations with the MAP Lender or others in connection with this transaction.

I hereby certify under penalty of perjury that all of the information I have provided on this form and in any accompanying documentation is true and accurate. I acknowledge that if I knowingly have made any false, fictitious, or fraudulent statement, representation, or certification on this form or on any accompanying documents, I may be subject to criminal, civil, and/or administrative sanctions, including fines, penalties, and/or imprisonment under applicable federal law, including but not limited to 12 U.S.C. § 1833a; 18 U.S.C. §§1001, 1006, 1010, 1012, and 1014; 12 U.S.C. §1708 and 1735f-14; and 31 U.S.C. §§3729 and 3802.

The site inspection was completed on July 26, 2022

A resume of the property evaluator and the senior reviewers are included in the appendix of this report.

DRAFT

Keith Hoffses, R.A., Assessment Project Manager

DRAFT

Jeb Bonnett, Senior Vice President - HUD Building Assessments

David Taylor, Accessibility Manager

W David Jufor

DRAFT

Roy Anderson PE, Vice President



Warning: Title 18 U.S.C. 1001, provides in part that whoever knowingly and willfully makes or uses a document containing any false, fictitious, or fraudulent statement or entry, in any manner in the jurisdiction of any department or agency of the United States, shall be fined not more than \$10,000 or imprisoned for not more than five years or both.



9.0 LIMITING CONDITIONS

Capital Needs Assessments performed by AEI Consultants are based upon, but not limited to, the scope of work outlined by ASTM Standard E2018-15. Our review of the subject property consisted of a visual inspection of the site, the structure(s) and the interior spaces. Technical Assessments were made based on the appearance of the improvements at the time of this Assessment. No destructive or invasive testing was included in the scope of this review.

The recommendations and conclusions presented as a result of this Assessment apply strictly to the time the Assessment was performed. Available documentation has been analyzed using currently accepted Assessment techniques and AEI believes that the inferences made are reasonably representative of the property.

No warranty is expressed or implied, except that the services rendered have been performed in accordance with generally accepted Assessment practices applicable at the time and location of the study.

This report should not be construed as technically exhaustive. This report does not warranty or guarantee compliance with any Federal, state or local stature, ordinance or regulation including but not limited to, building codes, safety codes, environmental regulations, health codes or zoning ordinances or compliance with trade/design standards or the standards developed by the insurance industry. Local, state and federal regulations, and codes change significantly over time from when the subject property was developed and the subject building was constructed. The subject property and subject building may not meet all current regulations, and code requirements put forth on a local, state, or federal level.

AEI Consultants has made reasonable efforts to properly assess the property conditions within the contracted scope of services; however, limitations during the assessment may be encountered.

AEI Consultants' findings and conclusions were based primarily on the visual assessment of the property at the time the site visit. In addition, the assessment value is based upon comparative judgments with similar properties in the property observer's experience. The Client is herewith advised that the conditions observed by AEI are subject to change. AEI's property observations included areas that were readily accessible without opening or dismantling secure areas or components. AEI's conclusions did not include any destructive or invasive testing, laboratory analysis, exploratory probing or engineering evaluations of structural, mechanical, electrical, or other systems with related calculations.

No assessment can wholly eliminate the uncertainty regarding the presence of physical deficiencies and performances of the building system. According to the ASTM guidelines, a property condition assessment is intended to reduce the risk regarding potential building system and component failure. The ASTM standard recognizes the inherent subjective nature of the assessment regarding such issues as workmanship, quality of care during installation, maintenance of building systems and remaining useful of the building system or components.




Assessments, analysis and opinions expressed within this report are not representations regarding either the design integrity or the structural soundness of the project.

No destructive or invasive testing was included in the scope of this Assessment.



APPENDIX A Dwelling Unit Photo Documentation





1. 1-bed-1-bath - unit 102



2. 1-bed-1-bath - unit 102 - living room



3. 1-bed-1-bath - unit 102 - bathroom



4. 1-bed-1-bath - unit 102





5. 1-bed-1-bath - unit 102 - bedroom



6. 1-bed-1-bath - unit 102 - living room



7. 1-bed-1-bath - unit 102 - kitchen



8. 1-bed-1-bath - unit 102






9. 1-bed-1-bath - unit 205



10. 1-bed-1-bath - unit 205 - bedroom



11. 1-bed-1-bath - unit 205 - living room



12. 1-bed-1-bath - unit 205





13. Flooring condition - 1-bed-1-bath - unit 205 - bathroom (Non-Critical Repair)



14. Fan not working - 1-bed-1-bath - unit 205 (Non-Critical Repair)



15. 1-bed-1-bath - unit 205



16. 1-bed-1-bath - unit 205





17. 1-bed-1-bath - unit 205



18. 1-bed-1-bath - unit 205




19. 1-bed-1-bath - unit 205 - kitchen



20. Wall base condition - 1-bed-1-bath - unit 205 (Non-Critical Repair)





21. 1-bed-1-bath - UFAS - unit 211



22. 1-bed-1-bath - UFAS - unit 211 - kitchen



23. 1-bed-1-bath - UFAS - unit 211 - kitchen



24. UFAS - cooktop - unit 211





25. Kitchen sink lacks pipe protection - UFAS - unit 211 (Critical Repair)



26. 1-bed-1-bath - UFAS - unit 211 - bedroom



27. Door condition - 1-bed-1-bath - UFAS - unit 211 (Non-Critical Repair)



28. 1-bed-1-bath - UFAS - unit 211






29. 1-bed-1-bath - UFAS - unit 211 - bathroom



30. 1-bed-1-bath - UFAS - unit 211



31. 1-bed-1-bath - UFAS - unit 211




32. 1-bed-1-bath - UFAS - unit 211




33. 1-bed-1-bath - UFAS - unit 211



34. 1-bed-1-bath - UFAS - unit 211



35. 1-bed-1-bath - UFAS - unit 211 - bedroom



36. 1-bed-1-bath - UFAS - unit 211





37. 1-bed-1-bath - UFAS - unit 211



38. 1-bed-1-bath - unit 221




39. 1-bed-1-bath - unit 221 - livingroom



40. 1-bed-1-bath - unit 221





41. 1-bed-1-bath - unit 221



42. 1-bed-1-bath - unit 221



43. 1-bed-1-bath - unit 221



44. 1-bed-1-bath - unit 221





45. 1-bed-1-bath - unit 221



46. 1-bed-1-bath - unit 221



47. 1-bed-1-bath - unit 221



48. 1-bed-1-bath - unit 221





49. 1-bed-1-bath - unit 221



50. 1-bed-1-bath - unit 221



51. 1-bed-1-bath - unit 221



52. Typical hardwired smoke detector - unit 221 - bedroom





53. Baseboard heater cover condition - 1-bed-1-bath - unit 221 (Non-Critical Repair)



54. 1-bed-1-bath - unit 221



55. 1-bed-1-bath - unit 221



56. 1-bed-1-bath - unit 221






57. Typical bathroom ventilation fan - unit 221



58. Typical hardwired smoke detector - unit 221 - hall



59. 1-bed-1-bath - unit 221



60. 1-bed-1-bath - unit 221






61. Window condensation - 1-bed-1-bath - unit 221 (Non-Critical Repair)



62. Typical unit electrical panel - 1-bed-1-bath - unit 221



63. 1-bed-1-bath - unit 221



64. 1-bed-1-bath - UFAS - unit 213





65. 1-bed-1-bath - UFAS - unit 213



66. 1-bed-1-bath - UFAS - unit 213



67. 1-bed-1-bath - UFAS - unit 213



68. UFAS - kitchen cabinets - unit 213





69. 1-bed-1-bath - UFAS - unit 213 - kitchen



70. 1-bed-1-bath - UFAS - unit 213



71. 1-bed-1-bath - UFAS - unit 213



72. 1-bed-1-bath - UFAS - unit 213





73. 1-bed-1-bath - UFAS - unit 213



74. 1-bed-1-bath - UFAS - unit 213



75. 1-bed-1-bath - UFAS - unit 213



76. 1-bed-1-bath - UFAS - unit 213





77. 1-bed-1-bath - UFAS - unit 213



78. 1-bed-1-bath - UFAS - unit 213



79. 1-bed-1-bath - UFAS - unit 213



80. 1-bed-1-bath - UFAS - unit 213 - living room





81. UFAS - bathroom fixtures - unit 213



82. 1-bed-1-bath - UFAS - unit 213



83. Door condition - 1-bed-1-bath - UFAS - unit 213 (Non-Critical Repair)



84. 1-bed-1-bath - UFAS - unit 213





85. UFAS - bathroom sink - unit 213



86. Bathroom sink lacks pipe protection - UFAS - unit 213 (Critical Repair)



87. UFAS - unit 213 - roll in shower



88. 1-bed-1-bath - UFAS - unit 213






89. 1-bed-1-bath - UFAS - unit 213



90. 1-bed-1-bath - UFAS - unit 213




91. Doors lack lever hardware - UFAS - unit 213 (Critical Repair)



92. 1-bed-1-bath - UFAS - unit 213





93. 1-bed-1-bath - UFAS - unit 213



94. 1-bed-1-bath - UFAS - unit 213



95. Range condition - 1-bed-1-bath - UFAS - unit 213 (Critical Repair)



96. 1-bed-1-bath - unit 307






97. 1-bed-1-bath - unit 307 - living room



98. 1-bed-1-bath - unit 307 - kitchen



99. 1-bed-1-bath - unit 307 - kitchen



100. 1-bed-1-bath - unit 307 - bedroom





101. 1-bed-1-bath - unit 307



102. 1-bed-1-bath - unit 307 - bathroom



103. 1-bed-1-bath - unit 307 - bathroom



104. 1-bed-1-bath - unit 307





105. 1-bed-1-bath - unit 308



106. 1-bed-1-bath - unit 308 - kitchen



107. 1-bed-1-bath - unit 308 - living room



108. 1-bed-1-bath - unit 308 - bedroom





109. 1-bed-1-bath - unit 308 - bathroom



110. 1-bed-1-bath - unit 308



111. 1-bed-1-bath - UFAS - unit 311



112. 1-bed-1-bath - UFAS - unit 311





113. 1-bed-1-bath - UFAS - unit 311 - kitchen



114. 1-bed-1-bath - UFAS - unit 311 - kitchen



115. 1-bed-1-bath - UFAS - unit 311



116. 1-bed-1-bath - UFAS - unit 311





117. 1-bed-1-bath - UFAS - unit 311



118. 1-bed-1-bath - UFAS - unit 311



119. 1-bed-1-bath - UFAS - unit 311



120. 1-bed-1-bath - UFAS - unit 311





121. Kitchen cabinet condition - 1-bed-1-bath - UFAS - unit 311 (Non-Critical Repair)



122. 1-bed-1-bath - UFAS - unit 311



123. 1-bed-1-bath - UFAS - unit 311



124. 1-bed-1-bath - UFAS - unit 311





125. Door condition - 1-bed-1-bath - UFAS - unit 311 (Non-Critical Repair)



126. 1-bed-1-bath - UFAS - unit 311 - living room




127. 1-bed-1-bath - UFAS - unit 311



128. 1-bed-1-bath - UFAS- unit 311 - bathroom





129. 1-bed-1-bath - UFAS - unit 311



130. 1-bed-1-bath - UFAS - unit 311




131. 1-bed-1-bath - UFAS - unit 311



132. 1-bed-1-bath - UFAS - unit 311





133. 1-bed-1-bath - UFAS - unit 311



134. 1-bed-1-bath - unit 311 - bedroom




135. Ceiling repair - 1-bed-1-bath - UFAS - unit 311 (Non-Critical Repair)



136. Window lacks screen - 1-bed-1-bath - UFAS - unit 311 (Non-Critical Repair)






137. 1-bed-1-bath - UFAS - unit 311



138. 1-bed-1-bath - UFAS - unit 311



139. 1-bed-1-bath - UFAS - unit 311



140. 1-bed-1-bath - UFAS - unit 313





141. 1-bed-1-bath - UFAS - unit 313



142. 1-bed-1-bath - UFAS - unit 313



143. 1-bed-1-bath - UFAS - unit 313



144. 1-bed-1-bath - UFAS - unit 313





145. 1-bed-1-bath - UFAS - unit 313 - kitchen



146. Kitchen stovetop counter exceeds 34 inches - UFAS - unit 313 (Critical Repair)



147. 1-bed-1-bath - UFAS - unit 313



148. 1-bed-1-bath - UFAS - unit 313





149. UFAS - wall oven - unit 313



150. 1-bed-1-bath - UFAS - unit 313



151. 1-bed-1-bath - UFAS - unit 313



152. 1-bed-1-bath - UFAS - unit 313






153. 1-bed-1-bath - UFAS - unit 313



154. 1-bed-1-bath - UFAS - unit 313



155. Kitchen sink counter exceeds 34 inches - UFAS - unit 313 (Critical Repair)



156. 1-bed-1-bath - UFAS - unit 313






157. 1-bed-1-bath - UFAS - unit 313



158. 1-bed-1-bath - UFAS - unit 313



159. 1-bed-1-bath - UFAS - unit 313



160. 1-bed-1-bath - UFAS- unit 313 - bathroom





161. 1-bed-1-bath - UFAS - unit 313



162. 1-bed-1-bath - UFAS - unit 313



163. 1-bed-1-bath - UFAS - unit 313



164. 1-bed-1-bath - UFAS - unit 313





165. 1-bed-1-bath - UFAS - unit 313



166. 1-bed-1-bath - UFAS - unit 313



167. 1-bed-1-bath - UFAS - unit 313



168. 1-bed-1-bath - UFAS - unit 313





169. 1-bed-1-bath - UFAS - unit 313



170. 1-bed-1-bath - UFAS - unit 313




171. 1-bed-1-bath - UFAS - unit 313



172. 1-bed-1-bath - UFAS - unit 313





173. 1-bed-1-bath - UFAS - unit 313



174. 1-bed-1-bath - UFAS - unit 313 - bedroom



175. 1-bed-1-bath - UFAS - unit 313



176. 1-bed-1-bath - UFAS - unit 411





177. 1-bed-1-bath - UFAS - unit 411



178. 1-bed-1-bath - UFAS - unit 411



179. 1-bed-1-bath - UFAS - unit 411 - living room



180. 1-bed-1-bath - UFAS - unit 411





181. 1-bed-1-bath - UFAS - unit 411



182. 1-bed-1-bath - UFAS - unit 411 - bathroom



183. 1-bed-1-bath - UFAS - unit 411



184. 1-bed-1-bath - UFAS - unit 411






185. 1-bed-1-bath - UFAS - unit 411



186. 1-bed-1-bath - UFAS - unit 411



187. 1-bed-1-bath - UFAS - unit 411



188. 1-bed-1-bath - UFAS - unit 411





189. 1-bed-1-bath - UFAS - unit 411



190. 1-bed-1-bath - UFAS - unit 411




191. 1-bed-1-bath - UFAS - unit 411 - bedroom



192. 1-bed-1-bath - UFAS - unit 411





193. 1-bed-1-bath - UFAS - unit 411



194. 1-bed-1-bath - UFAS - unit 411



195. 1-bed-1-bath - UFAS - unit 411



196. 1-bed-1-bath - UFAS - unit 411






197. 1-bed-1-bath - UFAS - unit 411



198. 1-bed-1-bath - UFAS - unit 411



199. 1-bed-1-bath - UFAS - unit 411



200. 1-bed-1-bath - unit - living room





201. 1-bed-1-bath - unit - bedroom



202. 1-bed-1-bath - unit - bathroom



203. 1-bed-1-bath - unit



204. Emergency call device - 1-bed-1-bath - unit





205. 1-bed-1-bath - unit



206. 1-bed-1-bath - unit



207. 1-bed-1-bath - UFAS - unit 413



208. 1-bed-1-bath - UFAS - unit 413





209. 1-bed-1-bath - UFAS - unit 413



210. 1-bed-1-bath - UFAS - unit 413



211. 1-bed-1-bath - UFAS - unit 413



212. 1-bed-1-bath - UFAS - unit 413





213. 1-bed-1-bath - UFAS - unit 413



214. 1-bed-1-bath - UFAS - unit 413



215. 1-bed-1-bath - UFAS - unit 413



216. Kitchen cabinet lacks 48 inch shelf - UFAS - unit 413 (Critical Repair)





217. 1-bed-1-bath - UFAS - unit 413



218. 1-bed-1-bath - UFAS - unit 413



219. 1-bed-1-bath - UFAS - unit 413



220. 1-bed-1-bath - UFAS - unit 413






221. 1-bed-1-bath - UFAS - unit 413



222. 1-bed-1-bath - UFAS - unit 413



223. 1-bed-1-bath - UFAS - unit 413



224. 1-bed-1-bath - UFAS - unit 413





225. 1-bed-1-bath - UFAS - unit 413



226. Typical kitchen GFCI receptacle - unit 413



227. 1-bed-1-bath - UFAS - unit 413



228. 1-bed-1-bath - UFAS - unit 413





229. 1-bed-1-bath - UFAS - unit 413



230. 1-bed-1-bath - UFAS - unit 413



231. 1-bed-1-bath - UFAS - unit 413



232. 1-bed-1-bath - UFAS - unit 413 - bathroom





233. 1-bed-1-bath - UFAS - unit 413



234. 1-bed-1-bath - UFAS - unit 413



235. 1-bed-1-bath - UFAS - unit 413



236. 1-bed-1-bath - UFAS - unit 413





237. 1-bed-1-bath - UFAS - unit 413



238. 1-bed-1-bath - UFAS - unit 413



239. 1-bed-1-bath - UFAS - unit 413



240. 1-bed-1-bath - UFAS - unit 413






241. 1-bed-1-bath - UFAS - unit 413



242. 1-bed-1-bath - UFAS - unit 413



243. 1-bed-1-bath - UFAS - unit 413



244. 1-bed-1-bath - UFAS - unit 413





245. 1-bed-1-bath - UFAS - unit 413



246. 1-bed-1-bath - UFAS - unit 413




247. 1-bed-1-bath - UFAS - unit 413




248. 1-bed-1-bath - UFAS - unit 413





249. 1-bed-1-bath - UFAS - unit 413



250. 1-bed-1-bath - UFAS - unit 413



251. 1-bed-1-bath - UFAS - unit 413



252. Entry door misalignment - 1-bed-1-bath - UFAS - unit 413 (Non-Critical Repair)





253. 1-bed-1-bath - unit 422



254. 1-bed-1-bath - unit 422 - kitchen



255. 1-bed-1-bath - unit 422



256. 1-bed-1-bath - unit 422 - bedroom





257. 1-bed-1-bath - unit 422 - bathroom



258. 1-bed-1-bath - unit 422



259. 1-bed-1-bath - unit 503



260. 1-bed-1-bath - unit 503






261. 1-bed-1-bath - unit 503



262. 1-bed-1-bath - unit 503 - kitchen



263. 1-bed-1-bath - unit 503



264. 1-bed-1-bath - unit 503





265. 1-bed-1-bath - unit 503



266. 1-bed-1-bath - unit 503



267. 1-bed-1-bath - unit 504 - appliances



268. 1-bed-1-bath - unit 504 - kitchen cabinets






269. Toilet leak reported - 1-bed-1-bath - unit 504



270. 1-bed-1-bath - unit 504



271. Ceiling condition - 1-bed-1-bath - unit 504 (Non-Critical Repair)



272. 1-bed-1-bath - unit 504






273. 1-bed-1-bath - unit 504



274. 1-bed-1-bath - unit 504




275. Typical kitchen GFCI receptacle - 1-bed-1-bath - unit 504



276. 1-bed-1-bath - unit 504





277. 1-bed-1-bath - unit 505



278. 1-bed-1-bath - unit 505



279. 1-bed-1-bath - unit 505



280. 1-bed-1-bath - unit 505






281. 1-bed-1-bath - unit 505



282. Wall condition - 1-bed-1-bath - unit 505 bathroom (Non-Critical Repair)



283. 1-bed-1-bath - unit 505



284. 1-bed-1-bath - unit 505 - bedroom






285. 1-bed-1-bath - unit 505 - kitchen



286. 1-bed-1-bath - unit 505



287. 1-bed-1-bath - unit 505



288. 1-bed-1-bath - UFAS - unit 513





289. 1-bed-1-bath - UFAS - unit 513



290. 1-bed-1-bath - UFAS - unit 513



291. 1-bed-1-bath- UFAS - unit 513 - kitchen



292. 1-bed-1-bath - UFAS - unit 513





293. 1-bed-1-bath - UFAS - unit 513



294. 1-bed-1-bath - UFAS - unit 513



295. 1-bed-1-bath - UFAS - unit 513



296. 1-bed-1-bath - UFAS - unit 513





297. 1-bed-1-bath - UFAS - unit 513



298. 1-bed-1-bath - UFAS - unit 513



299. 1-bed-1-bath - UFAS - unit 513



300. 1-bed-1-bath - UFAS - unit 513





301. 1-bed-1-bath - UFAS - unit 513



302. 1-bed-1-bath - UFAS - unit 513



303. 1-bed-1-bath - UFAS - unit 513



304. Wall base condition - 1-bed-1-bath - UFAS - unit 513 (Non-Critical Repair)





305. Wall base condition - 1-bed-1-bath - UFAS - unit 513 (Non-Critical Repair)



306. 1-bed-1-bath - UFAS - unit 513



307. 1-bed-1-bath - UFAS - unit 513



308. 1-bed-1-bath - UFAS - unit 513





309. 1-bed-1-bath- UFAS - unit 513 - emergency call device (Non-Critical Repair)



310. 1-bed-1-bath - UFAS - unit 513



311. 1-bed-1-bath - UFAS - unit 513



312. 1-bed-1-bath - UFAS - unit 513





313. 1-bed-1-bath - UFAS - unit 513



314. 1-bed-1-bath - UFAS - unit 513



315. 1-bed-1-bath - UFAS - unit 513



316. 1-bed-1-bath - UFAS - unit 513






317. 1-bed-1-bath - UFAS - unit 513



318. 1-bed-1-bath - UFAS - unit 513



319. 1-bed-1-bath - UFAS - unit 513



320. 1-bed-1-bath - UFAS - unit 513






321. Wall condition - 1-bed-1-bath - UFAS - unit 513 (Non-Critical Repair)



322. 1-bed-1-bath - UFAS - unit 513



323. 1-bed-1-bath - unit 514




324. 1-bed-1-bath - unit 514





325. 1-bed-1-bath - unit 514



326. 1-bed-1-bath - unit 514



327. Window operation condition - 1-bed-1-bath - unit 514 (Non-Critical Repair)



328. 1-bed-1-bath - unit 514 - bathroom vanity





329. 1-bed-1-bath - unit 514



330. 1-bed-1-bath - unit 514



331. Bathroom fan condition - 1-bed-1-bath - unit 514 (Non-Critical Repair)



332. 1-bed-1-bath - unit 514





333. 1-bed-1-bath - unit 514



334. 1-bed-1-bath - unit 514



335. 1-bed-1-bath - unit 514 - kitchen lacks GFCI receptacle (Critical Repair)



336. Entry door closer condition - 1-bed-1-bath - unit 514 (Non-Critical Repair)






337. 1-bed-1-bath - unit 606



338. 1-bed-1-bath - unit 606



339. Ceiling condition - 1-bed-1-bath - unit 606 (Non-Critical Repair)



340. 1-bed-1-bath - unit 606






341. 1-bed-1-bath - unit 606



342. 1-bed-1-bath - unit 606




343. 1-bed-1-bath - unit 606



344. 1-bed-1-bath - unit 606





345. 1-bed-1-bath - unit 606



346. Vanity cabinet condition - 1-bed-1-bath - unit 606 (Non-Critical Repair)



347. 1-bed-1-bath - unit 606



348. 1-bed-1-bath - unit 606





349. Flooring condition - 1-bed-1-bath - unit 606 (Non-Critical repair)



350. 1-bed-1-bath - unit 606



351. 1-bed-1-bath - unit 606



352. 1-bed-1-bath - unit 606






353. 1-bed-1-bath - unit 606



354. 1-bed-1-bath - unit 607



355. 1-bed-1-bath - unit 607



356. 1-bed-1-bath - unit 607





357. 1-bed-1-bath - unit 607



358. 1-bed-1-bath - unit 607



359. 1-bed-1-bath - unit 607




360. 1-bed-1-bath - unit 607





361. 1-bed-1-bath - unit 607 - bathroom fixtures



362. 1-bed-1-bath - unit 607



363. 1-bed-1-bath - unit 607



364. 1-bed-1-bath - unit 607





365. 1-bed-1-bath - unit 607



366. 1-bed-1-bath - unit 607



367. 1-bed-1-bath - unit 607



368. 1-bed-1-bath - unit 607





369. 1-bed-1-bath - unit 612



370. 1-bed-1-bath - unit 612



371. 1-bed-1-bath - unit 612



372. 1-bed-1-bath - unit 612 - range





373. 1-bed-1-bath - unit 612 - range hood



374. 1-bed-1-bath - unit 612



375. 1-bed-1-bath - unit 612



376. 1-bed-1-bath - unit 612





377. 1-bed-1-bath - unit 612



378. 1-bed-1-bath - unit 612



379. 1-bed-1-bath - unit 612



380. 1-bed-1-bath - unit 612





381. 1-bed-1-bath - unit 612 - tub shower (newer)



382. 1-bed-1-bath - unit 612




383. 1-bed-1-bath - unit 612



384. 1-bed-1-bath - unit 612





385. 2-bed-1-bath - UFAS - unit 409



386. 2-bed-1-bath - UFAS - unit 409



387. 2-bed-1-bath- UFAS - unit 409 - kitchen



388. 2-bed-1-bath - UFAS - unit 409





389. 2-bed-1-bath - UFAS - unit 409



390. 2-bed-1-bath - UFAS - unit 409



391. 2-bed-1-bath - UFAS - unit 409



392. 2-bed-1-bath - UFAS - unit 409






393. 2-bed-1-bath - UFAS - unit 409



394. 2-bed-1-bath - UFAS - unit 409



395. 2-bed-1-bath- UFAS - unit 409 - living room



396. 2-bed-1-bath - UFAS - unit 409






397. 2-bed-1-bath - UFAS - unit 409



398. 2-bed-1-bath - UFAS- unit 409 - bedroom



399. 2-bed-1-bath - UFAS - unit 409




400. 2-bed-1-bath- UFAS - unit 409 - bedroom





401. 2-bed-1-bath - UFAS - unit 409



402. 2-bed-1-bath - UFAS - unit 409



403. 2-bed-1-bath - UFAS - unit 409



404. 2-bed-1-bath - UFAS - unit 409





405. 2-bed-1-bath - UFAS - unit 409



406. 2-bed-1-bath- UFAS - unit 409 - bathroom



407. 2-bed-1-bath - UFAS - unit 409




408. 2-bed-1-bath - UFAS - unit 409





409. 2-bed-1-bath - UFAS - unit 409



410. 2-bed-1-bath - unit 509



411. 2-bed-1-bath - unit 509 - tub shower (older)



412. Bathroom ceiling condition - 2-bed-1-bath - unit 509 (Non-Critical Repair)





413. 2-bed-1-bath - unit 509 - bathroom



414. 2-bed-1-bath - unit 509 - bedroom



415. 2-bed-1-bath - unit 509 - bedroom



416. 2-bed-1-bath - unit 509 - living room





417. 2-bed-1-bath - unit 509 - kitchen



418. 2-bed-1-bath - unit 509



419. Kitchen cabinet condition - 2-bed-1-bath - unit 509 (Non-Critical Repair)



420. 2-bed-1-bath - unit 509



APPENDIX B General Photo Documentation





1. Topography



2. Topography



3. Retaining wall



4. Surface drain





5. Property entrance - parking garage



6. Property entrance - surface parking



7. Public transit subway enclosure



8. Public transit subway enclosure





9. Parking overview - surface



10. Pavement and striping condition



11. Parking - garage



12. Parking garage pavement condition





13. Brick pavers



14. Main entry walkway



15. Property signage



16. Landscaping





17. Metal fencing



18. Site wall



19. Chain link fencing



20. Building mounted lighting





21. Parking - garage



22. Parking - garage



23. Transformer



24. Gas meter







25. Common area patio



26. Raised terrace




27. Raised terrace



28. Exit stair





29. Main entry



30. Storefront system



31. Slding glass door



32. Service doors





33. Elevation - Dorchester Avenue



34. Elevation - side



35. Elevation - side



36. Elevation - Talbot Avenue





37. Masonry condition



38. Masonry crack (Non-Critical Repair)



39. Masonry staining (Non-Critical repair)



40. Masonry staining (Non-Critical repair)





41. Typical windows



42. Typical window



43. Typical window frame



44. Thru wall panel condition (Non-Critical Repair)





45. Thru wall panel condition (Non-Critical Repair)



46. Roof overview



47. Roofing



48. Roof drain





49. Flashing



50. Roof penetration flashing



51. Raised terrace



52. Domestic hot water boilers





53. Hot water storage tanks



54. Water meter



55. Hot water boilers



56. Thru wall HVAC unit installation (Non-Critical Repair)





57. Common area - community room - split system fan coil



58. Split-system condenser - community room



59. Main electrical distribution panel



60. Electric meters





61. Emergency generator



62. Elevator



63. Elevator machinery



64. Fire alarm control panel





65. Fire department connection



66. Fire extinguisher



67. Fire life safety devices



68. Fire pump motor







69. Fire sprinkler riser and pump



70. Typical common area smoke detector



71. Emergency call annunicator panel



72. Interior exit stair





73. Main lobby



74. Common area - upper lobby



75. Common area - kitchen, not UFAS compliant (Critical Repair)



76. Common area - laundry





77. Typical corridor



78. Upper level elevator lobby




79. Accessible parking lacks van space and signage (Critical Repair)



80. Accessible route





81. Main entry



82. Main entry



83. Leasing office



84. Leasing office





85. Leasing office



86. David Taylor signature



87. Accessible parking



88. Accessible parking





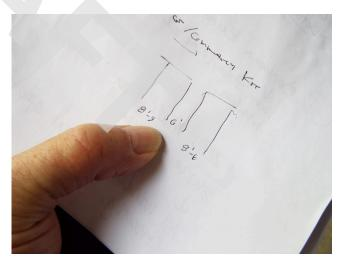
89. Accessible parking



90. Accessible parking



91. Accessible parking



92. Accessible parking





93. Building mounted lighting



94. Common area - community room



95. Common area - community room



96. Common area - community room





97. Common area - community room



98. Common area - community room




99. Common area - community room




100. Common area - community room






101. Common area - community room



102. Common area - community room



103. Common area - community room



104. Common area - community room





105. Common area - community room



106. Common area - community room



107. Common area - kitchen




108. Common area - kitchen, knob hardware (Critical Repair)






109. Common area - kitchen



110. Common area - kitchen



111. Common area - kitchen



112. Common area - kitchen





113. Common area - kitchen



114. Common area - kitchen



115. Common area - kitchen



116. Common area - kitchen





117. Common area - kitchen



118. Common area - kitchen



119. Common area - kitchen



120. Common area - kitchen





121. Common area - kitchen



122. Common area - kitchen



123. Common area - kitchen



124. Common area - kitchen





125. Common area - kitchen



126. Common area - laundry



127. Common area - laundry



128. Common area - laundry






129. Common area - laundry




130. Common area - laundry




131. Common area - laundry



132. Common area - office (converted dwelling unit 101)



133. Common area - office (converted dwelling unit 101)



134. Common area - office (converted dwelling unit 101)



135. Common area - office (converted dwelling unit 101)



136. Common area - office (converted dwelling unit 101)



137. Common area - office (converted dwelling unit 101)



138. Common area - office (converted dwelling unit 101)



139. Common area - office (converted dwelling unit 101)



140. Common area - office (converted dwelling unit 101)





141. Common area - office (converted dwelling unit 101)



142. Common area - office (converted dwelling unit 101)



143. Common area - office (converted dwelling unit 101)



144. Common area - office (converted dwelling unit 101)






145. Common area - office (converted dwelling unit 101)



146. Common area - office (converted dwelling unit 101)



147. Common area - office (converted dwelling unit 101)



148. Common area - restroom






149. Common area - restroom



150. Common area - restroom



151. Common area - restroom



152. Common area - restroom





153. Common area - restroom



154. Common area - restroom



155. Common area - restroom



156. Common area - restroom





157. Common area - restroom



158. Common area - restroom



159. Common area - restroom



160. Common area - restroom





161. Common area - restroom



162. Common area - restroom



163. Common area - restroom



164. Common area - restroom





165. Common area - restroom



166. Common area - restroom



167. Common area - restroom



168. Common area - restroom





169. Common area - restroom



170. Common area - restroom



171. Common area - restroom



172. Common area - stair





173. Common area - upper lobby



174. Common area - upper lobby



175. Compactor



176. Domestic hot water boilers





177. Domestic hot water boilers



178. Electric meters



179. Electric meters



180. Elevator





181. Elevator



182. Elevator machinery



183. Elevator machinery




184. Elevator machinery





185. Emergency generator



186. Garage access



187. Hot water boilers



188. Hot water boilers





189. Hot water boilers



190. Hot water boilers



191. Hot water boilers




192. Hot water storage tanks






193. Hot water storage tanks



194. Leasing office



195. Leasing office



196. Leasing office






197. Leasing office



198. Leasing office



199. Mailboxes



200. Mailboxes





201. Main electrical distribution panel



202. Main electrical distribution panel



203. Main electrical distribution panel



204. Main entry





205. Main entry



206. Main lobby



207. Main lobby



208. Main lobby





209. Main lobby



210. Makeup air unit




211. Parking - garage



212. Parking - garage





213. Parking - garage



214. Raised terrace




215. Raised terrace



216. Raised terrace





217. Raised terrace



218. Mini-split condenser



219. Mini-split condenser



220. Mini-split condenser





221. Spit system condenser



222. Spit system condenser



223. Split system condenser



224. Split system condenser






225. Raised terrace



226. Raised terrace



227. Raised terrace



228. Seating area





229. Service door



230. Supplies - bathroom fan



231. Supplies - lighting (1)



232. Supplies - lighting (2)





233. Supplies - lighting (3)



234. Supplies - lighting (4)



235. Supplies - lighting (5)



236. Supplies - lighting (6)





237. Supplies - lighting (7)



238. Supplies - lighting (8)



239. Supplies - plumbing (1)



240. Supplies - plumbing (2)





241. Supplies - plumbing (3)



242. Supplies - plumbing (4)



243. Supplies - plumbing (5)



244. Supplies - plumbing (6)





245. Supplies - plumbing (7)



246. Supplies - plumbing (8)

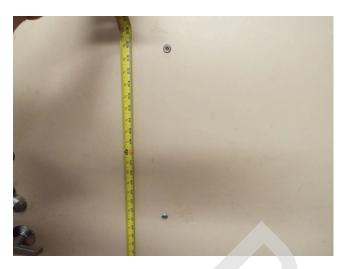


247. Supplies - plumbing (9)



248. Typical corridor






249. Typical unit entry door



250. Typical unit entry door



251. Pavement condition - surface parking




252. Fencing





253. Public transit subway enclosure



254. Concrete entry pad



255. Parking garage lighting

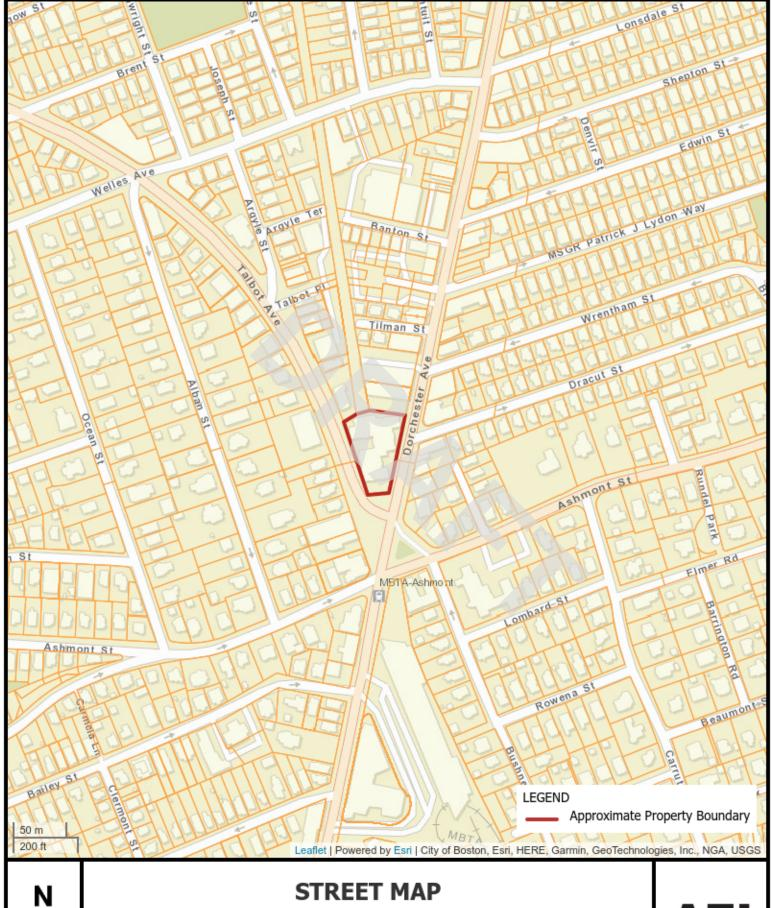


256. Flashing



APPENDIX C Street Map and Aerial Photo







1875 Dorchester Avenue, Dorchester, Massachusetts 02124 AEI Project Number: 463342







AERIAL PHOTO

1875 Dorchester Avenue, Dorchester, Massachusetts 02124 AEI Project Number: 463342



APPENDIX D USGS Seismic Design Map

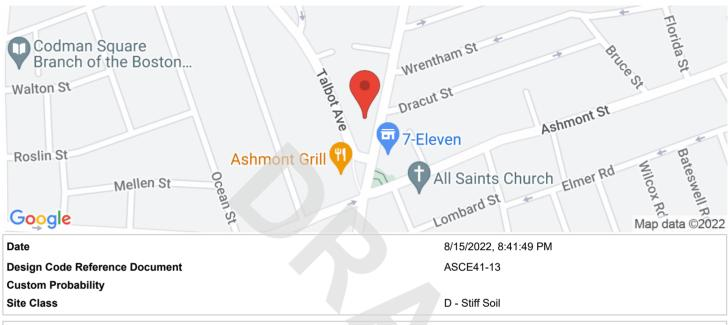






1875 Dorchester Ave, Boston, MA 02124, USA

Latitude, Longitude: 42.2868346, -71.0643087



Туре	Description	Value
Hazard Level		BSE-2N
S _S	spectral response (0.2 s)	0.209
S ₁	spectral response (1.0 s)	0.068
S _{XS}	site-modified spectral response (0.2 s)	0.334
S _{X1}	site-modified spectral response (1.0 s)	0.162
F _a	site amplification factor (0.2 s)	1.6
F _v	site amplification factor (1.0 s)	2.4
ssuh	max direction uniform hazard (0.2 s)	0.234
crs	coefficient of risk (0.2 s)	0.892
ssrt	risk-targeted hazard (0.2 s)	0.209
ssd	deterministic hazard (0.2 s)	1.5
s1uh	max direction uniform hazard (1.0 s)	0.075
cr1	coefficient of risk (1.0 s)	0.9
s1rt	risk-targeted hazard (1.0 s)	0.068
s1d	deterministic hazard (1.0 s)	0.6

Туре	Description	Value
Hazard Level		BSE-1N
S _{XS}	site-modified spectral response (0.2 s)	0.223
S _{X1}	site-modified spectral response (1.0 s)	0.108

https://www.seismicmaps.org

Type Hazard Level	Description	Value BSE-2E
S _S	spectral response (0.2 s)	0.126
S ₁	spectral response (1.0 s)	0.044
S _{XS}	site-modified spectral response (0.2 s)	0.202
S _{X1}	site-modified spectral response (1.0 s)	0.105
f _a	site amplification factor (0.2 s)	1.6
f_V	site amplification factor (1.0 s)	2.4

Туре	Description	Value
Hazard Level		BSE-1E
S _S	spectral response (0.2 s)	0.043
S ₁	spectral response (1.0 s)	0.016
S _{XS}	site-modified spectral response (0.2 s)	0.068
S _{X1}	site-modified spectral response (1.0 s)	0.039
F _a	site amplification factor (0.2 s)	1.6
F _v	site amplification factor (1.0 s)	2.4

Туре	Description	Value
Hazard Level		TL Data
T-Sub-L	Long-period transition period in seconds	6

DISCLAIMER

While the information presented on this website is believed to be correct, <u>SEAOC</u> /<u>OSHPD</u> and its sponsors and contributors assume no responsibility or liability for its accuracy. The material presented in this web application should not be used or relied upon for any specific application without competent examination and verification of its accuracy, suitability and applicability by engineers or other licensed professionals. SEAOC / OSHPD do not intend that the use of this information replace the sound judgment of such competent professionals, having experience and knowledge in the field of practice, nor to substitute for the standard of care required of such professionals in interpreting and applying the results of the seismic data provided by this website. Users of the information from this website assume all liability arising from such use. Use of the output of this website does not imply approval by the governing building code bodies responsible for building code approval and interpretation for the building site described by latitude/longitude location in the search results of this website.

https://www.seismicmaps.org 2/2

APPENDIX E Pre-Site Visit Questionnaire





QUESTIONNAIRE (MF)

	SWITTER THE THE		nervania in translation de la comi	electronic and a second	released professional services	THE PERSON NAMED IN COLUMN TWO IS NOT THE OWNER.				
GENERAL INSPEC	CTION	INFORM	ATION			national tract i produce a section of	**************************************			KO 1 J. W. P. W. S. W.
PER HUD GUIDANCE, A	EI MUST	BE ALLOWE	D ACCESS	INTO 25%	OF EACH	DWELLING	UNIT FLOO	RPLAN, AS WI	ELL AS ALL	
COMMON AREAS, AND EX	CTERIOR	S AT THE SI	TE.	THE SHAPE OF THE STREET STREET			THE RESERVE OF THE PROPERTY OF THE PARTY OF			
GENERAL PROPE	RTYI	NFORMA	TION							
PROPERTY NAME:	Per	*BODY	:							
SITE ADDRESS:					CITY				STATE	=
Number of Buildings:		l	Cons	Date of struction:	198	325	^	lumber of Units:	103	
Number of Stories:	(Co	Re	enovation Date(s):		-	-	lumber of ant Units:	١	
Site Area in Acres:		acres	Gross	Building Area:	-	-	Numbe	r of Down Units:	Ø	
Total Number of Parking Spaces:				ber of HC Spaces:				ber of Van C Spaces:		
GENERAL PROPI	RTY	INFORMA	TION			Angles to provide the second second		namen and develope in the part of the part	en kanada sara sara sara sara sara sara sara s	
Please describe all pe	. C			ronovotion	colemic	and und	rade work v	vithin the last	3 vears.	lf
Please describe any of Please describe any fine the Point Room Room Room Room Room Room Room Roo	uture bu	ા uilding maint	tenance, re							
Please list all major ve	endors	servicing the	Property	(If addition	n provide	d, please a				
\	endor N	lame	Phone No				Vendo	r Name	Phone	No.
Roofing			<u></u>		Painting					
Elevator					HVAC					
Fire Protection					Plumbing					
Electrician					Trash Di Security					
Landscaping	And to the transfer of the second	***************************************			Security	Oystem -				
Please list all utility pr	oviders	for the Prop	perty:		is in the second se	COCCUSE TO SECURIOR SECURIOR CONTRACTOR CONT				
Domestic Water					Gas/ Oil	Other				
Sanitary Sewer					Electricit	у				
Storm Drainage					Steam	I				100 miles
Please provide inform	nation re	egarding cur	rrent unit n	nix:			The sale of the sa	CONTRACTOR SERVICES CONTRACTOR OF SERVICES	9000	
Unit Type:	Г	Occupied	Vacant	Down	Unit Typ	e:		Occupied	Vacant	Dow
Studio						om/ 1 ½ Ba	athroom			
1 Bedroom/ 1 Bathro	nm	<u></u>				om/ 2 Bath				
1 Bedroom/ 1 ½ Bath					Model U				<u></u>	
2 Bedroom/ 1 Bath	- 20			 	Manage		, a promoter to the contract of	<u> </u>		1
2 Bedroom/ 1 1/2 Bath			<u> </u>	 						
A PERIODIII I 12 DAII			l			· · · · · · · · · · · · · · · · · · ·				



Common Areas listed as:

AN RACE IVEN I POMES

QUESTIONNAIRE Note to Field Observer: Answers should be verified during site interview and field observations.	YES	No	UNKNOWN
A VES answer should be followed up thoroughly and documented if issues are present.			,
Are you aware of any violations the property has been cited for? (If Yes, attach citation)		*	
Does the property feature Section 8 project based assistance?	x		
Does the property acceptySection 8 youchers?		义	
Was an "Accessibility Survey" ever conducted on the property? (If Yes, please attach a copy)			×
Have any accessibility improvements been made to the Property or does a Barrier Removal			×
Plan exist for the Property?	ļ		ļ <u>~ </u>
Are there any unresolved accessibilityrelated complaints or pending litigation?	<u> </u>	X	
Is a tenant monthly fee charged for common area maintenance (CAM)?	 	OX.	
Does the Property experience any site drainage, ground water or flooding problems?	 _ , _	<u> </u>	
Is the amount of on-site parking provided inadequate?	义	-	
Is there damaged or nonoperational site lighting?		<u>&</u>	<u> </u>
Are the utilities (water sewer das, electric) inadequate to meet needs of the tenants?	<u> </u>	×.	
Does the Property have any structural issue such as settlement, cracking or deflection?	 	×.	<u> </u>
Has the Property experienced any fire related or seismic damage?		×2	
Does the Property exhibit any water/ moisture infiltration?		×	
Does the Property have any leakage or failures at the roof, walls or cellar?	 	X	×
Is fire retardant plywood (FRT) installed anywhere in the structure(s)?	 	+	~
Are any portions of the facades covered with EIFS (synthetic stucco or Dryvit)?		ok_	
Any problems regarding synthetic stucco or EIFS?		 	
Roof is inaccessible with no on-site OSHA approved ladder or roof hatch?		I K	
Are the HVAC systems inadequate and/or non-functioning?		X	
Are there any plumbing leaks or prevalent past leaks?		X	
Are there any water pressure issues at any time?		$+\propto$	
Is galvanized or polybutylene "gray" piping present anywhere in the Property?		<u> </u>	
Has any active or historical leaks related to galvanized or polybutylene piping occurred?		-	
Has retrofitting or replacement of galvanized or polybutylene piping taken place?			
Are there any electrical problems or inadequate electrical service?			- ×
Electrical amperage to each unit is less than 60-amps?			
Is aluminum branch wiring present anywhere in the Property?			×
If aluminum branch wiring is present, has retrofitting been performed?	_		
Are there any screw-in fuses present in the Property?		×	
Are there kitchens and bathrooms that are not equipped with GFI's/GFCI's?	_	+	
Are there any elevator or escalator shutdowns or deemed out of service?		×	
Are there elevators present not regularly serviced under a full-service maintenance contract?		<u> </u>	
Are there fire sprinkler systems present and not regularly serviced and tested?		×	
Are there fire alarm and detection devices not regularly serviced and tested?	1	<u>«</u>	
Is common area interior painting performed as part of routine maintenance?	X.		_
Is there any mold or microbial growth at the Property?		×	
Have any tenants or occupants complained about mold or microbial growth at the Property?		<u> </u>	- ×
Is there a current formal indoor air quality management plan at the Property?		+~	
Are there any water leaks or damage at the Property?		×	
Please indicate when the following systems have been last inspected:		<u></u>	
Fire Sprinkler Elevators/ Escalators			
Facades			



	REPLACEMENT/ REPAIR HISTORY							
Please list the approxim (Indicate "NA" if tenant-owner i.e. approx. 50% are 3 yrs. ir	- al au mat ampliachla:	indicate "OPIC" it from o	riamai bullaina co	onstru ages	ction. If ap for commer	plicable, give an e ts/ clarifications.	estimated range,	
	Yrs.	Sealant/Striping:					Yrs	
Landscaping:	Yrs.	Irrigation System:	Y	rs.	Build	ing Signage:	Yrs).
Pool Deck:	Yrs.	Pool Surfaces:	Y	rs.	Other	·	Yrs	S. 100
Masonry Pointing:	Yrs.	Exterior Paint:	Y	rs.		EIFS:	Yrs	3.
	Yrs.	Doors:	Y	rs.	Buildi	ng Sealants:	Yrs	s.
COIG WARRANT ROOFING: WK		Other Roofing:		rs.		Skylights:		S.
HVAC ():	Yrs.	HVAC (): Emergency	Y	rs.	HVAC (_):		
Electric Service:	Yrs.		Y	rs.		Water Lines:		
Water Pumps:	Yrs.	Water Heaters:	Yr	S.		Sewer Lines		
Elevator Finishes:	Yrs.	Elevator Controller:	Y	rs.		or Machinery: ral Fire Alarm		
Escalators:	Yrs.	Fire Pump:				Panel:	Yrs	
Common Areas:	Yrs.	Unit Finishes:	NAME OF THE PARTY	rs.	Un	it Appliances:	Yrs	5. **********
DOCUMENT REVIEW								
Please provide us with documentation may be	the following doc	uments prior to our si	te visit, indicat erty Condition	ing tl Asse	ne availab ssment.	ility of each.	nis	
documentation may be	s included as an e	Allian William and Frepe		Αv	ailable n-site	Available Attached	Not Available	∋
Site Plan and ALTA Su	ırvey							
Certificate of Occupan	су						-	
Copy of Open Building	Permits or Code	Violations					- V	
Copy of Zoning Varian	ces or Easement	s unit area and each	nancy %)					
Rent Roll (with unit nu	mber, tenant nam	ie, unit area and occu	paricy 70)	ļ				
Reduced Floor Plans	les monte (ooro	and shall)						
Original construction of	**************************************	and Shell)		<u> </u>	/			
List of Mechanical Equ List of Capital expendi		are		<u> </u>				
List of Capital experior		idi 3	N/A	<u> </u>	_,			
Local Law #11 Eacada	Inspection Reno	orts (NYC)						
Local Law #11 Façade Inspection Reports (NYC) Roof survey and warranty								
Service reports and in	spection certifica	tes for (elevator, esca	lator, HVAC,					
Service reports and inspection certificates for (elevator, escalator, HVAC, electrical generator, fire alarm and sprinkler)								
ADA Survey or Barrie	r Removal Plan	V	1/3-	<u> </u>			1	
Previously prepared F	Property Condition	Report or engineerin	g studies		energa myolone ne Wassellow work		notes secondorian a rathouspea setti in	no fotos s
Interviewee / Title:						Date:	TONOTO TO TO THE ABOUT HE SENSE STATE OF THE	neograficate

APPENDIX F

Record of all Documents Reviewed, Interviews, and Supporting Information



From: <u>Maggie Castelli</u>

To: <u>"sjccountyclerk@sjc.state.ma.us"</u>

Cc: <u>Gregory Banks</u>

Subject:Public Records Request - 463341-463361Date:Thursday, May 26, 2022 12:58:00 PM

Attachments: <u>image001.png</u>

Hello,

AEI Consultants has been commissioned to complete a Project Capital Needs Assessment and/or Phase I Environmental Site Assessment for the following properties:

Franklin Field	100 Ames Street	Dorchester	Suffolk	MA	02124
Peabody	1875 Dorchester Avenue	Dorchester	Suffolk	MA	02124
Joseph Malone	11 Gordon Avenue	Hyde Park	Suffolk	MA	02124
•					02136
Highland Park	50 Highland Street	Roxbury	Suffolk	MA	
Commonwealth Elderly	35 Fidelis Way	Brighton	Suffolk	MA	02135
Commonwealth Family	35 Fidelis Way	Brighton	Suffolk	MA	02135
Bellflower	24 Bellflower Street	Dorchester	Suffolk	MA	02125
ML King	280 Martin Luther King Boulevard	Boston	Suffolk	MA	02119
JJ Meade	5 Melville Avenue	Boston	Suffolk	MA	02124
JJ Carroll	30 Chestnut Hill Avenue	Brighton	Suffolk	MA	02135
Washington Street	91 Washington Street	Brighton	Suffolk	MA	02135
Davison	101 Davison Street	Hyde Park	Suffolk	MA	02136
	15 Mary Moore Beatty				
Groveland	Circle	Mattapan	Suffolk	MA	02126
Holgate	125 Elm Hill Avenue	Roxbury	Suffolk	MA	02121
Ashmont	374 Ashmont Street	Dorchester	Suffolk	MA	02124
Commonwealth Family	35 Fidelis Way	Brighton	Suffolk	MA	02135
Bellflower	24 Bellflower Street	Dorchester	Suffolk	MA	02125
	280 Martin Luther King				
ML King	Boulevard	Boston	Suffolk	MA	02119
JJ Meade	5 Melville Avenue	Boston	Suffolk	MA	02124
JJ Carroll	30 Chestnut Hill Avenue	Brighton	Suffolk	MA	02135
Davison	101 Davison Street	Hyde Park	Suffolk	MA	02136
	15 Mary Moore Beatty				
Groveland	Circle	Mattapan	Suffolk	MA	02126
Holgate	125 Elm Hill Avenue	Roxbury	Suffolk	MA	02121
Ashmont	374 Ashmont Street	Dorchester	Suffolk	MA	02124
Annapolis	52 Sumner Street	Dorchester	Suffolk	MA	02125
		Jamaica			
Margaret Collins (Pond St)	29 Pond Street	Plain	Suffolk	MA	02130
Anne M Lynch Homes (Old		South			
Colony)	265 East 9th Street	Boston	Suffolk	MA	02127
Alice Taylor	260 Ruggles Street	Roxbury	Suffolk	MA	02120

		South			
ME McCormack	10 Kemp Street	Boston	Suffolk	MA	02127
Charlestown	55 Bunker Hill Street	Charlestown	Suffolk	MA	02129

Are these properties within your jurisdiction?

As part of this assessment, and due diligence, we are required to request the following information, including, but not limited to the following:

Fire Department for information on the storage, generation, usage, or spillage of hazardous substances, petroleum products, pollutants, or controlled substances, and any other environmental conditions for the property, records of fire inspections for the property, AND copies of any outstanding fire code violations.

Building Department for any copies of Certificates of Occupancy and building permits from the last 10 years (year, type of permit, and owner/applicant), as well as the following information regarding building codes:

- 1. Building code enforced at the time the property was constructed.
- 2. Additional building codes enforced at the property since construction.
- 3. Current building code enforced by the municipality.
- 4. Copies of any outstanding building code violations.

Planning and Zoning a zoning letter to identify if the property has Activity and Use Limitations (AULs), defined as legal or physical restrictions or limitations on the use of, or access to the property; the current zoning classification of the property; AND copies of any outstanding zoning code violations.

Who would be the appropriate contacts to provide all necessary information and documents? Please notify me in advance if the fees for this request are estimated to exceed \$75.

Thank you in advance for your help,

Maggie Castelli (she/her) Administrative Assistant – HUD Services Division AEI Consultants 1525 Hugeunot Road, Suite 202 Midlothian VA, 23113

e. <u>mcastelli@aeiconsultants.com</u> <u>www.aeiconsultants.com</u>





Assessing On-Line

« New search Map

Parcel ID:
Address:
Property Type:
Classification Code:
Lot Size:
Gross Area:
Year Built:
Owner on Saturday, January 1, 2022:

Exempt 0908 (Exempt Ownership / BOS HOUSING AUTHOR) 32,106 sq ft 77,798 sq ft 1982 BOSTON HOUSING AUTHORITY

52 CHAUNCY BOSTON MA 02111

TALBOT AV BOSTON MA 02124

No No

1601530000

Owner's Mailing Address:

Residential Exemption:
Personal Exemption:

Value/Tax

Assessment as of Friday, January 1, 2021, statutory lien date.

 FY2022 Building value:
 \$7,496,700.00

 FY2022 Land Value:
 \$3,053,900.00

 FY2022 Total Assessed Value:
 \$10,550,600.00

FY2022 Tax Rates (per thousand):

- Residential:	\$10.88
- Commercial:	\$24.98

FY2023 Preliminary Tax (Q1 + Q2):

Estimated Tax:	\$0.00
Community Preservation:	\$0.00
Total Tax First Half	\$0.00

Abatements/Exemptions

Applications for Abatements for FY2023 are not yet available online. Applications will become available for download beginning 1/1/2022

This type of parcel is not eligible for a residential or personal exemption.

Current Owner

1 BOSTON HOUSING AUTHORITY

Fiscal Year

Owner information may not reflect any changes submitted to City of Boston Assessing after December 28, 2021.

Value History

Property Type Assessed Value *

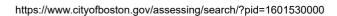
riscal rear	Property Type	Assessed value *
2022	Exempt	\$10,550,600.00
2021	Exempt	\$10,513,800.00
2020	Exempt	\$10,382,400.00
2019	Exempt	\$9,872,000.00
2018	Exempt	\$9,332,000.00
2017	Exempt	\$9,026,000.00
2016	Exempt	\$8,132,500.00
2015	Exempt	\$7,103,000.00
2014	Exempt	\$5,988,500.00
2013	Exempt	\$5,281,000.00
2012	Exempt	\$2,654,000.00
2011	Exempt	\$2,602,000.00
2010	Exempt	\$2,627,500.00
2009	Exempt	\$2,764,500.00
2008	Exempt	\$2,764,500.00
2007	Exempt	\$2,736,000.00
2006	Exempt	\$2,558,000.00
2005	Apartment Building	\$2,266,000.00
2004	Apartment Building	\$2,375,000.00
2003	Apartment Building	\$1,849,000.00
2002	Exempt	\$1,967,500.00
2001	Exempt	\$1,758,000.00
2000	Exempt	\$1,787,500.00
1999	Exempt	\$1,612,000.00
1998	Exempt	\$1,612,000.00
1997	Exempt	\$1,652,500.00
1996	Exempt	\$1,584,000.00
1995	Exempt	\$1,515,500.00
1994	Exempt	\$1,429,500.00
1993	Exempt	\$1,429,500.00
1992	Exempt	\$1,499,500.00
1991	Exempt	\$1,873,500.00
1990	Exempt	\$1,873,500.00
1989	Exempt	\$7,364,500.00
1988	Exempt	\$6,036,500.00
1987	Exempt	\$5,115,500.00
1986	Exempt	\$4,693,000.00
1985	Exempt	\$4,363,000.00

* Actual Billed Assessments

View Quarterly Tax Bill and Payment Information for this parcel for FY2022 and FY2023.

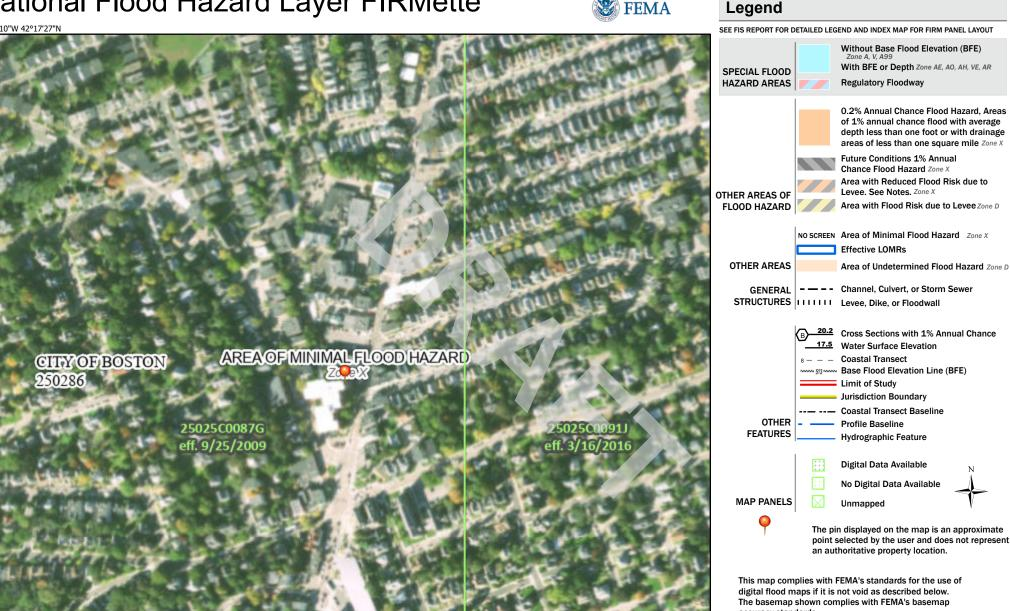
View approved building permits associated with this parcel.

Questions? For CURRENT fiscal year tax bill Questions, contact the Taxpayer Referral & Assistance Center. For PRIOR fiscal year tax payments, interest charges, fees, etc. contact the Collector's office at 617-635-4131.



National Flood Hazard Layer FIRMette





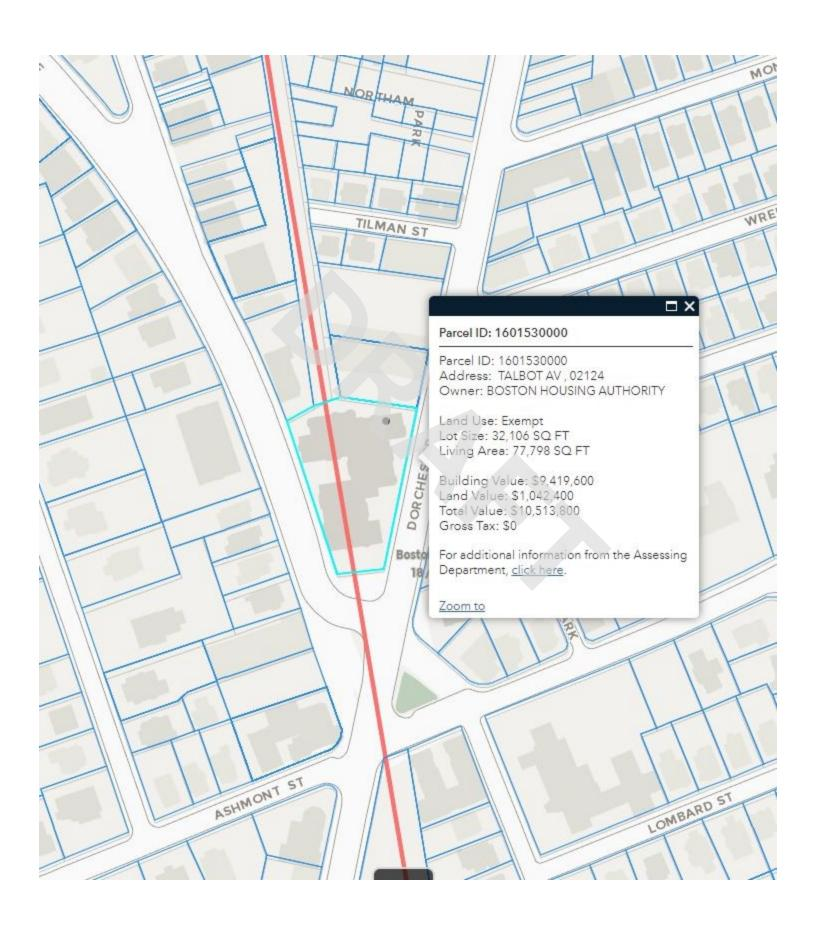
accuracy standards

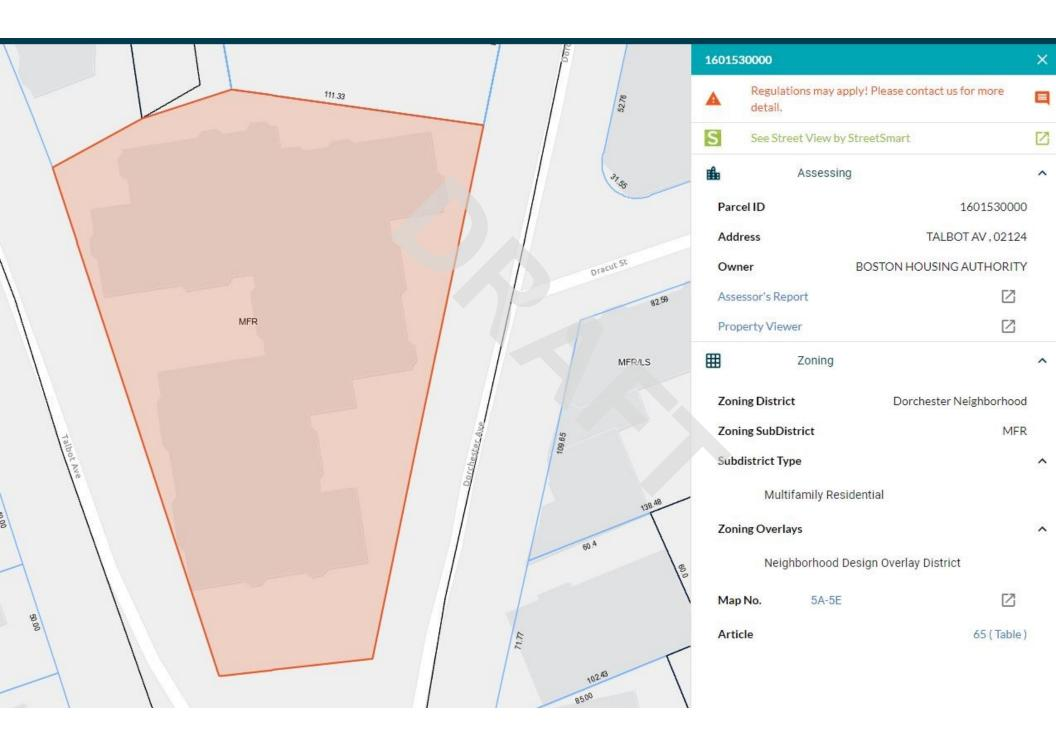
The flood hazard information is derived directly from the authoritative NFHL web services provided by FEMA. This map was exported on 8/15/2022 at 8:46 PM and does not reflect changes or amendments subsequent to this date and time. The NFHL and effective information may change or become superseded by new data over time.

This map image is void if the one or more of the following map elements do not appear: basemap imagery, flood zone labels, legend, scale bar, map creation date, community identifiers, FIRM panel number, and FIRM effective date. Map images for unmapped and unmodernized areas cannot be used for regulatory purposes.

Feet 1:6.000 250 500 1,000 1,500 2.000

Basemap: USGS National Map: Orthoimagery: Data refreshed October, 2020





PEABODY/ENGLEWOOD - 283

)	\
-1	614	613	612	611	610	609	608	607	908	605	604	603
302	601 6	514	² 513	512	511	510	509	508	507	506	505	504
503	502 5	501	422	421	420	419	418	417	416	415	414	413
112	411 4	410	409	408	407	406	405	404	403	402	401	-322
321	320 3	319	318	317	316	315	314	313	312	311	310	309
308	307 3	306	\$305	304	303	302	301	222	221	220	219	218
217	216 2	215	214	213	212	211	210	209	208	207	206	205
204	203/2	202	201	109	108	107	106	105	104	103	102	101
			100	0		111)		i				

569' Hondicapp with

Boston Housing Authority Standard Operating Procedures Developemnt Profile

Development Name & Number	Peabody (283)
Management Office Address	1875 Dorchester Avenue
# of Buildings	1
Building Description	Occupancy 1982; 6- Story brick buildinggs. Concrete masonary unit/brick facing. Ht of bldg is 76 ft. 4, 020 sq. ft of asphalt parking
Building # 1 Address	1875 Dorchester Avenue
Steps to first floor apt.	6+ (But we have 2 elevators) Steps to building / Mgmt Offices - 0
# of Units	103
# of 1-Bdrm	98
# of 2-Bdrm	5
Resident Custodian Unit	PE0609
Maintenance office Address	1875 Dorchester Avenue/Mechanic Rm/5th Fl; JG Shop/4th Fl.
Electrical Systems	
List & Describe	208Y/120 Volt, 90 amps/apt, 600 volt/100
Elevators	
# of Elevators	2
Туре	Hydraulic
Last Upgrade	Unknown
Fige Alarm System Picture	(Lob)
Picture The Property of the Pr	A TERMENTAL AND MAKE THE DATE OF THE PARTY O
Description	Type 1: Connected to BFD/Sprinkler
Location	Unknown
Age	Unknown
Sprinklers:	The state of the s
Description, Location & Age	Boiler Room
Generator Description, Location, Age, What It Operates	
Heating System	
Type of Boilers	Forced Hot Water/Burnham Boilers
Number of Boilers	4
Estimated Age	Unknown Brought from Washington Beech
Fuel	Unknown
Gas Tanks Size	Unknown
Hot water	
Description	Sheild Lochinvar
Location	Boiler Room / 1st Floor
Age	Less than 1 year Warrenty Expires Sept 2011
Water Heaters	
Description	Sheild Lochinvar
Resolution Resolution	Replaced 2014 (Washington St. 1962) Associated the second state of
Туре	17, 200 sq. ft. Membrane
Age	Unknown
Ventilation & Air Conditioning Equipment	The professional and the profession of the profe
System 1: Description, location & age	
Other Significant Equipment & Systems	
List & Describe	Asphalt: 6,100 Sq. Ft.
	Cement: 4,447 Sq. Ft.

Peabody/Englewood

General Information

Address: 1875 Dorchester Ave

Development # 283

Units: 104 (6 Story Building)

Phone # 988-5266 Building Energy Use:

Electric - Power & Lighting

Natural Gas - Heating Hot Water

Domestic Hot Water

Boiler Room Equipment: Hydrotherm Multi Temp

Model # MOP 3081 – Model #S-8 Control

Panel

Serial #103342

Domestic Water Circulators:

(2) (Taco) 115 volts

Community Room A/C Units:

AC# 1 Carrier

Indoor Section Info.

Model #FB4AN F018

Serial #1995A 01807

Volts -208/230

Motor- 1/5 Horsepower

Air Filter: washable

Outdoor Section Info:

Model #38CK B018310

Serial #1195 E 06306

AC# 2 Carrier

Indoor Section Info.

Model #FB4ANF018

Serial #1995 A018000

Volts- 208/230


Motor- 1/5 Horsepower

Air Filter: Washable

Outdoor Section Info:

Model #38CKB018310

Serial #1195E 06305




(2) Sterling Fan Coil Units Provide Heating

Two Elevators (Hydro)


One Emergency Generator:

- Olympian
- > Caterpillar Corp
- Model # 94A 057525
- ➤ Type CD126-G366.4D18CBNNC
- Fuel: #2 Oil
- ➤ Located Inside of Mechanical Room (Next to Boiler Room)



One Fire Pump Fire Alarm System

There is not backflow protection on this system



	Peabody Apartments	Peabody Apartments	Peabody Apartments	Peabody Apartments	Peabody Apartments	Peabody Apartments	Peabody Apartments	Peabody Apartments	Peabody Apartments	Peabody Apartments	Peabody Apartments	Peabody Apartments	Peabody Apartments	Peabody Apartments	Peabody Apartments	Peabody Apartments	Peabody Apartments	Peabody Apartments	Peabody Apartments	Peabody Apartments	Peabody Apartments	Peabody Apartments	Peabody Apartments	Peabody Apartments	Peabody Apartments	Peabody Apartments	Peabody Apartments	Peabody Apartments	Peabody Apartments	Peabody Apartments	Peabody Apartments	Peabody Apartments	Peabody Apartments	Peabody Apartments	Peabody Apartments	Peabody Apartments	Peabody Apartments	Peabody Apartments	Peabody Apartments	Peabody Apartments	Peabody Apartments	Peabody Apartments	Peabody Apartments	Peabody Apartments	Peabody Apartments	Peabody Apartments	Peabody Apartments	Peabody Apartments	Peabody Apartments	Peabody Apartments	Peabody Apartments	Peabody Apartments	Peabody Apartments	DevelopmentName
	Н	м	ь	H	ш	⊢ 1	⊢ 1	- →	4 د	۰ ۲	در د	. р	1	Ľ	1	p i	ب د	- L	<u>.</u>	בן ג	. р	₽	₽	ם	₽ 1	<u>.</u> ⊢	- L	در د	. 12	<u>1</u>	L)	o, .	⊢	, o		1	1	s :	o		s 1	2	s	⊢ ⊢	4 L	Н	2	.s	1	is L		→ F	. 13	BuildingNo
	1875 Dorchester Avenue, Dorchester, MA 02124	1875 Dorchester Avenue, Dorchester, MA 02124				1875 Dorchester Avenue, Dorchester, MA 02124	1875 Dorchester Avenue, Dorchester, MA 02124							Dorchester, MA			1875 Dorchester Avenue Dorchester, MA 02124				1875 Dorchester Avenue, Dorchester, MA 02124		Dorchester Avenue, Dorchester, MA	Dorchester, MA	1875 Dorchester Avenue, Dorchester, MA 02124				1875 Dorchester Avenue, Dorchester, MA 02124			1875 Dorchester Avenue, Dorchester, MA 02124	1875 Dorchester Avenue, Dorchester, MA 02124					1875 Dorchester Avenue, Dorchester, MA 02124						1875 Dorchester Avenue, Dorchester, MA 02124	Dorchester, MA		1875 Dorchester Avenue, Dorchester, MA 02124				1875 Dorchester Avenue, Dorchester, MA 02124			
	1 PE0407	1 PE0406	1 PE0405	1 PE0404	1 PE0403	1 PE0401	1 PE0322	1 PE0321	1 PE0320	1 PE0319	1 PE0318	1 PE0317				1 PE0313	1 PE0311		1 PE0309	1 PE0308	1 PE0307	1 PE0306	1 PE0305	1 PE0304	1 PE0302		1 PE0222	1 PE0221	1 PE0220	1 PE0219	1 PE0218	1 PE0215	1 PE0215	1 PE0214	1 PE0213	1 PE0212		1 PE0209		1 PE0207		1 PE0205	1 PE0204	1 PE0202	1 PE0201	1 PE0109			1 PE0106	1 PE0105	1 PE0103	1 PE0102	1 PE0101	Entrance UnitID
	1875 Dorchester Avenue	1875 Dorchester Avenue	1875 Dorchester Avenue	1875 Dorchester Avenue	1875 Dorchester Avenue	1875 Dorchester Avenue	1875 Dorchester Avenue	1875 Dorchester Avenue	1875 Dorchester Avenue	1875 Dorchester Avenue	1875 Dorchester Avenue	1875 Dorchester Avenue	1875 Dorchester Avenue	1875 Dorchester Avenue	1875 Dorchester Avenue	1875 Dorchester Avenue	1875 Dorchester Avenue	1875 Dorchester Avenue	1875 Dorchester Avenue	1875 Dorchester Avenue	1875 Dorchester Avenue	1875 Dorchester Avenue	1875 Dorchester Avenue	1875 Dorchester Avenue	1875 Dorchester Avenue	1875 Dorchester Avenue	1875 Dorchester Avenue	1875 Dorchester Avenue	1875 Dorchester Avenue	1875 Dorchester Avenue	1875 Dorchester Avenue	1875 Dorchester Avenue	1875 Dorchester Avenue	1875 Dorchester Avenue	1875 Dorchester Avenue	1875 Dorchester Avenue	1875 Dorchester Avenue	1875 Dorchester Avenue	1875 Dorchester Avenue	1875 Dorchester Avenue	1875 Dorchester Avenue	1875 Dorchester Avenue	1875 Dorchester Avenue	1875 Dorchester Avenue	1875 Dorchester Avenue	1875 Dorchester Avenue	1875 Dorchester Avenue	1875 Dorchester Avenue	1875 Dorchester Avenue	1875 Dorchester Avenue	1875 Dorchester Avenue	1875 Dorchester Avenue	1875 Dorchester Avenue	Street
					e 402										374	313	311	310 1	309 - (2)	308				1 303 1							Ja 218 1				213 1		DE 211	209	208 1			ue 205 1							ue 106 1				101	Apt Bedroom
110)2	Occupied	Occupied	Occupied	Occupied	Occupied	Occupied	Occupied	Occupied	Occupied	Occupied	Occupied	Occupied	Occupied	Occupied	Occupied		UFAS Occupied	Occupied	SPEC Occupied	Occupied	Occupied	Occupied	Occupied	Occupied	Occupied	Occupied	Occupied	Q-Work Pen	Occupied	Occupied	Occupied	Occupied	Occupied	Occupied	UFAS Occupied	Occupied	Occupied	UFAS Occupied		Occupied	Occupied	Occupied	Occupied	Occupied	Occupied	Occupied	Occupied	Occupied	Occupied	Occupied	Occupied	Occupied	A-Agency /	WCUnit UnitStatus
1796 CE-CE	112	\																										Q-Work Pending-No Offers																									A-Agency / Non-dwelling	
かれなって	0	0 (0	0	0	0	0	0	0	0	0 (0 0	0 0	0	0	0	0	0	0 (0 (0	0	0	0	0	۵	0 (0 0	0	0	0	0	0 (0 0	0 0	0	0	0	0 (o c	0	0	0	0 (0 (o c	0	0	0	0	Þ	StatusCode
CHAS C	0	0 0	-	, p	0 0	0 1	0 1	0 1	0 1	0 1	0 1	0 1	0 0	2 1	0 0	0 1	0 1	0 1	0 1	0 1	0 0	0 0	D C	0 0	0 1	0 1	0 1	1 0	0	0 0	0 0	0 1	0 1	0 1	0 0	0 0	0 0	0 1	0 1	0 1	0 0	2 12	0 1	0 1	0 1	0 1	0 1	0 0	0 0	0 1	0 1		0	Vacant Occupied
	д	- L	۰ ۲	٠ ٢	ц	1 -2	1	ם	1	1	+ 1	⊢ ,	→ -	· μ	, 12	1	1 1	1	ı	⊢ 1	₽ ₩	ــ د	بر د	ь	1	1	1	⊢ 1	₽ ₽	٠,,	. 1	₽	Þ	1	- -	ע ג	ч Ъ	ъ	ь	1	F	۰ ۲	1	1	ц	1 1	→ ⊢	در د	. р	, p.s.	1	1	0	ProgramUnit

Peabody Apartments	Peabody Apartments	Peabody Apartments	Peabody Apartments	Peabody Apartments	Peabody Apartments	Peabody Apartments	Peabody Apartments	Peabody Apartments	Peabody Apartments	Peabody Apartments	Peabody Apartments	Peabody Apartments	Peabody Apartments	Peabody Apartments	Peabody Apartments	Peabody Apartments	Peabody Apartments	Peabody Apartments	Peabody Apartments	Peabody Apartments	Peabody Apartments	Peabody Apartments	Peabody Apartments	Peabody Apartments	Peabody Apartments	Peabody Apartments	Peabody Apartments	Peabody Apartments	Peabody Apartments	Peabody Apartments	Peabody Apartments	Peabody Apartments	Peabody Apartments	Peabody Apartments	Peabody Apartments	Peabody Apartments	Peabody Apartments	Peabody Apartments	Peabody Apartments	Peabody Apartments	Peabody Apartments	Peabody Apartments
ы	Ь		1	, ы	- μ	H	μ.	1	ь	ч	. н	, н	. ра	-	ч	ч	Н	ч	ч	ц	. μ.	ч	ь	1	ь	1	1	1	1	Þ	1	Ľ	1	1	1	1	1	1	₽	Þ		₩
1875 Dorchester Avenue, Dorchester, MA 02124		18/5 Dorchester Avenue, Dorchester, MA 02124	1875 Dorchester Avenue, Dorchester, MA 02124		1875 Dorchester Avenue, Dorchester, MA 02124		1875 Dorchester Avenue, Dorchester, MA 02124					1875 Dorchester Avenue, Dorchester, MA 02124																														
1 PE0614	1 PE0613	1 PE0612	1 PE0611	1 PE0610	1 PE0609	1 PE0608	1 PE0607	1 PE0606	1 PE0605	1 PE0604	1 PE0603	1 PE0602	1 PE0601	1 PE0514	1 PE0513	1 PE0512	1 PE0511	1 PE0510	1 PE0509	1 PE0508	1 PE0507	1 PE0506	1 PE0505	1 PE0504	1 PE0503	1 PE0502	1 PE0501	1 PE0422	1 PE0421	1 PE0420	1 PE0419	1 PE0418	1 PE0417	1 PE0416	1 PE0415	1 PE0414	1 PE0413	1 PE0412	1 PE0411	1 PE0410	1 PE0409	1 PE0408
1875 Dorchester Avenue	1875 Dorchester Avenue	1875 Dorchester Avenue	1875 Dorchester Avenue	1875 Dorchester Avenue	1875 Dorchester Avenue	1875 Dorchester Avenue	1875 Dorchester Avenue	1875 Dorchester Avenue	1875 Dorchester Avenue	1875 Dorchester Avenue	1875 Dorchester Avenue	1875 Dorchester Avenue	1875 Dorchester Avenue	1875 Dorchester Avenue	1875 Dorchester Avenue	1875 Dorchester Avenue	1875 Dorchester Avenue	1875 Dorchester Avenue	1875 Dorchester Avenue	1875 Dorchester Avenue	1875 Dorchester Avenue	1875 Dorchester Avenue	1875 Dorchester Avenue	1875 Dorchester Avenue	1875 Dorchester Avenue	1875 Dorchester Avenue	1875 Dorchester Avenue	1875 Dorchester Avenue	1875 Dorchester Avenue	1875 Dorchester Avenue	1875 Dorchester Avenue	1875 Dorchester Avenue	1875 Dorchester Avenue	1875 Dorchester Avenue	1875 Dorchester Avenue	1875 Dorchester Avenue	1875 Dorchester Avenue	1875 Dorchester Avenue	1875 Dorchester Avenue	1875 Dorchester Avenue	1875 Dorchester Avenue	1875 Dorchester Avenue
614	613	612	611	610	609	608	607	606	605	604	603	602	601	514	513	512	511	510	509	508	507	506	505	504	503	502	501	422	421	420	419	418	417	416	415	414	413	412	411	410	409	408
1	ı	Þ	1	Н	(2)	ы	1	ы	1	ч	ь	1	1	1	1 UFAS	ב	ы	1	2	Þ	1	ь	ы	12	j-à	1	1	1	1	1	1	-	L	ы	ь	1	1 UFAS	44	1 UFAS	1	2)UFAS	ы
Occupied	Q-Work Pending-No Offers	Occupied	Occupied	Occupied	E-Employee Occupied	Occupied	Occupied	Occupied	Occupied	Occupied	Occupied	Occupied	Occupied	Occupied	Occupied	Occupied	Occupied	Occupied	Occupied	Occupied	Occupied	Occupied	Occupied	Occupied	Occupied	Occupied	Occupied	Occupied	Occupied	Occupied	Occupied	Occupied	Occupied	Occupied	Occupied	Occupied	Occupied	Occupied	Occupied	Occupied	Occupied	Occupied
Э ,	0	0	0	0	m	0	0	0	0	0	0	0	0	0	0	0	0	0	0	0	0	0	0	0	0	0	0 (0	0 (0 (0 (D (o (Э (0 (0	0	0	0	0	0	0
D 1	1	0	0	0	0	0	0	0	0	0	0	0	0	0	0	0	0	0	0	0	0	0	0	0	0	0	0 (0	0 (0 (0 0	0 0	0 0	o (0 (0	0	0	0	0	0	0
٠ ,	0	1	} →3	1	0	ъ	Ы	1	₽	1	₽	1	1	1	Ľ	1	1	1	1	ъ	₽	ы	ь	1	⊢ 1	⊢ 1	ı ⊢	⊢ 1	- ∆ 1	٠,	4 د	٠,	٠,	٠,	۰,	-	1	-	↦	Ľ	ы	1
٠,	4	щ	1	<u></u>	0	L)		1	₽	1	1	₽.	₽	-	1	⊢	ъ	1	1	₽	₽	1	1	<u> </u>	⊢ ,	۰,	٠,	۰.	4 د	4 د			- L	٠,	٠,	I	→ 1	1	1	1	1	⊢

BOILER CERTIFICATES

The Commonwealth of Massachusetts Department of Fire Services One State Rd., Stow, MA 01775-1025 Phone (978) 567-3780 Fax (978) 567-3199

Bill Cai Boston Housing Authority 125A Amory St Fl 2 Boston, MA 02119-1051 SEND PAYMENT TO:
Commonwealth of Massachusetts
Boiler Inspection Program
P.O. Box 417599
Boston, MA 02241-7599

OR VISIT OUR WEBSITE TO PAY ONLINE:

www.mass.gov/boiler-and-pressure-vessel-bpv-safety-program

Payment Notice # 167908

DATE: 05/09/2022

DATE	FEE	DESCRIPTION	LOCATION	AMOUNT
5/3/2022	Certificate - Boiler	MA196233 - Lochinvar - 2018 - External Inspection Requiring Certificate	330 Bowdoin Street	\$50.00
5/3/2022	Certificate - Boiler	MA196234 - Lochinvar - 2017 - External Inspection Requiring Certificate	330 Bowdoin Street	\$50.00
5/3/2022	Certificate - Boiler	MA196235 - Lochinvar - 2017 - External Inspection Requiring Certificate	330 Bowdoin Street	\$50.00
5/3/2022	Certificate - Boiler	MA196236 - Lochinvar - 2018 - External Inspection Requiring Certificate	330 Bowdoin Street	\$50.00
5/3/2022	Certificate - Boiler	MA196237 - Lochinvar - 2018 - External Inspection Requiring Certificate	330 Bowdoin Street	-\$50.00
5/3/2022	Certificate - Boiler	MA196639 - AIC - 2019 - External Inspection Requiring	784 Washington St	\$50.00
5/3/2022	Certificate - Boiler	MA196640 - AIC - 2018 - External Inspection Requiring Certificate	784 Washington St	\$50.00
5/3/2022	Certificate - Boiler	MA196641 - AIC - 2017 - External Inspection Requiring Certificate	784 Washington St	\$50.00
5/3/2022	Certificate - Boiler	MA196642 - Sermeta - 2019 - External Inspection Requiring Certificate	784 Washington St	\$50.00
5/3/2022	Certificate - Boiler	MA196643 - Sermeta - 2019 - External Inspection Requiring Certificate	784 Washington St	\$50.00
5/3/2022	Certificate - Boiler	MA120433 - Burnham - 2003 - External Inspection Requiring Certificate	1875 Dorchester Avenue	\$50.00
5/3/2022	Certificate - Boiler	MA120479A - Burnham - 2003 - External Inspection Requiring Certificate	1875 Dorchester Avenue	\$50.00
5/3/2022	Certificate - Boiler	MA120484 - Burnham - 2003 - External Inspection Requiring Certificate	1875 Dorchester Avenue	\$50.00
5/3/2022	Certificate - Boiler	MA120486 - Burnham - 2003 - External Inspection Requiring Certificate	1875 Dorchester Avenue	\$50.00
5/3/2022	Certificate - Boiler	MA196644 - Sermeta - 2019 - External Inspection Requiring Certificate	1875 Dorchester Avenue	\$50.00
5/3/2022	Certificate - Boiler	MA196645 - Sermeta - 2019 - External Inspection Requiring Certificate	1875 Dorchester Avenue	\$50.00
5/3/2022	Certificate - Boiler	MA180403 - Lochinvar - 2013 - External Inspection Requiring Certificate	21 Ames Way Bldg 6	\$50.00
5/3/2022	Certificate - Boiler	MA180404 - Lochinvar - 2013 - External Inspection Requiring Certificate	21 Ames Way Bldg 6	\$50.00
5/3/2022	Certificate - Boiler	MA196629 - Sermeta - 2018 - External Inspection Requiring Certificate	50 Ames St	\$50.00
5/3/2022	Certificate - Boiler	MA196630 - Sermeta - 2018 - External Inspection Requiring Certificate	50 Ames St	\$50.00
5/3/2022	Certificate - Boiler	MA196631 - Sermeta - 2018 - External Inspection Requiring Certificate	50 Ames St	\$50.00
) 5/3/2022	Certificate - Boiler	MA196632 - Sermeta - 2019 - External Inspection Requiring Certificate	50 Ames St	\$50.00

The Commonwealth of Massachusetts Department of Fire Services One State Rd., Stow, MA 01775-1025

Phone (978) 567-3780 Fax (978) 567-3199

	5/3/2022	Certificate - Boiler	MA196633 - Sermeta - 2019 - External Inspection Requiring Certificate	50 Ames St	\$50.00
	5/3/2022	Certificate - Boiler	MA166747 - Lochinvar - 2010 - External Inspection Requiring Certificate	91 Ames Street	\$50.00
	5/3/2022	Certificate - Boiler	MA166749A - Lochinvar - 2010 - External Inspection Requiring Certificate	91 Ames Street	\$50.00
	5/3/2022	Certificate - Boiler	MA166750 - Lochinvar - 2010 - External Inspection Requiring Certificate	91 Ames Street	\$50.00
	5/3/2022	Certificate - Boiler	MAW054659 - H B Smith - 1984 - External Inspection Requiring Certificate	91 Ames Street	\$50.00
	5/3/2022	Certificate - Boiler	MAW054660 - H B Smith - 1984 - External Inspection Requiring Certificate	91 Ames Street	\$50.00
	5/3/2022	Certificate - Boiler	MAW054661 - H B Smith - 1983 - External Inspection Requiring Certificate	91 Ames Street	\$50.00
	5/3/2022	Certificate - Boller	MA196634 - Sermeta - 2018 - External Inspection Requiring Certificate	172 Westview St	\$50.00
	5/3/2022	Certificate - Boiler	MA196635 - Sermeta - 2018 - External Inspection Requiring Certificate	172 Westview St	\$50.00
	5/3/2022	Certificate - Boiler	MA196636 - Sermeta - 2018 - External Inspection Requiring Certificate	172 Westview St	\$50.00
	5/3/2022	Certificate - Boiler	MA196637 - Sermeta - 2019 - External Inspection Requiring Certificate	172 Westview St	\$50.00
	5/3/2022	Certificate - Boiler	MA196638 - Sermeta - 2019 - External Inspection Requiring Certificate	172 Westview St	\$50.00
	5/3/2022	Certificate - Boiler	MA180405 - Lochinvar - 2013 - External Inspection Requiring Certificate	220 Westview St Bldg 3	\$50.00
	5/3/2022	Certificate - Boiler	MA180406 - Lochinvar - 2013 - External Inspection Requiring Certificate	220 Westview St Bldg 3	\$50.00
	5/3/2022	Certificate - Boiler	MA180407 - Lochinvar - 2013 - External Inspection Requiring Certificate	30 Stratton St Bldg 2	\$50.00
1	5/3/2022	Certificate - Boiler	MA180408 - Lochinvar - 2013 - External Inspection Requiring Certificate	30 Stratton St Bldg 2	\$50.00
	\				

(FOR BOILERS) M.G.L. 146 section 8: No person shall operate or cause to be operated any boiler required by this chapter to be inspected until it has been inspected, and the certificate of inspection required by section twenty-five or twenty-five has been issued and so placed in the engine or boiler room of the plant as to be easily read, or in the case of a portable boiler kept with it and always accessible.

(FOR PRESSURE VESSELS) M.G.L. 146 section 34: No person shall install or use, or cause to be installed or used, any tank or other receptacle for the storing of compressed air at any pressure exceeding 60 pounds per square inch, except when attached to locomotives or street or railway cars or trackless trolley vehicles, or to motor vehicles for use in operating such vehicles or their brakes or body-lifting apparatus unless the owner or user of such tank or other receptacle holds a certificate of inspection issued by the department, certifying that the tank or other receptacle has been duly inspected within the preceding 2 years, or unless the owner or user holds a policy of insurance upon the tank or other receptacle issued by an insurance company authorized to insure air tanks within the commonwealth, together with a certificate of inspection from the

P	_EAS	SE IN	ICLUDE	REMIT	TANCE	FORM	WITH PAY	MENT.
---	------	-------	--------	-------	-------	------	----------	-------

Bldg 2, Boston, MA 02124-2819

OR VISIT OUR WEBSITE TO PAY ONLINE AT:

REMITTANCE FORM

www.mass.gov/boiler-and-pressure-vessel-bpv-safety-program


Payment Email Address:bill.cai@bostonhousing.org	·	
Certificate Email Address: bill.cai@bostonhousing.org	TOTAL DUE:	1,900.00
LOCATION Boston Housing Authority - Franklin Field, 30 Stratton St	CHECK#	

JURISDICTION NUMBER:

MA120433,MA120479A,MA120484,MA120486,MA166747,MA166749A,MA166750,MA180403,MA180404,MA180405,MA180406,MA180407,MA180408,MA196233,MA196234,MA196235,MA196236,MA196237,MA196629,MA196630, MA196631,MA196632,MA196633,MA196634,MA196635,MA196636,MA196637,MA196638,MA196639,MA196640, MA196641,MA196642,MA196643,MA196644,MA196645,MAW054659,MAW054660,MAW054661

167908 Payment Notice #

DATE: 05/09/2022



ELEVATOR CERTIFICATES



The Commonwealth of Massachusetts Division of Professional Licensure Office of Public Safety & Inspections (OPSI) 1000 Washington Street, Suite 710 Boston MA 02118

Certificate For Use of Elevator Chapter 143 General Laws, as amended

Location:

1875 DORCHESTER AVENUE, BOSTON,

02124

Issued On: June 4, 2021

Expires: June 30, 2022

Chapter 143 of the General Law, Section 65 states the elevator inspection certificate shall be posted in a conspicuous place in or near the cab or car of such elevator.

Capacity (lbs): 2500

Speed (fpm): 125

State ID#: 1-P-3196

Inspection #: INS-421169

Lafa R. D'Emilia

Layla R. D'Emilia Commissioner

IN CASE OF ACCIDENT NOTIFY (508) 820-1444 AT ONCE.
REPORT UNSAFE CONDITIONS TO BUILDING MANAGER (OWNER)



The Commonwealth of Massachusetts

Division of Occupational Licensure
Office of Public Safety & Inspections (OPSI)
1000 Washington Street, Suite 710
Boston MA 02118
Certificate For Use of Elevator

Location:

1875 DORCHESTER AVENUE, BOSTON

02124

90 Days From: 3/14/2022

Expires: .in 90 days from Issue Date. Prepare elevator for Re-Inspection in 90 days from above Issue Date. Chapter 143, General Laws, As Amended. Chapter 143 of the General Law, Section 65 status the (elevator inspection) cartificate shall be posted in a conspicuous place in or near the cabor car of such elevator.

Capacity (lbs): 2500

Speed (fpm): 125

State ID#: 1-P-3197

Inspection #: INS-477969

Layla K. D'Emilia

Layle R. D'Emilie Commissioner

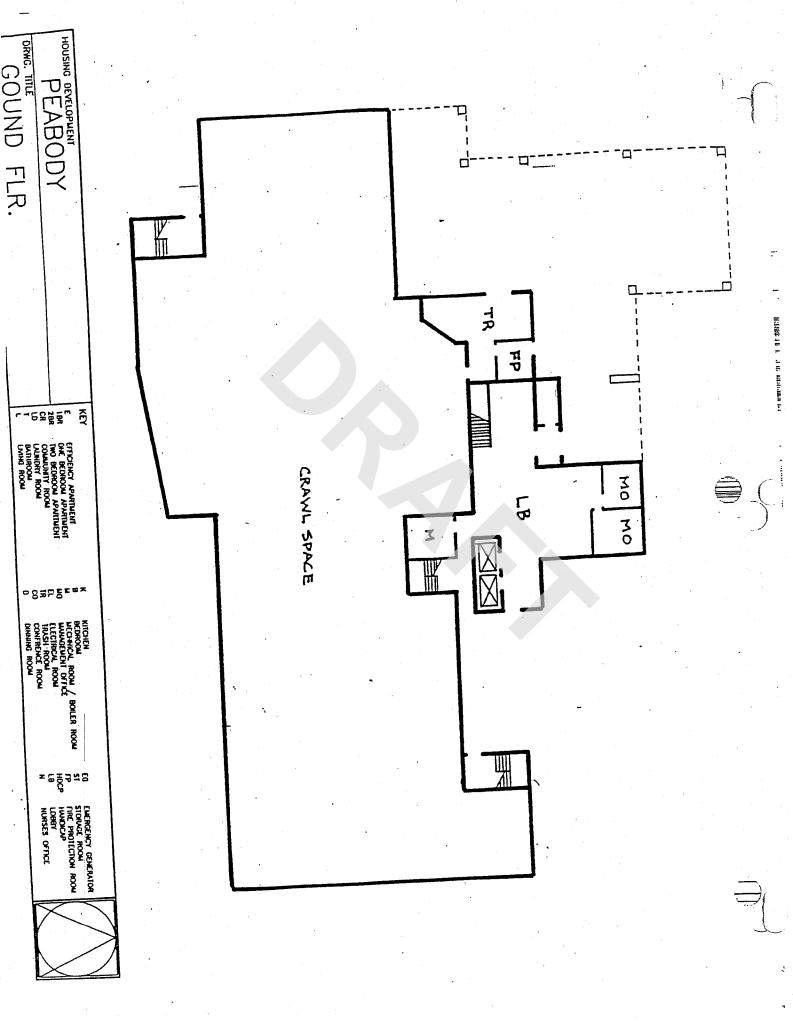
IN CASE OF ACCIDENT NOTIFY (508) 820-1444 AT ONCE.
REPORT UNSAFE CONDITIONS TO BUILDING MANAGER / OWNER

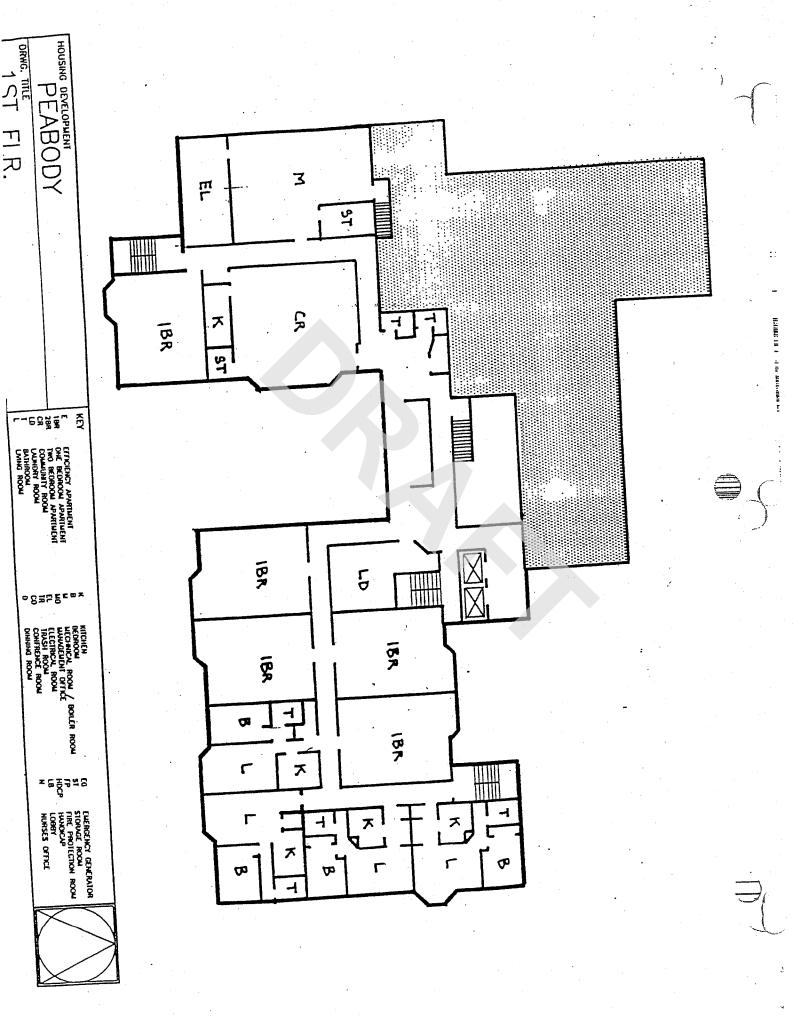
GENERATOR CERTIFICATE

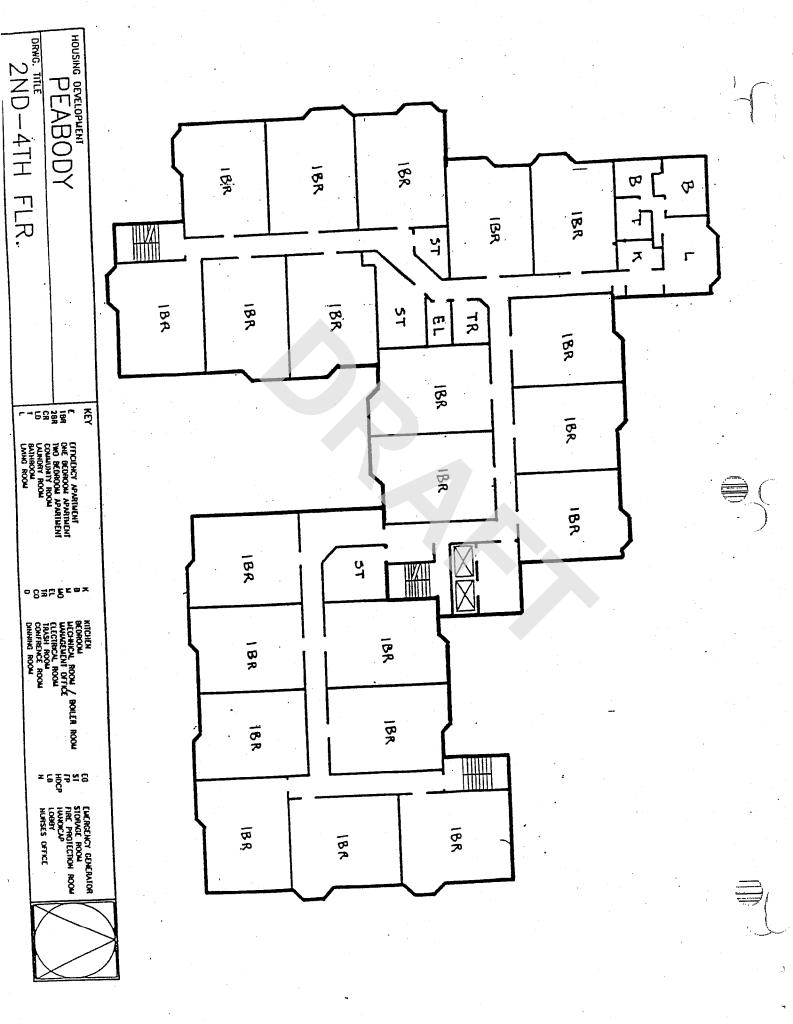
Boston Housing Authority Standard Operating Procedures Service Records Binder

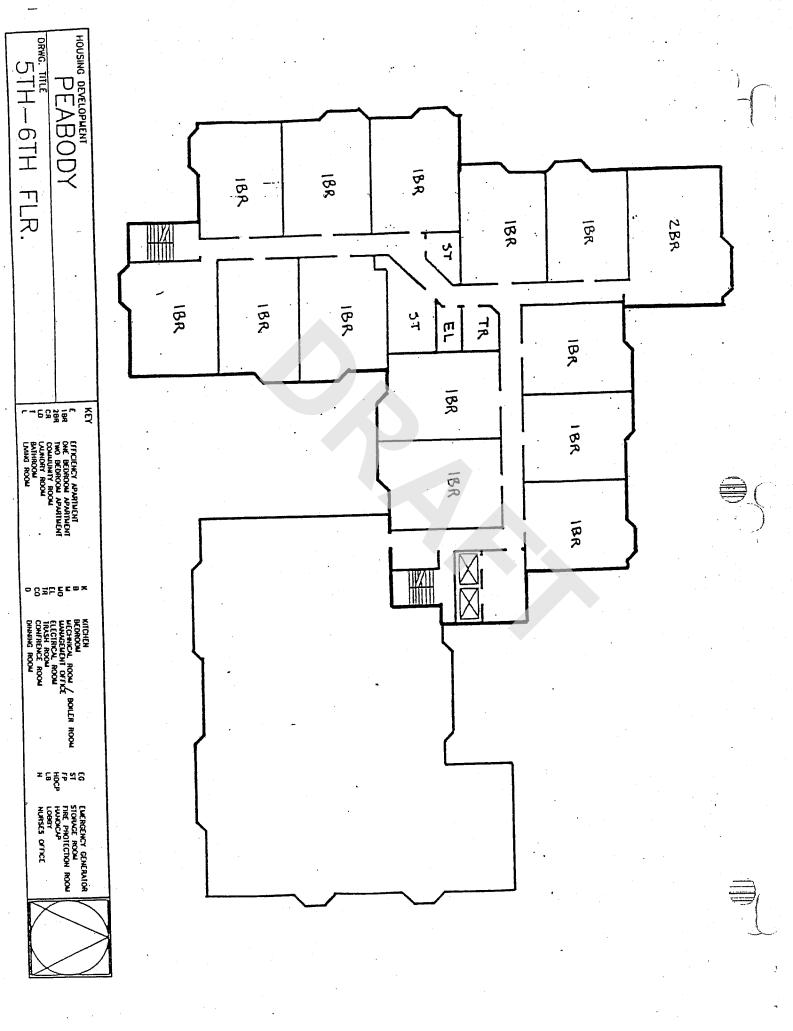
EMERGENCY GENERATOR INSPECTION & SERVICE REPORT

To be Performed Quarterly by Service Contractor Peabody Day: __TUESDAY Time: ___10AM__ **DEVELOPMENT NAME** LOCATION: ____1875 Dorchester Ava_ CHECK **ACTIVITY** Service/clean air filter(s) as required. Perform air inlet restriction test. Check coolant level, condition of coolant, protection rating and perform pressure test. Inspect/adjust hoses, belts, and linkages. Diesel engines: Inspect injection system and fuel lines. Gas/LP engines: Inspect complete ignition system, check timing replace points, condenser and spark plugs. Check engine heater operation. Inspect fuel system including piping, solenoid valve and transfer pump where applicable Check battery charger operation and charge rate. Check battery electrolyte levels and specific gravity, clean terminals as needed spray terminals with corrosion proof solvent. Check all engine and generator shutdown and alarm systems Adjust output voltage and frequency as required Confirm proper operation of engine instrumentation. After notifying BHA's representative and receiving authorization operate transfer switch(es) and confirm proper operation of all timers and accessories. Inspect transfer switch main contacts Instruct BHA personnel on the operation and routine inspection of the equipment Replace lube oil annually Replace lube oil filter(s) annually. 8 Replace coolant filter(s) annually Operate unit under available connected load for duration required to evaluate operation of :0 system, with approval of BHA's representative annually. Prepare report of each service visit to be signed by BHA's representative with a copy in the maintenance log book to be left with the unit. Serviced by: MGR Date: Ull121 Comments: rwice:Report template and tinserch into your Development Profile and Systems Inventory Binder. Inser Reports in your Service Records:Binder.









SPRINKLER TEST AND INSPECTION REPORT

Annual Sprinkler

09/09/2021

Property

BHA - 20 Elderly - Peabody

Englewood

1875 Dorchester Avenue

Boston, MA

132 Brookside Avenue Boston, MA 02130

Ph: 617-522-6650 Fax: 617-522-9021

Conducted by: Steve Verlicco

Inspection Ref: 200000013097

Print Date:

9/30/2021

Signatures									147,389		
Inspector - Printed	In	spector - Sigr	nature	D:	ate Comple	eted	I state th	at the information	on on this for	m is correct at th I that all equipme	e nt
Steve Verlicco				· .]	9/9/21	ľ	Itacted at	t this time was le	ett in operatio	onal condition up	on
		AT	<u> </u>				Campion	511 G. 3115 1116 P. 1			_
ATS on fire pump controll	er not wired t	to generator.									,
No guard on shaft on fire	pump.										
FIRE pump needs new pa	cking, packin	ıg glands, pack	ing bolts.								
Test and drain on 6th floo									· i		
									•		
Jockey pump not working								4	the increased	an and tost of the	
Witness - Printed	. v	Vitness - Signa	ature		ate Comple	etea	life safe	tv svstem and al	ine inspecti Il valves hav	on and test of the e been left in the	
AETNA FIRE ALARM			•				open po	siuon.			••
					Age Control	ſ.					
Notifications:					sedik.						
To Be Notified	Te	esting Time		Phone Te	st			Contac	t / Operato	or 	
_	Start Time	10/15/20								· · · · · · · · · · · · · · · · · · ·	
Alarm Co	End Time:	10/15/20									
	Start Time	10/15/20									
Alarm Co	End Time:										
		10/13/20									
Equipment Summary								0		Faller	
		Site	Inspect	ed		able t spect		Servio Repai		Failed	1
Description	<u> </u>	Otr	Qty	%		ty	%	Qty	%	Qty	%
		Qty	Qly	/0	9	icy [//		1		
Sprinkler Flow Test		4	- 1	100.0%		ol	0.0%	0	0.0%	0	0.0%
Main drain Sprinkler Pump		1		100.078		<u> </u>	0.070	-			
OS&Y		1	1	100.0%		o	0.0%	0	0.0%	1	100.0%
Sprinkler Valve					i i						
OS&Y		11	11	100.0%		0	0.0%	0			
Butterfly		7	7	100.0%		0	0.0%	0	0.0%	0	0.0%
Sprinkler WaterFlow							T.	e partie de la compa	100		
Device		8	8	100.0%	1	0	0.0%	0	0.0%	0	0.0%

Print Date:

9/30/2021

Page 1 of 9

Annual Sprinkler

09/09/2021

Property: BHA - 20 Elderly - Peabody Englewood



132 Brookside Avenue Boston, MA 02130

Ph: 617-522-6650 Fax: 617-522-9021

Inspection Ref:

200000013097

Pump. OS&Y 6" Image: Control of the c	Fire Pump Elec	inc Maintenance Pump										1		
MA Circuit breakers passed trip test? Yes Electrical connections secure? NA Motor baseings grassed? Yes Control and power winings calibrated? Yes Lectron and droub treaker exercised? Yes Lectron and droub treaker exercised? Yes Bendings calibrated? Yes Lectron and power winings (ght?) Yes Lectron and power winings (ght?) Yes Lectron and power winings (ght?) Yes More, panels and droub treaker exercised? NA Circuit breakers appear clean? NA Boxes, panels and cabinets on electrical systems of seasons and electrical systems operated? NA Circuit breakers appear clean? Yes Pump test run by dischering through hose stream. No Pump test run by dischering through by-pass flow meter directly returned to pump section. Plow resulting laken by flow meter. Yes No-flow (churn) test run for 30 min? Yes No-flow (churn) test run for 30 min? Yes No-flow (churn) test run for 30 min? Yes Automatic trainers or other visible abnormalities observed during no-flow test? Yes Automatic trainers exich test: Free from abnormalities in trotting device test: Low auction treating devi	NA	Changed pump bearing lub	rication?		Yes	Shaft	end play acce	ptable?						
Yes Electrical connections secure? NA Motor bearings greased? Yes Isolation switch and circuit breaker exercised? Yes Isolation switch and circuit breaker exercised? Yes Automatic transfer switch test: After termination of simulated power failure at motor failured spower failure at dimotor reconnect to the name powers. Yes Automatic transfer switch test: After termination of simulated power failure at dimotor reconnect to the name powers. Yes Automatic transfer switch test: After termination of simulated power failure at dimotor reconnect to the name powers. Yes Maintenance (resource) Yes Automatic transfer switch test: After termination of simulated power failure at dimotor reconnect to the name powers. Yes Automatic transfer switch test: After termination of simulated power failure at dimotor reconnect to the name powers. Yes Automatic transfer switch test: After termination of simulated power failure at dimotor reconnect to the name powers. Yes Automatic transfer switch test: After termination of simulated power failure at dimotor reconnect to the name powers. Yes Automatic transfer switch test: After termination of simulated power failure at dimotor reconnect to the name powers. Yes Automatic transfer switch test: After termination of simulated power failure at dimotor reconnect to the name powers. Yes Automatic transfer switch test: After termination of simulated power failure at dimotor reconnect to the name powers. Yes Automatic transfer switch test: Connection made to administ power source? Yes Automatic transfer switch test: Connection made to administ power source? Yes Automatic transfer switch test: Connection made to administ power source? Yes Automatic transfer switch test: Connection made to administed power failure at dimotor reconnect to the name power source? Yes Static Resid Static Secure of a gray of the static power source and the p	Yes	Pump coupling alignment a	cceptable?		NA						lrive a	nd		
NA Motor bearings greased? Yes Isoletion avoiton and circuit breaker exercised? Yes Isoletion avoiton and circuit breaker exercised? NA Boxes, panels and cabinets on electrical systems cleared? NA Boxes, panels and cabinets on electrical systems cleared? NA Boxes, panels and cabinets on electrical systems cleared? NA Boxes, panels and cabinets on electrical systems cleared? NA Boxes, panels and cabinets on electrical systems cleared? NA Boxes, panels and cabinets on electrical systems cleared? NA Boxes, panels and cabinets on electrical systems created? NA Boxes, panels and cabinets on electrical systems created? Yes Circuit breakers appear clear? Yes Pump test run by discharge through by-pass flow mater to drain or suction reservoir. Flow readings taken by flow mater to drain or suction reservoir. Flow readings taken by flow mater to drain or suction reservoir. Flow readings taken by flow mater to drain or suction reservoir. Flow readings taken by flow mater to drain or suction reservoir. Flow readings taken by flow mater to drain or suction reservoir. Flow readings taken by flow mater to drain or suction reservoir. Flow readings taken by flow mater to drain or suction reservoir. Flow readings taken by flow mater to drain or suction reservoir. Flow readings taken by flow mater to drain or suction reservoir. Flow readings taken by flow mater to drain or suction reservoir. Flow readings taken by flow mater to drain or suction reservoir. Flow readings taken by flow mater to drain or suction reservoir. Flow readings taken by flow mater to drain or suction reservoir. Flow readings taken by flow mater to drain or suction reservoir. Flow readings taken by flow mater to drain or suction reservoir. Flow readings taken by flow mater to drain or suction reservoir. Flow readings taken by flow mater to drain or suction reservoir. Flow readings taken by flow mater to drain or suction reservoir. Flow readings taken by flow mater to drain or suction flow suction flow flow flow flow flow flow flow flow	NA.	Circuit breakers passed trip	test?	•	Yes	,		starting	means	opera	ted w	ithout		
Yes Bedetion switch and circuit breaker exercised? Yes Electrical system free of wire chaffing? Yes Boxes, parels and cabinets on electrical systems cheaned? NA Circuit breakers appear clean? Yes Pump test run by discharge of flow through nose atreams. No Pump test run by discharge through by-pass flow mater directly returned to pump suction. Flow readings were taken at such hose atreams. Flow readings were taken at such hose atreams. No Pump test run by discharge through by-pass flow mater directly returned to pump suction. Flow readings laken by flow mater. Yes No-drow (churn) test nu for 30 min? Yes Obesieved during no-flow test? Yes Obesieved during no-flow test? Yes Automatic transfer switch test: Pres from abnormatities in throtting device test: Free from abnormatities in throtting action? Yes Automatic transfer switch test: Prower failure simulated during peak flow? Yes Automatic transfer switch test: Prower failure simulated during peak flow? Yes Automatic transfer switch test: After termination of aimulated power sources? Yes Automatic transfer switch test: Connection Flowed System Connection Flowed Connection Flowed Valve Trype Size Secured Pressure (psi) Time Results Comparable to Restrict Pressure (psi) Time Results To Pressure (psi) Time Results To Pressure (psi) Time Results To Pressure (psi) Time Results To Pressure (psi) Time Results To Pressure (psi) Time Results To Pressure (psi)	Yes	Electrical connections secu	re?		NA	Press	ure switch set	tings cali	brated	?				
Yes Electrical system free of whe chaffing? NA Boxes, panels and cabinets on electrical systems cheaned? NA Boxes, panels and cabinets on electrical systems cheaned? NA Boxes, panels and cabinets on electrical systems cheaned? Circuit breakers appear clean? Yes Pump test run by discharge of flow through hose atreams. Flow readings were taken at such hose atreams. Flow readings were taken at such hose atreams. Flow readings were taken at such hose atreams. Flow readings taken by flow meter. No Pump test run by discharge through by-pass flow meter to drain or auditon reservoir. Flow readings taken by flow meter. Yes No-flow (chum) test run for 30 min? Yes No siarm indicators or other visible abnormalities observed during no-flow test? Yes Automatic transfer switch test: Flow from abnormalities in throtting device test: Free from abnormalities in return to full flow? Yes Automatic transfer switch test: After termination of aimulated power failure did motor reconnect to the normal power source? Yes Automatic transfer switch test: Correction made to afternate power source? Yes All alarms operated? Flow first test and the second of the properation of the properated of the properation of the proper	NA	Motor bearings greased?			Yes	Contr	ol and power v	virings ti	ght?					
NA Boxes, pends and cabinets on electrical systems desired?	Yes	Isolation switch and circuit	breaker exercised?		NA	Circui	t breakers app	ear clea	n?					
Clicuit breakers appear clean?	Yes	Electrical system free of will	re chafing?		Yes	Manu	al starting mea	ans on el	ectrica	i syste	ms o	perate	: ?	
Yes Pump test run by discharge of flow through hose streams. Flow readings were taken at each hose streams. Flow readings were taken at each hose streams. Flow readings were taken at each hose streams. No Pump test run by discharge through by-pass flow meter down more directly returned to pump suction. Flow readings taken by flow meter. No Pump test run by discharge through by-pass flow meter down meter down meter to drain or suction reservoir. Flow readings taken by flow meter. No Pump test run by discharge through by-pass flow meter down meter down meter to drain or suction reservoir. Flow readings taken by flow meter. No Allow meter. Yes No alarm indicators or other visible abnormalities observed during no-flow test? Yes Low suction throttling device test. Low suction pressure readings acceptable? Yes Automatic transfer switch test: Pree from abnormalities in throttling action? Yes Automatic transfer switch test: Pree from abnormalities in throttling action? Yes Automatic transfer switch test: After termination of simulated during pask flow? No Automatic transfer switch test: Connection made to alternate power source? Yes All alarms operated? Flows Test: System Connection Flowed Connection Flowed Outlet Size Static Resid Static Resid Static Restore prior test Sprinkler Room Valve Type Size Secured Outlet Size S	NA		s on electrical systems		NA	Isolati	on switch and	circuit b	reaker	exerci	sed?			
Yes Pump test run by discharge of flow through nose streams. Flow readings were taken at each hose stream. No Pump test run by discharge through by-pass flow meter to drain or suction reservoir. Flow readings taken by flow meter directly returned to pump suction. Flow readings taken by flow meter. Yes No-flow (chum) test run for 30 min? Yes No-flow (chum) test run for 30 min? Yes No alarm indicators or other visible abnormalities observed during no-flow test? Yes Low suction throttling device test. Free from abnormalities in throttling device test. Free from abnormalities in throttling action? Yes Automatic transfer switch test. Power failure simulated during peak flow? Yes Automatic transfer switch test. After termination of simulated power failure did motor reconnect to the normal power sources? Yes All alarms operated? Flow flest: System Connection Flowed Outlet Size Sprinkler Room Main drain Yes Secured Main drain OS&Y 6" Pump Room OS&Y 6" Pump Room Pump test run by discharge through by-pass flow meter to drain or suction reservoir. Flow readings taken by flow meter. Yes All drain or suction reservoir. Flow readings taken by flow meter. Yes Circulation relief valve and pressure relief valve operated properly during all flow tests? Low suction throttling device test. Free from abnormalities in return to full flow? All alarms operated properly during all flow tests? No Automatic transfer switch test: Connection made to alternate power source? Not wired to generated rrom panel Yes Static Resid Static Restore prior test for the normal power source? System Connection Flowed Outlet Size System Connection Flowed Outlet Size Secured 90 0 0 0 9 90 0 0 90 0 90 0 90 0 90 0	NA.	Circuit breakers appear cle	an?											
streams. Flow readings were taken at each hose stream. No Pump test run by discharge through by-pass flow meter directly returned to pump suction. Flow readings taken by flow meter. Yes No-flow (churn) test run for 30 min? Yes No alarm indicators or other visible abnormalities observed during no-flow test? Yes Low suction throttling device test. Free from abnormalities in throttling device test. Low suction pressure simulated? Yes Automatic transfer switch test: Power failure simulated during peak flow? Yes Automatic transfer switch test: After termination of simulated power failure did motor reconnect to the normal power source? Yes Automatic transfer switch test: After termination of simulated power failure did motor reconnect to the normal power source? Yes All alarms operated? Flow Fost. System Connection Flowed Size Pressure (psi) Time Results comparable to prior test Sprinkler Room Main drain 2" 80 75 80 0 Yes Valve Inspection List. Location OS&Y 6" Inspection Maint. Valve Type Size Secured 99 90 00 90 90 90 90 90 90 90 90 90 90	Fire Pump Elec	tric Flow Test Pump												
Stream. No Pump test run by discharge through by-pass flow metar directly returned to pump suction. Flow readings taken by flow meter. Yes No-flow (churn) test run for 30 min? Yes No-flow (churn) test run for 30 min? Yes No alarm indicators or other visible abnormalities observed during no-flow test? Yes Low suction throttling device test: Low suction throttling device test: Free from abnormalities in throttling action? Yes Automatic transfer switch test: Power failure simulated during peak flow? Yes Automatic transfer switch test: Power failure simulated during peak flow? Yes Automatic transfer switch test: After termination of simulated power failure did motor reconnect to the normal power source? Yes All alarms operated? Flow: Test System Connection Flowed Outlet Size Static Resid Static Resid property and the static comparable to prior test Valve Inspection: Est Location Valve Type Size Secured By U By	Yes				No									
No Pump test run by discharge through by-pass flow mater directly returned to pump suction. Flow readings taken by flow meter. Yes No-law (churn) test run for 30 min? Yes No alarm indicators or other visible abnormalities observed during no-flow test? Yes Low suction throttling device test: Free from abnormalities in return to full flow? Yes Automatic transfer switch test: After termination of simulated power failure did motor reconnect to the normal power source? Yes All alarms operated? From Took System Connection Flowed Outlet Size System Connection Flowed Outlet Size Static Resid Static Resid static Restormal power source? All alarms operated? From Took Results Organizable to prior test Inspection Maint. Valve Type Size Secured OS&Y 6° Inspection Maint. Inspection Maint. Pump Room OS&Y 6° Inspection Maint.			ere taken at each hose					eservoir.	Flow	readin	gs tak	en by		l
directly returned to pump suction. Flow readings taken by flow meter. Yes No-flow (churn) test run for 30 min? Yes No alarm indicators or other visible abnormalities observed during no-flow test? Yes Low suction throttling device test. Low suction pressure simulated? Yes Low suction throttling device test. Low suction pressure simulated? Yes Automatic transfer switch test. Power failure simulated during peak flow? Yes Automatic transfer switch test. Power failure simulated during peak flow? Yes Automatic transfer switch test. After termination of simulated power failure did motor reconnect to the normal power source? Yes All alarms operated? Flow FGS! Flow Test: Connection Flowed Outlet Size Static Resid Static Resid comparable to prior test Valve Inspection List Inspection Maint. Valve Type Size Secured 88 up 80 gray 90 gray 9	No		through by-pass flow meter		Yes			adinas a	ccental	ole?				
Yes No-flow (chum) test run for 30 min? Yes No alarm indicators or other visible abnormalities observed during no-flow test? Yes Low suction throttling device test: Low suction pressure simulated? Yes Automatic transfer switch test: Power failure simulated during peak flow? Yes Automatic transfer switch test: Power failure simulated during peak flow? Yes Automatic transfer switch test: After termination of simulated power failure did motor reconnect to the normal power source? Yes All alarms operated? Flow Test: System Connection Flowed Connection Flowed Outlet Size Sprinkler Room Main drain Yes Secured Pressure (psi) Time Results comparable to prior test To Restrict Resid Static Resid Static Resid Static Reside Static Residence S	No	directly returned to pump s			195	,,,,,,,,,,,,,,,,,,,,,,,,,,,,,,,,,,,,,,,	io production							
observed during no-flow test? Yes Low suction throttling device test: Free from abnormalities in throttling action? Yes Automatic transfer switch test: Power failure simulated during peak flow? Automatic transfer switch test: Power failure simulated during peak flow? Yes Automatic transfer switch test: Power failure simulated during peak flow? Yes Automatic transfer switch test: After termination of simulated power failure did motor reconnect to the normal power source? Yes All alarms operated? Flow Test* System Connection Flowed Outlet Size Pressure (psi) Time Results To Restore prior test Sprinkler Room Main drain 2" 80 75 80 0 Yes Valve Inspection Est Location OS&Y 6" In Inspection Maint. Pump Room OS&Y 6" In Inspection In Inspection Maint. Pump Room OS&Y 6" In Inspection Inspection In Inspection In Inspection Inspecti	Yes	•	30 min?		Yes						f valve	e		
abnormalities in throttling action? Automatic transfer switch test: Power failure simulated during peak flow? Automatic transfer switch test: Power failure simulated during peak flow? Yes Automatic transfer switch test: Power failure simulated during peak flow? Yes Automatic transfer switch test: After termination of simulated power failure did motor reconnect to the normal power source? Yes All alarm conditions simulated? Flow Test: System Connection Flowed Size Static Resid Static Resort Comparable to prior test Sprinkler Room Main drain 2" 80 75 80 0 Yes Valve Inspection List Location Valve Type Size Secured 99 80 0 99 99 0 0 99 10 10 11 11 11 11 11 11 11 11 11 11 11	Yes				NA			g device	test: L	ue wa.	ction	pressu	re	
during peak flow? Yes Automatic transfer switch test: After termination of simulated power failure did motor reconnect to the normal power source? Yes All alarm conditions simulated? Time Results comparable to prior test. Yes Static Resid Static Restore prior test. Yes Valve Timpection: List Valve Type Size Secured 98 9 9 9 9 9 9 9 9 9 9 9 9 9 9 9 9 9 9	Yes				Yes			-		ree fro	om			
Yes Automatic transfer switch test: After termination of simulated power failure did motor reconnect to the normal power source? Yes All slarm conditions simulated? Flow Test System Connection Flowed Outlet Size Static Resid Static Reside Static Restore Sprinkler Room Main drain 2" 80 75 80 0 Yes Valve Inspection Bist Location Valve Type Size Secured OS&Y 6" In	Yes	Automatic transfer switch to	est: Power failure simulated		No				st: Con	nectio	n mad	le to		- 1
Automatic transfer switch test: After termination of simulated power failure did motor reconnect to the normal power source? Yes All alarms operated? Flow Test System Connection Flowed Size Static Resid Static Comparable to prior test Sprinkler Room Main drain 2" 80 75 80 0 Yes Valve Inspection List Location Valve Type Size Secured Page 4 G)	during peak flow?			Mark makes									- 1
simulated power failure did motor reconnect to the normal power source? Flow Test System Connection Flowed Connection Flowed Connection Flowed Outlet Size Static Resid Static Restore Sprinkler Rcom Main drain 2" 80 75 80 0 Yes Valve Inspection: List Location Valve Type Size Secured Inspection Maint. Pump Pump Room OS&Y 6" I I I I I I I I I I I I I I I I I I	1	Automotic transfer avritals to	anti Affantamaination of				_		. 40					ı
Yes	res	simulated power failure did		·	res	Mi die	am conducts	Simulate	iu r		i i			
System Connection Flowed Outlet Size Pressure (psi) Time To Results comparable to prior test	Yes	· .												- 1
System Connection Flowed Size Static Resid Static Restore comparable to prior test Sprinkler Room Main drain 2" 80 75 80 0 Yes Valve Inspection: List Valve Type Size Secured Part of Secure	Flow Test													
Sprinkler Room Main drain 2" 80 75 80 0 Yes Valve Inspection List Valve Type Size Secured Page 1 1 1 1 1 1 1 1 1 1 1 1 1 1 1 1 1 1 1		System	Connection Flower	7	Outlet	F	ressure (ps	i)						
Valve Inspection List		System	Connection i tower	u	Size	Static	Resid	Statio	R		1.			
Valve Type Size Secured Size Size Secured Size Secured Size Secured Size Size Secured Size	Sprinkler Room		Main drain		2"	80	75	80		0		Y	'es	
Valve Type Size Secured Size Size Secured Size Secured Size Secured Size Secured Size Size Secured Size Size Size Size Size Size Size Size Size	Valve Inspecti	on List	7. 7. de 1.											
Pump Pump Room OS&Y 6" Image: Control of the c									Insp	ectior	1	<u> </u>	/laint	
Pump Room OS&Y 6" Image: Control of the control of t	Location					Size	Secured	Leakade	Open	Accessible	Signs	Exercised	# of Turns	Lubricated
Pump Room OS&Y 6" Image: Control of the control of t	Pumm	A FREE WEST LEAD												
				0	S&Y									
Pump Room OS&Y 6"	Pump Room			0	S&Y	6"								
	Pump Room			0	S&Y	6"								

Annual Sprinkler 09/09/2021

Property: BHA - 20 Elderly - Peabody Englewood



132 Brookside Avenue Boston, MA 02130

Ph: 617-522-6650

Inspection Ref:

200000013097

Valve Inspection List												
							l	nspe	ction		Ma	aint.
Location			Valve Type		Size	Secured	Leakage	Open	Accessible	Signs	Exercised	# of lurns Lubricated
Riser Control			21.22									
Stair 3			Butterfly	y i	4"	Supervised	Ok	Ok	Ok	Ok	Ok 1	IO Ok
Stair 2			Butterfly	y	4"	Supervised	Ok	Ok	Ok	Ok	Ok 1	12 Ok
Stair 1		2.0	Butterfi	y	4"	Supervised	Ok	Ok	·Ok	Ok	Ok 1	12 Ok
1st Floor	100000000000000000000000000000000000000		i Militari	3 ,		15 (5)	1					
			OS&Y		3"	Supervised	Ok	Ok	Ok	Ok	Ok 1	8 Ok
Ground Flaer			40 V									1 H
			OS&Y		2"	Supervised	Ok	Ok	Ok	Ok	Ok 1	12 Ok
Ok - Passes Inspection S	- Serviced on sit	e X - Requires Servi	ce NA - Not A	pplicab	le							
Waterflow Device List						greations.						
Device Type	Zone/ Address	Location/Desc	cription		Manufa	icturer Model Eq	uip ID)		Time To Alarm (Secs)	Physical	Functional
Main Flow										Apple 1		
Device		Sprinkler Room								Pass	Ok	Ok
6th Floor			1,344									
Device		Trash Room			***************************************		er Stange de Primer	min discount ***		Pass	Ok	Ok
5th Floor			1321									
Device		Trash Room		· · · · · · · · · · · · · · · · · · ·			tono del locazione			Pass	Ok	Ok
4th Floor										1		
Device		Trash Room			Shall of the Park		0110101111012	SERVICE STREET	acenteman:	Pass	Ok	Ok
3rd Floor											1	1
Device		Trash Room								Pass	Ok	Ok
2nd Floor									ı			_
Device		Trash Room	a complete and a comp							Pass	Ok	Ok
1st Floor									ī		1	
Device										Pass	Ok	Ok
Ground Floor										D.	La	Ta
Device	L	l								Pass	Ok	Ok

Annual Sprinkler

09/09/2021

Property: BHA - 20 Elderly - Peabody Englewood



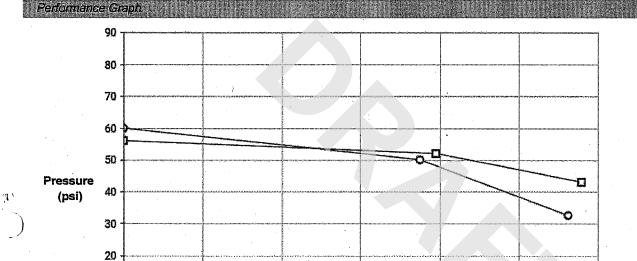
132 Brookside Avenue Boston, MA 02130

> Ph: 617-522-6650 Fax: 617-522-9021

Inspection Ref:

200000013097

PUMPD Tes	a Point with St	ream Detait			
Flow (me	easured)	Pr	essure (measur	ed)	Speed
% Rated	Flow	Net	Suction	Discharge	(rpm)
Churn	0	56	80	136	1,795
105%	790	52	78	130	1,773
155%	1,159	43	77	120	1,780



400



200

☐ = Measured

10

0

Flow (gpm)

600

- Required Curve - Measured

800

1000

1200

Print Date:

9/30/2021

Page 7 of 9

Annual Sprinkler

09/09/2021 Property:

BHA - 20 Elderly - Peabody Englewood



132 Brookside Avenue Boston, MA 02130

> Ph: 617-522-6650 Fax: 617-522-9021

Inspection Ref:

200000013097

Deficiency / Recommendations Summary

These items were deficient and do not meet the requirements of the applicable code at the time of the inspection. Items marked Recommendation are not required by the applicable code but are opportunities to improve the Life Safety of the property.

Signatures Inspection

Steve Verlicco

I state that the information on this form is correct at the time and place of my inspection, and that all equipment tested at this time was left in operational condition upon completion of this inspection except as noted.

ATS on fire pump controller not wired to generator.

No guard on shaft on fire pump.

FIRE pump needs new packing, packing glands, packing boits.

Test and drain on 6th floor leaking during test.

Jockey pump not working and very corroded. Price has been sent for new pump and controller.

Pipe Inspection

No

Free of mechanical damage and not leaking?

6th floor drain leaks when testing

NFPA 25-2002 5.2.2.1 Pipe and fittings shall be in good condition and free of mechanical damage, leakage, corrosion, and misalignment.

Fire Pump Electric Flow Test Pump Pump Room Patterson Pump GS8Y81 PT 54:4 LG Pump Room

No

Automatic transfer switch test: Connection made to alternate power source?

Not wired to generator from panel

NFPA 25-2002 8.3.3.4(1,2,3,4) For installations having an automatic transfer switch, the following test shall be performed to ensure that the overcurrent protective devices (i.e., fuses or circuit breakers) do not open. Normal power failure shall be simulated while the pump is delivering peak power output to cause connection of the pump motor to the alternate power source. The pump's peak power output shall be restored (if necessary). The simulated normal power failure condition then shall be removed, which, after a time delay, shall cause the reconnection of the pump motor to the normal power source.

Print Date: 9/30/2021

FIRE ALARM REPORT

System Corrective Actions

Presented To

Boston Housing Authority

For

Peabody Apartments

1875 Dorchester Ave Dorchester, Massachusetts 02124 United States

This site has been inspected and tested in compliance with applicable standards.

Completed Wednesday, March 09, 2022

Test Session: 1st Quarter Fire Test 3/9/22

ACCEPTED BY

Boston Housing Authority 125A Amory Street Boston, Massachusetts 02119 United States **TESTED BY**

Patrick Naughton Jr Aetna Fire Alarm Service Co Inc 13 Clover Street Dorchester, MA 02122 United States



Inspection Summary

Building Information

PROPERTY

Peabody Apartments

ADDRESS

1875 Dorchester Ave

PHONE

CITY/STATE/ZIP

Dorchester, Massachusetts 02124

MOBILE

CONTACT

COUNTRY

United States

EMAIL

Inspector Information

COMPANY

Aetna Fire Alarm Service Co Inc

CONTACT

LICENSE NUMBER

Patrick Naughton Jr

ADDRESS

13 Clover Street

Dorchester, MA 02122

PHONE

+1 508-686-0514

COUNTRY

United States

EMAIL

patrickwnaughton@gmail.com

Certification

ACCEPTED BY

03/09/2022

.

Building Representative

TESTED BY

03/09/2022

Patrick Naughton Jr

Technician

Open Corrective Action & Solution Summary

The following 7 corrective action(s) remain open following the system inspection, testing or maintenance activities

The following 7 corrective action(s) remains	ain open following the syst	em inspection, testing or maintenance activities
EQUIPMENT TYPE	ADDRESS	DESCRIPTION
	105	HALLWAY APRIMNES12
Heat Detector	Created By:	Clarence Bates
	Creation Date:	09/15/2021
	Corrective Action:	No access
	Proposed Solution:	
	Manufacturer:	
	Model:	
Smake Detector	464	HALLWAY APRIMIT 502
	Created By:	Clarence Bates
	Creation Date:	09/15/2021
	Corrective Action:	No access
	Proposed Solution:	
*	Manufacturer:	
	Model:	
•		
Smoke Detector	465	EDROOM APRIMIT 512
	Created By:	Clarence Bates
	Creation Date:	09/15/2021
	Corrective Action:	No access
	Proposed Solution:	
	Manufacturer:	
	Model:	
		HALEN AY APRIMIT 105
\ Heat Detector	89	
	Created By:	Clarence Bates 09/15/2021
	Creation Date: Corrective Action:	No access
	Proposed Solution:	
	Manufacturer:	
	Model:	
Smoke Detector	432	FALEWAY APRIMNT 405
	Created By:	Clarence Bates
	Creation Date:	09/15/2021
	Corrective Action:	No access
	Proposed Solution:	
	Manufacturer:	
	Model:	
	6534	
Smoke Detector	433	BEDROOM APRIMNT 405
	Created By:	Clarence Bates
	Creation Date:	09/15/2021 No access
	Corrective Action:	NO access
	Proposed Solution: Manufacturer:	
	Model:	
	37	HALLWAY APARTMENT 213
Heat Detector		Patrick Naughton Jr
	Created By: Creation Date:	03/09/2022
	Corrective Action:	heat detector painted
	Proposed Solution:	
	N. A. mary of the section was are	

Manufacturer: Model:

Resolved Corrective Action & Solution Summary

The following 3 corrective action(s) were resolved during the system inspection, testing or maintenance activities

EQUIPMENT TYPE	ADDRESS	DESCRIPTION
Smoke Detector	331	HALLWAY APARTMENT 210.
	Created By:	Sean Baril
	Creation Date:	06/09/2021
	Corrective Action:	Smoke 210
	Resolution:	replaced
	Resolved By:	Patrick Naughton Jr
	Resolved On:	03/09/2022
	Manufacturer:	
	Model:	

Smoke Detector	332 · E	BEDROOM APAREMENT 210
	Created By:	Sean Baril
•	Creation Date:	06/09/2021
	Corrective Action:	Smoke 210
	Resolution:	replaced
	Resolved By:	Patrick Naughton Jr
	Resolved On:	03/09/2022
	Manufacturer:	
	Model:	

Heat Detector	39	HALLW APARTMENT 210	
	Created By:	Sean Baril	
$\mathcal{F}_{i} = \{ i \in \mathcal{F}_{i} \mid i \in \mathcal{F}_{i} \mid i \in \mathcal{F}_{i} \} $	Creation Date:	06/09/2021	
•	Corrective Action:	Heat 210	
	Resolution:	replaced	
1	Resolved By:	Patrick Naughton Jr	
,	Resolved On:	03/09/2022	
	Manufacturer:		
	Model:		

T_{57. o r}ŕ-282-3888 Fax 617-282-5369 hrfo@Aetnafirealarm.com

		Duranta Processing Ant - Englewood	-							ļ 	
Address:		Dorchester Ave		-	Box No.:	13-344 (in l	(in lobby)			_	
City: Boston			State: MA		atriot #	5404	617-318-115/	115/, 61/-318-1158	9-11-00		
H E	3030		Panel Loc	Panel Location: MAIN LOBBY	Y						
		Design of Daylor	1810	2ndQ	3rdQ	4thQ	Sprinkler	Elevator t	testing qtr	ADDRESS	SS
Device	AUUKESS	Date Of Inspection:		6/12/2020 CB/CC	9/14/20PGSB	12/22/20 sbcq 10/15/20 CC		6-25-20 JBMB			
Panel			D	D	T			CILENT			
loms/Strobes			silent	silent	4th il talled		CEN	OIL LIVE			
Batteries		12v 18ah 2x 100 new 4/19	Ð	D	10			Q C			
Batteries		ster 2	p	0	70		7	S S			
Batteries		2nd fl booster 2x 7ah new 6/19	P	P	ד			QX.			
Batteries		3rd fl booster 2x 7ah new 6/19	P	8	70			S			
Batteries		4th fl booster 2x 7ah new 11/16	р	ס	P			CK.			
Batteries			0	D	P			2 2			
Batteries		6th fi booster 2x 7ah new 8/17	D	p	*10			CK	3	-	_
Smoke(Photo)	L1D1	LOBBY VESTIBULE		p				ס	4		2
Smoke(Photo)	L1D2	GROUND ELEVATOR LOBBY							2	_	S1
Smoke(Photo)	L1D5	IN STAIR #2		0		5			4	-	တ
Smoke(Photo)	L1D6	ELEV MACHINE ROOM				7				_	7
Sup T(Photo)	L1D7	APARTMENT 106 BEUROOM	3 6							_	8
Sup T(Photo)	L1D8	APAKIMENI 100 IMEEWAT	7	ס					2	1	9
Smoke(Photo)	בוטפ	1ST ELOOB HALLWAY BY APT 106		6					2	_	10
SIIIOKE(FIIOIO)	1 1010	APARTMENT 104 BEDROOM	D						_	1	3 13
Heat	11019	APARTMENT 106 HALLWAY	p							Τ	3 5
Sup T(Photo)	L1D13	APARTMENT 108 BEDROOM	D						<u>.</u>	٠-	<u> </u>
Sup T(Photo)	L1D14	APARTMENT 108 HALLWAY	D						٠.	۸ -	35
Sup T(Photo)	L1D15	APARTMENT 104 HALLWAY	D						_ 	-	16
Heat	L1D16	APARTMENT 104 HALLWAY	P						2	T	17
Smoke(Photo)	L1D17	1ST FLOOR BY APARTMENT 109		P						-	18
Heat	L1D18	APARTMENT 108 HALLWAY	Р						<u>.</u>	1	19
Sup T(Photo)	L1D19	APARTMENT 109 HALLWAY	Р								20
Sup T(Photo)	L1D20	APARTMENT 109 BEDROOM	р							_	21
Heat	L1D21	APARTMENT 109 HALLWAY	D							_	22
Heat	L1D22	APARTMNET 107 HALLWAY	0								23
Sup T(Photo)	L1D23	APARTMENT 107 HALLWAY	D								24
Sup T(Photo)	L1D24	APARTMENT 107 BEDROOM	C				-		-3	_	25
Sup T(Photo)	L1D25	APARTMENT 105 BEDROOM	0							_	26
Sup T(Photo)	L1D26			3						2 1	27
Smoke(Photo)	L1D27	1SI FLOOR HALLWAY DI AFT 100	5	7						1	28
Heat	L1D28	APARTMTNE 105 HALLWAY	0			-					

Tel: o17-282-3888 Fax 617-282-5369 Info@Aetnafirealarm.com

35 36 37 38	1 1 2									July 1. 1
35 36 37	1 2	1		_	_		0	HALLWAY APARTMENT 212	L2D38	Sun T(Photo)
36	-						0	BEDROOM APARTMENT 214	L2D37	Sup T(Photo)
35	1 2						Р	HALLWAY APARTMENT 213	L2D36	leat
	1 2						p	HALLWAY APARTMENT 213	L2D35	Sup T(Photo)
34	1 2						D	BEDROOM APARTMTNE 213	L2D34	Sup T(Photo)
33	2 2					p		2nd FL HALLWAY BY APARTMENT 214	L2D33	Smoke(Photo)
32	4 2	ס						2ND FLOOR ELEVATOR LOBBY	L2D32	Smoke(Photo)
31	2 2					р		2nd FL BY STAIR#2 HALLWAY	L2D31	Smoke(Photo)
30	2 2					q		2nd FL BY STAIR 2 HALLWAY	L2D30	Smoke(Photo)
29	1 2			,			О	BEDROOM APARTMENT 215	L2D29	Sup T(Photo)
28	1 2						O	HALLWAY APARTMENT 215	L2D28	Sup T(Photo)
27	1 2						D	HALLWAY APARTMENT 215	L2D27	leat
26	2 2					p		2nd FL HALL BY APARTMENT 215	L2D26	Smoke(Photo)
25	2 2					p		2nd FL BY STAIR#2 STORAGE	L2D25	Smoke(Photo)
24	1 2						Р	BEDROOM APARTMENT 216	L2D24	Sup T(Photo)
23	1 2						0	HALLWAY APARTMENT 216	L2D23	Sup T(Photo)
22	1 2						Р	HALLWAY APARTMENT 216	L2D22	leat
21	1 2						p	HALLWAY APARTMENT 217	L2D21	leat
20	2 2					p		2nd FL HALLWAY BY APARTMENT 216	L2D20	Smoke(Photo)
19	1 2						Q	HALLWAY APARTMENT 217	L2D19	Sup T(Photo)
18	1 2						Р	BEDROOM APARTMENT 217	L2D18 ·	Sup T(Photo)
17	1 2						O	BEDROOM APARTMENT 219	L2D17	Sup T(Photo)
16	1 2						ō	HALLWAY APARTMENT 219	L2D16	Sup T(Photo)
15	1 2						P	HALLWAY APARTMENT 219	L2D15	leat
14	1 2						p	HALLWAY APARTMENT 218	L2D14	leat
3	1 2						Б	HALLWAY APARTMENT 218	L2D13	Sup T(Photo)
12	1 2						D	BEDROOM APARTMENT 220	L2D12	Sup T(Photo)
=======================================	1 2						σ	HALLWAY APARTMENT 220	L2D11	Sup T(Photo)
10	1 2						P	HALLWAY APARTMENT 220	L2D10	leat
9	2 2	-				p		2nd FL HALLWAY BY APARTMENT 221	L2D9	6moke(Photo)
8	1 2						p	HALLWAY APARTMENT 221	L2D8	leat
7	1 .2						ρ	HALLWAY APARTMENT 221	L2D7	Sup T(Photo)
6	1 2						Б	BEDROOM APARTMENT 221	L2D6	Sup T(Photo)
5	1 2						D	BEDROOM APARTMENT 218	L2D5	Sup T(Photo)
		вмв	ö		9/14/20PGSB	6/12/2020 CB/CC		Date Of Inspection: 3/11/20		
ADDRESS	testing qtr ADI	Elevator test	Sprinkler	4thQ	3rdQ	2ndQ		Component or Location of Device	ADDRESS	Device
					-		21.00		0000	Jaconii I vonici
						Panel Location: MAIN LOBBY	Panel Loca		3030	8
	158	3-1157, 617-318-1158	617-318-1157.	- 1	*		State: MA			City: Boston
			(in lobby)	13-344 (i	Box No.:			1875 Dorchester Ave		\ddress:
		-				_		BHA - Peabody Apt - Englewood		roperty:

Tel: 517-282-3888 Fax 617-282-5369 Info@Aetnafirealarm.com

		Dookody Ant			-						
Address:		1875 Dorchester Ave			Box No ·	13-344 (ir	(in lobby)				
City: Boston			State: MA		#	- 1.	617-318-1157	R-1157 617-3	617-318-1158		
	3030		Panel Loc	Panel Location: MAIN LOBBY							
Pavice	ADDRESS	Component or Location of Device	Š	35.00	3			1			
		te Of Inspection:		6/12/2020 CB/CC	9/14/20PGSB		12/22/20 sbcd 10/15/20 CC	6-25-20 JRMR	nh Runean	ADDINE OF	00
Smoke(Photo)	L2D75	2nd FL HALLWAY BY APARTMENT 201		D					2	2	75
leat	L2D76	HALLWAY APARTMENT 203	p						_	7	76
Sup T(Photo)	L2D77	HALLWAY APARTMENT 203	p								7
Sup T(Photo)	L2D78	BEDROOM APARTMENT 203	σ			4				2	78
Sup T(Photo)	L2D79	HALLWAY APARTMENT 201	o								79
Sup T(Photo)	L2D80	BEDROOM APARTMENT 201	ס			/				2	8
leat	L2D81	HALLWAY APARTMENT 201	0							2	22
Sup T(Photo)	L2D82	HALLWAY APARTMENT 322	p							2	82
Sup T(Photo)	L2D83	BEDROOM APARTMENT 321	þ							2	83
Sup T(Photo)	L2D84	HALLWAY APARTMENT 321	D						_	2	84
leat	L2D85	HALLWAY APARTMENT 321	Q						-		85
Sup T(Photo)	L2D86	HALLWAY APARTMENT 320	q								86
Sup T(Photo)	L2D87	BEDROOM APARTMENT 320	p		-				1		87
leat	L2D88	HALLWAY APARTMENT 320	D						_	\neg	88
Smoke(Photo)	L2D89	3rd FL HALLWAY BY APARTMENT 321		D					2		89
Sup T(Photo)	L2D90	BEDROOM APARTMENT 318	p						_		8
Sup T(Photo)	L2D91	HALLWAY APARTMENT 318	D							\neg	92
leat	L2D92	HALLWAY APARTMENT 318	p						-1		92
Sup T(Photo)	L2D93	HALLWAY APARTMENT 319	O						_		93
Sup T(Photo)	L2D94	BEDROOM APARTMENT 319	p				******		-	2	94
leat	L2D95	HALLWAY APARTMENT 319	p						_	2	95
Sup T(Photo)	L2D96	BEDROOM APARTMENT 317	p						_	2	96
Sup T(Photo)	L2D97		Þ								97
leat	L2D98	HALLWAY APARTMENT 317	p						1	2	98
smoke(Photo)	L2D99	3rd FL HALLWAY BY APARTMENT 316		0					2		99
leat	L2D100		D							2	100
Sup T(Photo)	L2D101	HALLWAY APARTMENT 316	ס						_	2	101
Sup T(Photo)	L2D102	BEDROOM APARTMENT 316	ס						-1	2	1 02
imoke(Photo)	L2D103	STORAGE BY STAIR #2				0			4	2	3
imoke(Photo)	L2D104	3rd FL HALLWAY BY APARTMENT 315		q					2		104
leat	L2D105	HALLWAY APARTMENT 315	0						_		1 05
Sup T(Photo)	L2D106	HALLWAY APARTMENT 315	р					,	_	2	106
Sup T(Photo)	L2D107		Р						1	2	107
moke(Photo)	L2D108	3rd FL HALL BY ST-2 AFTER FIRE DOOR		p					2	2	108
6moke(Photo)	L2D109	3rd FL BY STAIR #2 HALLWAY		р					2	2	109

Tel. → 1 1-282-3888 Fax 617-282-5369 Info@Aetnafirealarm.com

1875 Dorchester Ave State: MA												- C
BTS Doordester Ave	54	Г	3				p			HALLWAY APARTMNT 420		Sup T(Photo)
BITA - Tead-OLY ALL - ELHIBERTON State MA DOX NO. 13.344 (fin lobby) BTTO DOT DOT DOT DOT DOT DOT DOT DOT DOT	53		3				Р			HALLWAY APARTMNT 421		Heat
BITS Dorchester Ave	52		3				Р			HALLWAY APARTMNT 421		Sup T(Photo)
BITA - PERMANUL/NAY - PARTIMENT 307 1875 DOICHOSSIEF AND 1875	51		3				р			BEDROOM APARTMNT 421		Sup T(Photo)
1876 Dorchester Ave State, MA Box No.: 13-344 (In lobby) 1876 Dorchester Ave State, MA Part Box No.: 13-344 (In lobby) 1876 Dorchester Ave Part Location: MAIN LOBBY Part Rodot Part Part	50		4			Б				HALLWAY BY APARTMNT 422		Smoke(Photo)
1876 Dorchester Ave	49	Т	3				D			HALLWAY APARTMNT 422		Heat
1876 Dorchester Ave	48	1	သ				D			HALLWAY APARTMNT 422		Sup T(Photo)
1875 Dorchester Ave	47	Τ	3				р			BEDROOM APARTMNT 422		Sup T(Photo)
1876 Dorchester Ave	46		-1						Р	BEDROOM APARTMNT 312	L3D46	Sup T(Photo)
BITAL TREBUTONY_PAIL ELIJIEMOOL State, MA Box No.: 13.344 (in lobby) Box No.: 13.344 (in lobby)	45	T							p	HALLWAY APARTMNT 312	L3D45	Sup T(Photo)
DIFFA - readiouy Alt - Enilylewood State: MA Box No.: 13.344 (In lobby) Box No.: 13.34 (In lo	4	_							p	HALLWAY APARTMNT 312	L3D44	Heat
DIFA - readiby Aut	43								р	BEDROOM APARTMNT 311	L3D43	Sup T(Photo)
BITA - PedILODY AUT - Eligientous State: MA Box No.: 13-344 (In lobby) State: MA State: MA Box No.: 13-344 (In lobby) State: MA Sta	42								Р	HALLWAY APARTMNT 311	L3D42	Sup T(Photo)
BITR's - Peditudy Apt - Peditudy Apt State: MA Box No.: 13-344 (in lobby)	4	T							Р	HALLWAY APARTMNT 311	L3D41	l eat
BPIA - PREJUDY PAIL EINJEWOOL BOX NO.: 13-344 (In lobby) BOX NO.: 13-345 (In lobby)	\$	1	2					О		3rd FL HALLWAY BY APARTMENT 312	L3D40	Smoke(Photo)
BITS Dorchester Ave State: MA Datriot # 5404 (in lobby) Elevator Elevator Esting qtr ADDRESS	3	1	<u></u>						p	HALLWAY APARTMNT 310	L3D39	leat
BITS Dirichester Ave State: MA Datriot # 5404 (in lobby) Elevator Elevator Esting qtr ADDRES	3 8	T							O	HALLWAY APARIMNI 310	L3D38	Sup T(Photo)
BITA - PERIODLY PLI: EINEWOOD State: MA BOX NO.: 13-344 (In lobby) BOX NO.: 13-34	3 4	T							D	BEDROOM APARIMNI 310	L3D37	Sup T(Photo)
BITIA - PREJIDUTY PLIT - Eligibrotorial Box NO.: 13-344 (in lobby) 1875 Dorchester Ave State: MA patriot # 5404 617-318-1158	37	Ť							C	DALLARA ALAN INICAL 300	LaDa6	Heat
1875 Dorchester Ave State: MA Dorchester Ave State: MA Dorchester Ave Dorches	36								סס	HALLWAY ADAPTMENT 300	L3D39	Sup (Photo)
BTTA - Predationy PNI: Eligiewood Box No.: 13-344 (In lobby) Box No.: 13-34 (In lobby) Bo	35	ω							7	BEDDOOM ADARTMENT 300		T(Photo)
BITA - Pedatody Api. = Eligiewood Box No.: 13.344 (In lobby) Box No.: 13.344 (In lo	34	ယ	_						D	HALLWAY APARTMENT 309	1 3D34	Sup T(Photo)
BTIA - PERIOUNY-PUT - EINJIENWOOD 1875 Dorchester Ave State: MA Partiot # 5404 617-318-1158	జ	<u> </u>							p	SMALL BEDROOM APARTMENT 309	L3D33	Sup T(Photo)
1875 Dorchester Ave State: MA Box No.: 13-344 (In lobby) State: MA Pathiot # 5404 617-318-1157, 617-318-1158	32	သ	_						p	BEDROOM APARTMENT 308	L3D32	Sup T(Photo)
BITAL - PREMOUV AUI - EII, New State: MA Dattiot # 5404 617-318-1158	3	Т	_						D	HALLWAY APARTMENT 308	L3D31	Sup T(Photo)
BITA - Peduouy Apit - Englewood State: MA State: MA Datriot # 5404 617-318-1158	30								О	HALLWAY APARTMENT 308	L3D30	leat
1875 Dorchester Ave State: MA Patriot # 5404 617-318-1157, 617-318-1158 Patriot # 5404 Patr	29	Т	2					D		3rd FL HALLWAY BY APARTMENT 309	L3D29	Smoke(Photo)
1875 Dorchester Ave State: MA Partiot # 5404 (in lobby) Family Partiot # 5404 (in lobby) Family Partiot # 5404 (in lobby) Family	28	Т	_						O	BEDROOM APARTMENT 307	L3D28	Sup T(Photo)
1875 Dorchester Ave	27	1	_		-				D	HALLWAY APARTMENT 307	L3D27	Sup T(Photo)
1875 Dorchester Ave State: MA Docation: MAIN LOBBY Patriot # 5404 (in lobby) Fig. 17-318-1158 Fig. 1875 Fig. 1	26	\top							σ	HALLWAY APARTMENT 307	L3D26	leat
State: MA	25	1	2					D		3rd FI HALLWAY BY APARTMENT 307	L2D25	Smoke(Photo)
1875 Dorchester Ave State: MA Box No.: 13-344 (in lobby) 1875 Dorchester Ave State: MA Datriot # 5404 617-318-1158	24	T	2					В		3rd FL TRASH ROOM BY APARTMENT 307	L3D24	moke(Photo)
1875 Dorchester Ave	23	1	2					p		3rd FL ELECTRIC ROOM BY TRASH ROOM	L3D23	moke(Photo)
1875 Dorchester Ave State: MA Box No.: 13-344 (in lobby) 1375 Dorchester Ave State: MA patriot # 5404 617-318-1158	22		_						O	BEDROOM APARTMENT 306	L3D22	Sup T(Photo)
1875 Dorchester Ave State: MA Box No.: 13-344 (in lobby) 1375 Dorchester Ave State: MA patriot # 5404 617-318-1157, 617-318-1158 1475 Dorchester Ave State: MA patriot # 5404 617-318-1157, 617-318-1158 1475 Dorchester Ave Panel Location: MAIN LOBBY Panel Location: MAIN LOB	21	ω	_						D	HALLWAY APARTMENT 306	L3D21	Sup T(Photo)
1875 Dorchester Ave State: MA Patriot # 5404 (in lobby)	20	3	_						О		L3D20	leat
1875 Dorchester Ave State: MA Datriot # 5404 Sprinkler Elevator testing qtr				6-25-20 JBMB		12/22/20 sbcq	9/14/20PGSB	6/12/2020 CB/CC	: 3/11/20	Date Of Inspection		
1875 Dorchester Ave State: MA patriot # 5404 (in lobby) Panel Location: MAIN LOBBY	C.C.	AUUK	esting qu			4thQ	(2ndQ	1stQ	Component or Location of Devi	ADDRESS)evice
1875 Dorchester Ave State: MA patriot # 5404 Panel Location: MAIN LOBBY	5											
Box No.: 13-344 (in lobb State: MA patriot # 5404]**	ation: MAIN LOBE	Panel Loca		3030	System: Notifier 3030
Box No.: 13-344 (in lobb			0-1100	110/, 61/-31	01/-318-	404	atriot #		State: MA			City: Boston
			24450	145-7 04-7 04	obby)	44	: :			1875 Dorchester Ave		\ddress:
										BHA - Peabody Apt - Englewood		roperty:

Tel.-517-282-3888 Fax 617-282-5369 Info@Aetnafirealarm.com

BITAL PERBOOID APT. Indiawood	18	4	4			р				JANITOR /MAINT RM BY APRIMNT506	Smoke(Photo)
BIAL - Feaboot Apri - Englewood Box No. 13344 (in lobby) Box No. 13444 (in lobby) Box No.	ā	1	4			P				ELECTRIC RM BY APRTMNT 507	Smoke(Photo)
BITAL PROBODITA PART - Englawood Box No. 13344 (In lobby) Box No. 1344 (In lobby) Box No. 13444 (In lobby) Box No. 1344	3 -						D			HALLWAY APRTMNT 404	Heat
BIAN - Peabody Apt - Englewood Box No. 13344 (m lobby) Box No. 13344 (m lobby) Box No. 13344 (m lobby) Box No. 13361168 Box No. 13364 (m lobby) Box No. 13364 (m	17	Т	3 0				Р			HALLWAY APRTMNT 404	Sup T(Photo)
BPA - Peabody Agt - Englewood Stelle MA Book No.: 13.344 (in lobby) Stelle 1157, 517-318-1158 File 3000 Panel Location (Panel No.: 13.344 (in lobby) Stelle 1157, 517-318-1158 File 3000 File 30	5 c	1	3 0				O			BEDROOM APRIMNT 404	Sup T(Photo)
BHA Peabody Apt Englewood State: MA Boxt No.: 13-344 (In lobb)	37	1	s c				P			BEDROOM APRTMNT 402	Sup T(Photo)
BHA. Peabody Apr. Englawood Stale: MA Box No.: 13-344 (In lobb) Stale: MA Box No.: 13-345 (In lobb) Stale: MA Stale: Ma	1 6	T	s (0			HALLWAY APRTMNT 402	Sup T(Photo)
BHA - Peabody Apt - Englawood BHA - Peabody Apt - BHA -	3 ;	T	ıı c				0			HALLWAY APRTMNT 402	Heat
BHA - Feabooy ypt - Englewood Box No.: 13-344 (in lobby) Box No.: 13	3 3		٠.			-				HALLWAY BY APRIMNI 402	Smoke(Photo)
BHA - Peabody Apt - Englewood Box No. 13-344 (In lobby) Bo	6	\neg	4			,	-			HALLWAY APRIMNI 401	leat
BHA - Peabody Apr	9		w				5 6			HALLWAY AFRIMNI 401	Sup T(Photo)
BHAL Peabody April - Englewood Box No.: 13.344 (In lobby) Box No.: 13.344 (In lobby	œ		သ				3 7			BEUROOM APRIMIT 403	Sup T(Photo)
BHAL Peabody April - Englewood Box No.: 13.344 (In lobby) Box No.: 1	7		3				ין כ			DALLARY OF ISTRICT AND	Sup I (Photo)
BHA. Peabody Apr. Englewood Box No.: 13-344 (in lobby)	6		_S				О			HALLWAY APRIMNT 403	leat
BHA. Peabody Apr. Englewood Box No.: 13-344 (in lobby)	O1		3				Q			HALLWAY APRTMNT 403	dost
BHA - Peabody Apr - Englewood Box No: 13-344 (In lobby) Box No: 13-344 (In lobby	4		3				0			BEDROOM APRIMNT 405	T(Photo)
BIA7 - Peabody Apr. Englewood Box No.: 13-344 (in lobby) Box No.: 13	c		ω				Þ			HALLWAY APRTMNT 405	Sun T(Photo)
BIA7 - Peabody Apr. Englewood Box No.: 13:344 (in lobby) Box No.: 13	,	T	· C				O			HALLWAY APRTMNT 405	leat
BHA, Peabody Apr'-Englewood Box No.: 13-344 (In lobby) Box No. 13-344 (In lobby) Box No.: 13-	- د		4 0			B				HALLWAY BY APRTMNT 405	Smoke(Photo)
BHA - Peabody Apt - Englewood		•				0				3rd FL HALLWAY BY APT 301	Smoke(Photo)
BIAA Peabody Apt - Englewood 1875 Dorchester Ave State: MA Datriot # 5404 (in lobby) Elevator	113	٠	4				2			HALLWAY APRIMNI 415	leat
BHA - Peabody Apt - Englewood	111		s.				5 0			HALLWAT AFRIMINI 410	leat
BHA - Peabody Apt - Englewood State: MA Box No.: 13-344 (in lobby) 1875 Dorchester Ave State: MA Datriot # 5404 617-318-1157, 617-318-1158	110		သ				י כ			DALLANA ADDITANT A10	sup 1 (Photo)
BHA - Peabody Apt - Englewood	109	ω	မ			-	a			LIALLINIAY ADDTMIT 418	sup i(riloto)
BHA. Peabody Apt - Englewood Box No.: 13-344 (In lobby) 13-75 Dorchester Ave State: MA Patriot# 5404 (In lobby) Parel Location: MAIN LOBBY Parel Main Main Lobby	108	အ	ယ				ם			BEDROOM APRIMUT 418	oup (Frioto)
BHA - Peabody Apt - Englewood	106	u	ယ				0			BEDROOM APRIMUT 413	T(Photo)
BHA - Peabody Apt - Englewood Box No.: 13-344 (in lobby) Figure 1.53 Figure 1.54 Figure 1.	105	, ω	ω ω				p			HALLWAY APRTMNT 413	up T(Photo)
BHA - Peabody Apt - Englewood Box No.: 13-344 (in lobby) 13-73 (11-1158 11-1	Ş	ه اد	S				p			HALLWAY APRTMNT 413	eat
BHA - Peabody Apt - Englewood Box No.: 13-344 (in lobby) 13-		ی د	a 4			0				TRASH ROOM BY APRTMNT 407	moke(Photo)
BHA - Peabody Apt - Englewood Box No.: 13-344 (in lobby) 1875 Dorchester Ave State: MA Patriot # 5404 617-318-1158	101	ט					D				Sup T(Photo)
BHA - Peabody Apt - Englewood Box No.: 13-344 (in lobby) 13-345 (in lobby) 13-	3 8	ه	s c				0			HALLWAY APRIMNT 407	up T(Photo)
BHA - Peabody Apt - Englewood Box No.: 13-344 (in lobby) 1875 Dorchester Ave State: MA Factor Facto	90	w 0	ی د				0			HALLWAY APRTMNT 407	eat
BHA - Peabody Apt - Englewood Box No.: 13-344 (in lobby) 13-	20 5	מ	.a 4			P				HALLWAY BY APRIMNT 407	moke(Photo)
BHA - Peabody Apt - Englewood	07	ه در				P				HALLWAY BY APARTNENT 409	moke(Photo)
BHA - Peabody Apt - Englewood Box No.: 13-344 (in lobby) 13-	9	. c	3				p			HALLWAY APRTMNT 408	eat
BHA - Peabody Apt - Englewood	3	3	3 0				D			HALLWAY APRTMNT 408	up T(Photo)
BHA - Peabody Apt - Englewood	2 2	ه د	3 0				D			BEDROOM APRTMNT 408	up T(Photo)
BHA - Peabody Apt - Englewood 1875 Dorchester Ave State: MA Panel Location: MAIN LOBBY Panel Location: MAIN LOBBY Panel Location of Device 1stQ 2ndQ 2ndQ 3rdQ 3rdQ 4thQ Sprinkler Elevator testing qtr ADDRESS	2	اد	3	0-23-C0 JOINIO		12/22/20 8000	8/ 14/ZUP GOD	9/12/2020 CB/CC	3/11/20		
BHA - Peabody Apt - Englewood				-		40/00/00 000	0/4/2000000	SO CEICO	200	Component or Location of Devi	evice ADDRES
BHA - Peabody Apt - Englewood 1875 Dorchester Ave State: MA Panel Location: MAIN LOBBY Box No.: 13-344 (in lobby) 617-318-1157,		ADDRE					3		5		
BHA - Peabody Apt - Englewood								ation: MAIN LOBB	Panel Loc		3
Englewood Box No.: 13-344 (in lobby)			0-1100		-017-710	0404	atriot #		State: MA		City: Boston
		\downarrow	3 4450		247 249	44	•			1875 Dorchester Ave	ddress:
				-	7 P. P. P.					BHA - Peabody Apt - Englewood	roperty:

Tel. 617-282-3888 Fax 617-282-5369 Info@Aetnafirealarm.com

BHA. Peabody Agit	97	4	4			р				JANITOR/MAINT RM BY APARTMENT 607	Smoke(Photo)
BHA_Periody Apt_Englewood South. Box No.: 13344 (in lobry) South. Box No.: 13344 (in lobry) South. South.	95		4			p				TRASH ROOM 6TH FLOOR	Smoke(Photo)
BHA_ Peabody Apt - Englewood State: MA Box No.: 13.344 (in lobry) Box No.: 13.344 (in lobry) Bethory Bet	94		3				ס			BEDROOM APARTMENT 611	Sup T(Photo)
BHA. Peabody Apt - Englewood State: MA Box No.: 13-344 (In lobry)	93		3				ō			LIVING ROOM APARTMENT 611	Sup T(Photo)
BHA - Peabody Apt - Englewood State: MA Box No.: 13344 (in lobb) Bo	92		ယ				σ			HALLWAY APARTMENT 611	Heat
BHA - Peabody Apt - Englewood State: MA Dox No.: 13-344 (in loby) Fig. 17-318-1158 State: MA Datio ## 5404 517-318-1158 State: MA State	91		4			В				HALLWAY BY APARTMNET 611	Smoke(Photo)
BHA - Peabody Apt - Englewood Box No.: 1-3-344 (In lobby) 1-3-34 (In lobby) 1-	90		3				Р			HALLWAY APARTMNET 612	Heat
BHA - Peabody Apt - Englewood State: MA Datifol # 5404 (In loby) Box No.: 13-344 (In loby) Box No.: 13-3	89		3				D			HALLWAY APARTMENT 612	Sup T(Photo)
BHA - Peabody Apt - Englewood State: MA Dox No.: 13344 (in lobby) Panel Location: MAIN LOBBY Panel Location: Main Main Location: MAIN Lobby Panel Location: Main Main Main Location: Main Main Main Main Main Main Main Main	88	П	3				D			BEDROOM APARTMENT 612	Sup T(Photo)
BHA - Peabody Apt - Englewood Box No.: 13.344 (in lobby)	87		3				Р			BEDROOM APARTMENT 614	Sup T(Photo)
BHA Peabody Apt - Englewood State: MA Box No.: 13-344 (in lobby) State: MA Pariel Edward Edwar	86		3				Р			HALLWAY APARTMENT 614	Sup T(Photo)
BHA - Peabody Apt - Englewood State: MA Box No.: 13:344 (In lobby) State: MA Patriot # 5404 617:318-1157, 617:318-1158 Famel Location: MAIN LOBBY Patriot # 5404 617:318-1157, 617:318-1158 Famel Location: MAIN LOBBY Patriot # 5404 617:318-1157, 617:318-1158 Famel Location: MAIN LOBBY Patriot # 5404 617:318-1157, 617:318-1158 Famel Location: MAIN LOBBY Patriot # 5404 617:318-1158 Famel Location: MAIN LOBBY Patriot # 5404 617:318-1158 Famel Location: MAIN LOBBY Patriot # 5404 Famel Location: MAIN LOBBY Patriot # 5404 Famel Location: MAIN LOBBY Patriot # 5404	85		3				р			HALLWAY APARTMENT 614	Heat
BHA - Peabody Apt - Englewood State: MA Box No.: 13-344 (in lobby)	84		4			р				HALLWAY BY APARTMNET 614	Smoke(Photo)
BHA Peabody Apt - Englewood	82		3				Р			HALLWAY APARTMENT 613	leat
BHA - Peabody Apt - Englewood Box No. 13-344 (in lobby) 1875 Dorchester Ave State: MA Partiol # 5404 Filt F	81		3				р			LIVING ROOM APARTMENT 613	Sup T(Photo)
BHA - Peabody Apt - Englewood Box No.: 13-344 (in lobby) Box No.: 13	80	Г					р			BEDROOM APARTMENT 613	Sup T(Photo)
BHA - Peabody Apt - Englewood State: MA Box No.: 13-344 (in lobby)	78		4	٦						ELEV LOBBY 6TH FLOOR	Smoke(Photo)
BHA - Peabody Apt - Englewood Box No.: 13-344 (in lobby) 13-344 (in lobby) 14-318-1158 1875 Dorchester Ave State: MA Box No.: 13-344 (in lobby) 13-344 (in lobby) 14-318-1158 1875 Dorchester Ave State: MA Box No.: 13-344 (in lobby) 14-318-1158 1875 Dorchester Ave State: MA Box No.: 13-344 (in lobby) 14-318-1158 1875 Dorchester Ave State: MA Box No.: 13-344 (in lobby) 14-318-1158 1875 Dorchester Ave State: MA Box No.: 13-344 (in lobby) 14-318-1158 1875 Dorchester Ave State: MA Box No.: 13-344 (in lobby) 14-318-1158 1875 Dorchester Ave State: MA Box No.: 13-344 (in lobby) 14-318-1158 1875 Dorchester Ave State: MA Box No.: 13-344 (in lobby) 14-318-1158 1875 Dorchester Ave State: MA Box No.: 13-344 (in lobby) 14-318-1158 1875 Dorchester Ave State: MA Box No.: 13-344 (in lobby) 14-318-1158 1875 Dorchester Ave State: MA Box No.: 13-344 (in lobby) 14-318-1158 1875 Dorchester Ave Part MA State: MA Box No.: 13-344 (in lobby) 14-318-1158 1875 Dorchester Ave Part MA Box No.: 13-344 (in lobby) 14-318-1158 1875 Dorchester Ave Part MA Box No.: 13-344 (in lobby) 14-318-1158 1875 Dorchester Ave Part MA Box No.: 13-344 (in lobby) 14-318-1158 1875 Dorchester Ave Part MA Box No.: 13-344 (in lobby) 14-318-1158 1875 Dorchester Ave Part MA Box No.: 13-344 (in lobby) 14-318-1158 1875 Dorchester Ave Part MA Box No.: 13-344 (in lobby 14-157, 617-318-1158 1875 Dorchester Ave Part MA Box No.: 13-344 (in lobby) 1875 Dorchester Ave Part MA Box No.: 13-344 (in lobby) 1875 Dorchester Ave Part MA Box No.: 13-344 (in lobby) 1875 Dorchester Ave Part MA Box No.: 13-344 (in lobby No.: 13-344 (in lobby) 1875 Dorchester Ave Part MA Box No.: 13-344 (in lobby) 1875 Dorchester Ave Part MA Box No.: 13-344 (in lobby) 1875 Dorchester Ave Part MA Box No.: 13-344 (in lobby) 1875 Dorchester Ave Part MA Box No.: 13-344 (in lobby) 1875 Dorchester Ave Part MA Box No.: 13-344 (in lobby)	74		3				q			BEDROOM APARTMENT 513	Sup T(Photo)
BHA - Peabody Apt - Englewood	73		3				D			LIVING ROOM APARTMNET 513	Sup T(Photo)
BHA - Peabody Apt - Englewood	71		3				D			APRTMNT 406	Sup T(Photo)
BHA - Peabody Apt - Englewood Box No.: 13-344 (in lobby) 1875 Dorchester Ave Box No.: 13-344 (in lob	70	T	4	7						ELEVATOR LOBBY 5TH FLOOR	Smoke(Photo)
BHA - Peabody Apt - Englewood Box No.: 13-344 (in lobby) 1875 Dorchester Ave State: MA Box No.: 13-344 (in lobby) 1875 Dorchester Ave State: MA Box No.: 13-344 (in lobby) 1875 Dorchester Ave State: MA 617-318-1158 617-318-	69	1	3	,			р			HALLWAY APRTMNT 513	leat
BHA - Peabody Apt - Englewood	67		အ				р			HALLWAY APRTMNT 514	leat
BHA - Peabody Apt - Englewood State: MA Box No.: 13-344 (in lobby) State: MA Patriot # 5404 540	66		ω				Р			HALLWAY APRTMNT 514	Sup T(Photo)
BHA - Peabody Apt - Englewood State: MA Box No.: 13-344 (in lobby) Box No.: 13-34 (in lobby) Box No.: 13-34 (in lobby) Box No.: 13-344 (in lobby) Box No.: 13-34 (in lobby) Box No.: 13-344 (in lobby) Bo	65		3				p			BEDROOM APRTMNT 514	Sup T(Photo)
BHA - Peabody Apt - Englewood State: MA Box No.: 13-344 (in lobby)	64	П	3				p			BEDROOM APRTMNT 512	Sup T(Photo)
BHA - Peabody Apt - Englewood State: MA	63		3				σ			HALLWAY APRTMNT 512	Sup T(Photo)
BHA - Peabody Apt - Englewood State: MA State: MA Panel Location: MAIN LOBBY State: MA Panel Location: MAIN LOBBY State: MA Panel Location: MAIN LOBBY Sprinkler Elevator testing qtr ADDRES	62		3				D			HALLWAY APRTMNT 512	leat
BHA - Peabody Apt - Englewood State: MA Box No.: 13-344 (in lobby) Finite	61	Τ	သ				p			BEDROOM APRTMNT 511	Sup T(Photo)
BHA - Peabody Apt - Englewood State: MA Datriot # 5404 (in lobby) 547-318-1158 State: MA Patriot # 5404 617-318-1158 State: MA Patriot # 5404 State	60		3				p			LIVING ROOM APRTMNT 511	Sup T(Photo)
BHA - Peabody Apt - Englewood State: MA Box No.: 13-344 (in lobby)	59		3				О			HALLWAY APRTMNT 511	leat
BHA - Peabody Apt - Englewood State: MA Box No.: 13-344 (in lobby) For No.: 13-344 (in lobby)	58		4			p				HALLWAY BY APRTMNT 511	Smoke(Photo)
BHA - Peabody Apt - Englewood State: MA Box No.: 13-344 (in lobby)	57		ယ				D			HALLWAY APRIMNT 510	leat
BHA - Peabody Apt - Englewood State: MA Box No.: 13-344 (in lobby) 617-318-1158	56		ω				О			HALLWAY APRTMNT 510	Sup T(Photo)
BHA - Peabody Apt - Englewood	55		3				D				Sup T(Photo)
BHA - Peabody Apt - Englewood				<u> </u>		L		ŀ			
Box No.: 13-344 (in lobby) State: MA patriot # 5404 617-318-1157, Panel Location: MAIN LOBBY	ESS	ADDR				4thQ	3rdQ			Component or Location of Devi	Device ADDRESS
Box No.: 13-344 (in lobby) State: MA patriot # 5404 617-318-1157,								מווטוו. ועואווע בטסנ	railei Luca		System: Notifier 3030
Box No.: 13-344 (in lobby) State: MA Patriot # 5404 617-318-1157			100	101		1010	מנווסניה	En MAIN COD	Danel Land		City. Busion
Boy No. 13.344			8-1158	1157 617-31	617-318	1	#:		State: MA	1070 Doloilestel Ave	es
BUA - Deshody Ast - Englewood					lobby)		Boy No .			1975 Dorchaster Ave	Advanty.
							,			BHA - Deshody Ant - Englewood	Topoth:

Tel. o i 7-282-3888 Fax 617-282-5369 Info@Aetnafirealarm.com

4 1 28		7	-				DACK FLOW CITY SIDE FIDE DI IND DOOM	_	
							GENERATOR RUNNING GEN ROOM		ST
4 1 26							FIRE HAT		Relay
4 1 25							TO ALT ELEV RECALL		Relay
4 1 24					-		TO PRIMARY ELEV RECALL		Relay
4 1 23		P					MAIN FLOW FIRE PUMP RM GROUND FL		WF
4 1 22		ס					LOW CITY PRESSURE FIRE PUMP ROOM		TS
4 1 21		P					BACK FLOW SYS SIDE FIRE PUMP ROOM		TS
4 1 20		9					MAIN TAMPER FIRE PUMP ROOM		ST
4 1 18		P					FLOW SWITCH LOBBY LEVEL STAIR #2		ΨF
4 1 17		Р					TAMPER LOBBY LEVEL STAIR #2		SI
2 1 16					p		By FACP INSIDE STAIR #2	ח	Pull Station
	-		0				ELEVATOR LOBBY BY SIDE EXIT	3	Pull Station
2 1 14					Р		MAIN ENTRANCE LOBBY	3	Pull Station
4 1 13			D			AREA	BY DOOR OUTSIDE COMPACTOR ROOM GARAGE AREA	ם	Pull Station
4 1 12			O				FRONT OF STAIR#1 HALLWAY 1ST FLOOR	3	Pull Station
2 1 11					р		UPPER LOBBY IN FRONT STAIR #2	3	Pull Station
4 1 10							C.O DETECTOR STROBE LAUNDRY		Strobe Ckt
4 1 9		P					1ST FL FLOW SWITCH TRASH ROOM		WF
4 1 8		P					1ST FL TAMPER SWITCH TRASH ROOM		SI
4 1 7							DOOR HOLDERS MECH ROOM		Relay
1 6							STORAGE NAC MECH ROOM	C	Control NAC
4 1 5			P				1st FL BY OUTSIDE DOOR GENERATOR ROOM	3	Pull Station
4 1 4							C.O. STROBE GENERATOR ROOM		Strobe Ckt
4 1 3							C.O. STROBE MECH ROOM		Strobe Ckt
4 1 2		ס					RISER(ABOVE CEILING) STAIR #3 1ST FLR TS		TS
2 1 1					p		1st FL HALLWAY IN FRONT OF STAIR #3	_	Pull Station
4 4 145			Q				STORAGE CLOSET SUPPLY AIR		Sup L(Duct P)
3 4 141				D			BEDROOM APARTMENT 401		Sup T(Photo)
4 4 140			p				JANITOR/MAINT BY APARTMENT 406		Smoke(Photo)
4 4 139			P				HALLWAY BY APARTMENT 406		Smoke(Photo)
3 4 138				P			HALLWAY APARTMENT 406		leat
3 4 137	-			D			HALLWAY APARTMENT 406		Sup T(Photo)
3 4 134				D			BEDROOM APARTMENT 601		Sup T(Photo)
3 4 133				Р			HALLWAY APARTMENT 601		Sup T(Photo)
	C 6-25-20 JBMB	12/22/20 sbcd 10/15/20 CC		9/14/20PGSB	6/12/2020 CB/CC	3/11/20	Date Of Inspection: 3/11/20		
testing qtr ADDRESS	Elevator test	Sprinkler	4thQ	3rdQ	2ndQ	1stQ	Component or Location of Device	ADDRESS	Device
				7	Panel Location: MAIN LOBBY	Panel Loc		fier 3030	System: Notifier 3030
158	61/-318-115/, 61/-318-1158	61/-31	5404	atriot #		State: MA)n	City: Boston
3		lobb	13-344 (in				1875 Dorchester Ave		\ddress:
				2			DITA - Feabouy Apt - Ligiewood		горепу:

Info@Aetnafirealarm.c	Fax 617-282-5	Tel. v 17-282-3
m.com	2-5369	2-3888

23	4	4							EF-1 6TH FL	Relay
22	4	4							FIRE DAMPER 61H FL	Relay
21	4	4		Р					61H FL TRASH ROOM	WF
20	4	4		P					61H FL IRASH ROOM	i i
19	4	4	,	ס					5TH FL TRASH ROOM	WF
18	4	4		ם					5TH FL TRASH ROOM	S
17	4	ယ				p			APARTMENT 613 STROBE 6TH FL	Strobe Ckt
16	4	3				p			APARTMENT 611 STROBE 6TH FL	Strobe Ckt
3	4	ယ				Р			APARTMENT 513 5TH FL	Strobe Ckt
1	4	ယ				Р			APARTMENT 511 STROBE 5TH FL	Strobe Ckt
3	4	4							HALLWAY IN FRONT OF STAIR #2 6TH FLOOR	Pull Station
=	4	4							24 VOLT E.O.L. APARTMENT 614	rouble Mon
6	4	4							NAC PANE L 6TH FL	Control NAC
9	4	4							HALLWAY IN FRONT OF STAIR #3 6TH FLOOR	Pull Station
æ	4	4							HALLWAY IN FRONT OF STAIR #2 5TH FLOOR	Pull Station
O1	4	4							NAC PANEL ELECT RM 5TH FL	Control NAC
4	4	4							DOOR HOLDERS 51H FL	Relay
ω	4	4							HALLWAY IN FRONT OF STAIR #3 51H FLOOR	Pull Station
2	4	4							TALLAVAT IN FRONT OF STAIR #3 41H FLOOR	rui olailoir
-	4	3				p			APARIMENI 404 SIROBE 41H FL	Strobe CKI
112	3	3							24 VOL1 E.O.L. APARIMENT 422	I rouble Mon
17		4							HALLWAY IN FRONT OF STAIR #2 3RD FLOOR	Pull Station
15	ω	4							FIRE DAMPER 4TH FL	Relay
14	ယ	4							HALLWAY IN FRONT OF STAIR #2 4TH FLOOR	Pull Station
3		ယ				g			APARTMENT 411 STROBE 4TH FL	Strobe Ckt
12		ω				D		,	APARTMENT 413 STROBE 4TH FL	Strobe Ckt
=		4							APARTMENT 311 STROBE 3RD FL	Strobe Ckt
5		4							HALLWAY IN FRONT OF STAIR #1 4TH FLOOR	Pull Station
9		4		ט ר					4TH FL TRASH ROOM	WF
œ		4		ק					4TH FL TRASH ROOM	SI
7		4							DOOR HOLDER ELECT RM 4TH FL	Relay
ဘ (4.							NAC PANEL ELECT RM 4TH FL	Control NAC
. וכי		4		ס					3RD FL TRASH ROOM	WF
	T	4		ס					3RD FL TRASH ROOM	TS
_	3	9					D		3rd FL HALLWAY IN FRONT OF STAIR #3	Pull Station
Í		8	BMB		12/22/20 sbcq 10/15/20 CC	9/14/20PGSB	020 CB/CC		Date Of Inspection: 3/11/20	
TI P P	ADDRESS	testing atr	Elevator	Sprinkler	4thQ	3rdQ	2ndQ	1stQ	SS Component or Location of Device	Device ADDRESS
							Panel Location: MAIN LOBBY	Panel Loca		System: Notifier 3030
		617-318-1158	-1157. 617-31	617-318-1157.		*		State: MA		City: Boston
				(in lobby)	13-344 (in	Box No.:			1875 Dorchester Ave	Se
									BHA - Peabody Apt - Englewood	Property:

Inspection Snapshot

Inspection ID:

694198

Inspection Time: Inspection End

Property Type:

08:00 AM - 12:04 PM

Inspection Start

Date:

05/13/2022 MA002000283

Successful

Property Name:

Property ID:

PEABODY SQUARE

Inspection State:

Score:

Date:

95b

05/13/2022

Public Housing

Property Profile **Property Name:**

PEABODY SQUARE

Scattered Site?

Yes

Multiple Site?

Yes

Address Line 1:

1875 DORCHESTER Avenue

Address Line 2:

City:

DORCHESTER

State:

MA

ZIP:

02124

Extension:

Phone: Fax:

(617) 988-5322

Extension: Email:

lakesha.eagle@bostonhousing.org

		Building			Units	
Туре	Expected	Actual	Sampled	Expected	Actual	Sampled
Residential	1	1	1	103	102	22
Common	0	· / / /				
Total	1	1	1	103	102	22

, anno carronno anno a como como como ano en como como cante antecenado en como contrar contrar contrar contra	Occupancy Information	
No. of Occupied Units	Occupancy Rate	Inspect Vacant Units
99	97	No

NOTES THE PROPERTY OF THE PROP	v. 780000 000	ugs Information	
Bed Bugs Reported	# of Buildings with Bed Bugs	# of Units with Bed Bugs	Bed Bug Comments
No	0	0	N/A

Public Housing Elderly & Disabled. Active Hud Ioan. 504 Units. Flat roof roof access. Fossil fuel gas boiler. PROFILE CHANGE agency unit to office 1/102 Covid unit 317. Generator Comments NOD

Report generation date/time: 05/13/2022 06:35 PM Report template version: 04/15/2011

Score Version: 1

Page: 2 of 22

Note: The report generation date/time does not reflect the inspection release date/time.

Particapant Profile

Management Agent [Primary Contact / Not Present During Inspection]

Name (F, MI, L):

Victor Williams

Organization:

Address Line 1:

52 Chauncy St

Address Line 2:

City:

Fax:

Boston

State:

MA

ZIP:

02111

Extension:

Phone:

(617) 988-4015

Email:

victor.williams@bostonhousing.org

Executive Director [Not Present During Inspection]

Name (F, MI, L):

Kathryn Bennett

Organization:

Boston Housing Authority

Address Line 1:

52 Chauncy Street

Address Line 2:

City:

Boston

State:

MA

ZIP:

02111

Extension:

Phone:

(617) 988-4108

Extension:

Fax:

Email:

kathy.bennett@bostonhousing.org

bob.macgregor@bostonhousing.org

Management Agent [Present During Inspection]

Name (F, MI, L):

Organization:

Bob MacGregor

Address Line 1:

A -1-1----

81 Orton Marotta Way

Address Line 2:

City:

South Boston

State:

MA

ZIP:

02127

Extension:

Phone:

(617) 988-3421

Extension:

Fax:

Extension Email:

Site Manager [Present During Inspection]

Name (F, MI, L):

Lakesha Eagle

Organization:

Address Line 1:

1875 Dorchester Ave

Address Line 2:

City:

Dorchester

State:

MA

ZIP:

Fax:

02124

Extension:

Phone:

(617) 988-5322

Extension: Email:

Lakisha.eagle@bostonhousing.org

Seare Summary	3	And the second of the second			
Area	Possible Points	Deductions(Excluding H&S)	Pre H&S Points	H&S Deductions	Final Points
Site	13.88	0.00	13.88	0.00	13.88
Building Exterior	15.86	0.00	15.86		
Building Systems	21.14	0.00	21.14		21.14
Common Area	14.27	0.10	14.17	0.00	
Unit	34.85	3.63	31.22	1.15	30.07
Total	100.00	3.73	96.27	1.15	95.12

Score Version: 1

Score Date: 05/13/2022

Final Score: 95b

Health & Safety Summar

1 1 1 1 1 1 1 1 1 1 1 1 1 1 1 1 1 1 1				
	Site	Buildings	Units	Total
Non-Life Threa	atening	(NLT)		
Actual	0	0	6	6
Projected	0	0	28	28
Life Threateni	ng (LT)			
Actual	0	0	0	0
Projected	0	. 0	0	0
Smoke Detect	ors (SD)		
Actual	0	u nu insego	0	0
Projected	0	0	0	0
Overall				
Actual	0	0	6	6
Projected	0	0	28	28

Health and Safety Narrative

1 site, 1 buildings and 22 units were inspected.

6 health and safety deficiencies(HSD) were observed.

Percentage Inspected:

Site (PIS): 100%

Building (PIB): 100% Unit (PIU): 22%

Projected HSD:

Site = (Actual HSDS) / PIS Building = (Actual HSDB) / PIB Unit = (Actual HSDU) / PIU

If all buildings and units were inspected, it is projected that a total of 28 health and safety deficiencies would apply to the property.

Systemic Deliciencies

Type	Area	ltem	Deficiency	B/U with defects	Total B/U	%
Ordinary	CA	Floors	CA - Peeling/Needs Paint (Floors)	1	1	100
Ordinary	Unit	Windows	Unit - Damaged/Missing Screens (Windows)	8	22	36

Note:

B/U - Indicates Buildings or Units

BE - Indicates Building Exterior

BS - Indicates Building Systems

CA - Indicates Common Areas

Capital items are repairs that generally require large cash outlays. (Items such as new roofs and new appliances)

Ordinary items are repairs that require smaller cash outlays. (Items such as light fixtures, fire extinguishers and smoke detectors)

Building/Unit Summary

Entity	Expected	Actual	# Inspected	# Reported Uninspectable
Building	1	1	1	· · · · · · · · · · · · · · · · · · ·
Unit	103	102	22	1

Building 1 - TBD [Sample, Inspected]

Address Line 1:

1875 DORCHESTER AVE

Address Line 2:

City:

Dorchester

State:

MA

Zip:

02124

Extension:

Туре	Constructed In	Floors	Expected Unit Count	Actual Unit Count	
Elevator Structure	1981	. 6	103	102	ĺ

	Flat Roof	Roof Access Building has Car Monoxide source	
Yes		Yes	Yes

Comments:

fossil fuel gas boiler

Unit #	# Bedrooms	Occupied?	Uninspected Reason?	CO Detector Present	CO Detector Status
106	2 Bedrooms	Yes		Yes	Missing
202	1 Bedroom	Yes		Yes	Missing
206	1 Bedroom	Yes	1	Yes	Missing
211	1 Bedroom	Yes		Yes	Missing
216	1 Bedroom	Yes		Yes	Missing
218	1 Bedroom	Yes		Yes	Missing
220	1 Bedroom	Yes		Yes	Missing
302	1 Bedroom	Yes		Yes	Missing
309	1 Bedroom	Yes		Yes	Missing
313	2 Bedrooms	Yes		Yes	Missing
318	1 Bedroom	Yes		Yes	Missing
322	1 Bedroom	Yes		Yes	Missing
405	1 Bedroom	Yes		Yes	Missing
410	2 Bedrooms	Yes		Yes	Missing
414	1 Bedroom	Yes	·	Yes	Missing

419	2 Bedrooms	Yes		Yes	Missing
502	1 Bedroom	Yes	State of the Control	Yes	Missing
506	1 Bedroom	Yes		Yes	Working
511	1 Bedroom	Yes		Yes	Missing
602	1 Bedroom	Yes		Yes	Missing
606	1 Bedroom	Yes		Yes	Missing
612	1 Bedroom	Yes		Yes	Missing
613	1 Bedroom	Yes	No Access	Yes	

Certificate Item	Certificate State			
Boilers and the second second second second	No - This certificate cannot be provided or is expired			
Elevators	Yes - This certificate is provided or is not expired			
Fire Alarms	Yes - This certificate is provided or is not expired			
Lead-Based Paint Disclosure Forms	NA - This certificate is not applicable for this property			
Lead-Based Paint Inspection Reports	NA - This certificate is not applicable for this property			
Sprinkler Systems	Yes - This certificate is provided or is not expired			
•				

Soure Details

Note: The inspection software allows for the recording of the same deficiency as many times as it occurs. However, it is only scored once. The number within the parenthesis after the Deficiency indicates the number of observations for this inspectable area. For example; "Site -Spalling (Walkway / Steps) (4)" indicates the deficiency was observed and recorded 4 times under Site. Each individual observation can be found in the **Deficiency Details** section of this report.

ltem	Deficiency	Severity	Points Deducted	Points Received
Building 1 - T	BD - Common Areas [Possible Points : 14.27]	of sixty and expenses of	e i de Parende, e e e e e e e	hogy virtues a Suis
Non-Health A	nd Safety Deficiencies			
Fioors	CA - Peeling/Needs Paint (Floors)	Level 1	0.10	
			0.10	14.1
Building 1 - Ti	BD - Unit 106 [Possible Points : 1,61]			V.
	nd Safety Deficiencies			
Windows	Unit - Damaged/Missing Screens (Windows)	Level 1	0.02	
Windows	Unit- Missing/Deteriorated Caulking/Seals/Glazing Compound (Windows)	Level 3	0.38	
·			0.40	1.21
Building 1 - Ti	BD - Unit 206 [Possible Points : 1.58]			
	ad Safety Deficiencies			
Doors	Unit - Missing Door (Doors)	Level 1	0.09	
Walls	Unit - Damaged (Walls)	Level 1	0.04	
Windows	Unit - Damaged/Missing Screens (Windows)	Level 1	0.02	· · · · · · · · · · · · · · · · · · ·
Windows	Unit - Inoperable/Not Lockable (Windows)	Level 1	0.04	
			0.20	# % 1.38
Building 1 - TE	BD - Unit 211 [Possible Points : 1.58]		The second secon	
	d Safety Deficiencies			. "
Windows	Unit - Damaged/Missing Screens (Windows)	Level 1	0.02	
: . · · · · · · · · · · · · · · · · · ·			0.02	1.56
				, a.yu
	D - Unit 216 [Possible Points : 1.58]			
	d Safety Deficiencies			
Doors	Unit - Damaged Surface (Holes/Paint/Rust/Glass) (Doors)	Level 3	0.17	
		-	0.17	*1.41

ltem	Deficiency	Severity	Points Deducted	Points Received
Building 1 - TBD -	Unit 218 [Possible Points : 1.61]		<u> </u>	
Non-Health And S	afety Deficiencies			and the second of the second o
Bathroom Items	Unit - Lavatory Sink - Damaged/Missing (Bathroom)	Level 1	0.14	
Windows	Unit - Damaged/Missing Screens (Windows)	Level 1	0.02	
			0.17	areio. 1.4
D.:U				
	Unit 220 [Possible Points : 1.58]		ed to a second second	the standard of the second
Health And Safety		dr		
Doors	Unit - Damaged Frames/Threshold/Lintels/Trim (Doors) (NLT)	Level 3	0.09	
	IN 1917 A STATE OF THE STATE OF		0.09	1.4
		<u>, 1845 - Maria Maria</u> Romando de la composição de la composição Romando de la composição d		e Briefer australia
and the second s	Unit 302 [Possible Points : 1.58]			
Non-Health And S		See A Section		
Bathroom Items	Unit - Lavatory Sink - Damaged/Missing (Bathroom)	Level 1	0.14	
Windows	Unit - Damaged/Missing Screens (Windows)	Level 1	0.02	
			0.17	1.4
Building 1 - TBD -	Unit 309 [Possible Points : 1.58]		And the second	granden gan S
Non-Health And S				
Bathroom Items	Unit - Lavatory Sink - Damaged/Missing (Bathroom)	Level 1	0.14	
Ceiling	Unit - Peeling/Needs Paint (Ceiling)	Level 1	0.01	
Doors	Unit - Damaged Surface (Holes/Paint/Rust/Glass)	Level 3	0.17	
고정한다. 시간 그런 하는 11 시간 () 	(Doors)		0.11	
Kitchen Items	Unit - Refrigerator - Missing/Damaged/Inoperable (Kitchen)	Level 1	0.14	
Walls	Unit - Peeling/Needs Paint (Walls) (2)	Level 2	0.02	
<i>N</i> indows	Unit - Damaged/Missing Screens (Windows)	Level 1	0.02	
			0.50	1.0
Dullation 4—TDB				
and the country of the country of the country of	Unit 318 [Possible Points : 1.58]	The control of the second		
von-nealth And Sa Ceiling	Init Pooling/Noods Paint (Calling)	<u></u>		
	Unit - Peeling/Needs Paint (Ceiling)	Level 1	0.01	
Doors	Unit - Damaged Surface (Holes/Paint/Rust/Glass) (Doors)	Level 3	0.17	

Report generation date/time: 05/13/2022 06:35 PM Score Version: 1 Page: 11 of 22 Report template version: 04/15/2011 Note: The report generation date/time does not reflect the inspection release date/time.

ltem	Deficiency	Severity	Points Deducted	Points Receive
Vindows	Unit - Damaged/Missing Screens (Windows)	Level 1	0.02	
			57 0.20	1.3
Building 1 - TBD -	Unit 322 [Possible Points : 1.58]	ega <u>yakati</u>		And the state of t
Non-Health And Sa				
Bathroom Items	Unit - Lavatory Sink - Damaged/Missing (Bathroom)	Level 1	0.14	
Doors	Unit - Missing Door (Doors)	Level 1	0.09	
HVAC System	Unit - Convection/Radiant Heat System Covers Missing/Damaged (HVAC) (3)	Level 3	0.32	
<i>N</i> alls	Unit - Damaged/Deteriorated Trim (Walls (3)	Level 3	0.03	
Health And Safety	Deficiencies			
lazards	HS - Sharp Edges (Hazards) (3) (NLT)	Level 3	0.57	
			1:15	7 C.
Kitchen Items Windows	Unit - Cabinets - Missing/Damaged (Kitchen) Unit - Damaged/Missing Screens (Windows)	Level 2	0.16	
<u>. Tili en jedi si i sustant de li susuda.</u> Tili		<u> </u>		
Health And Safety	Deficiencies			V Mis
Windows	Unit - Inoperable/Not Lockable (Windows) (NLT)	Level 3	0.17	
			0.35	, ii 1.
Building 1 - TBD -	Unit 410 [Possible Points : 1.58]			
Non-Health And Sa				1 N 1 3 3
Kitchen Items	Unit - Refrigerator - Missing/Damaged/Inoperable (Kitchen)	Level 1	0.14	
		. New York	0.14	32.11.2
	List 440 FD and it is Pointed 4 501	en ^{to} partie de	nar .	profit in the
Building 1 - TBD - Non-Health And Sa	Unit 419 [Possible Points : 1.58]			
Bathroom Items	Unit - Lavatory Sink - Damaged/Missing (Bathroom)	Level 1	0.14	
	2-4 - 2-1-2-1-3-1-3-1-3-1-3-1-3-1-3-1-3-1-3-1-		0.14	process of
ne e sprek i i i lage. Post e e e				
Desilation 4 TDD	Unit 502 [Possible Points : 1.58]			

ltem	Deficiency	Severity	Points Deducted	Points Received
Bathroom Items	Unit - Lavatory Sink - Damaged/Missing (Bathroom)	Level 1	0.14	
Doors	Unit - Damaged Frames/Threshold/Lintels/Trim (Doors)	Level 2	0.05	
Windows	Unit- Missing/Deteriorated Caulking/Seals/Glazing Compound (Windows)	Level 3	0.38	
			0.57	1.0
Building 1 - TBD -	Unit 506 [Possible Points : 1.58]			
Health And Safety				
Call-for-Aid	Unit - Inoperable (Call-for-Aid) (NLT)	Level 3	0.08	
			30.08	1.5
Building 1 - TBD -	Unit 511 [Possible Points : 1.58]			
Non-Health And Sa	afety Deficiencies			
Walls	Unit - Damaged (Walls)	Level 1	0.04	!
and the second s		The second second second	- C.Ox	1.5
	Unit 602 [Describle Boints : 1 58]			garage and the control of the contro
Health And Safety	Unit 602 [Possible Points : 1.58]			
Call-for-Aid	Unit - Inoperable (Call-for-Aid) (NLT)	Level 3	0.08	3
Call-101-7-10			1 0.00	8 - Engl.
	There is a second of the secon			
Building 1 - TBD -	Unit 606 [Possible Points : 1.58]		To the state of	
Non-Health And S	afety Deficiencies		, relati	
Bathroom Items	Unit - Lavatory Sink - Damaged/Missing (Bathroom)	Level 1	0.1	eron, manuscriptores comments
			0.1	4 15 112
en e M a leet Dage en de		: -		
	Unit 612 [Possible Points : 1.58]	v.		100
Health And Safety	Deficiencies			
	Unit - Inoperable/Not Lockable (Windows) (NLT)	Level 3	0.1	I

Deficiency Details

item Location/Comments Deficiency/Severity Decisions

Site - PEABODY SQUARE - Site(0)

None

Building 1 - TBD[Sample,Inspected] - Building Exterior

None

Building 1 - TBD[Sample,Inspected] - Building Systems

None

Building 1 - TBD[Sample,Inspected] - Common Areas Non-Health And Safety Deficiencies Closet/Utility/ Floor 1 CA - Peeling/Needs Paint Peeling Paint or Needs Mechanical eeling paint boiler room (Floors) - L1 Greater than 1 to 4 square

Building 1 - TBD[Sam	ple,Inspected] - Unit 106			
Non-Health And Safety Deficiencies				
Windows	Living Area damaged seal	Unit- Missing/Deteriorated Caulking/Seals/Glazing Compound (Windows) - L3	- Caulking, Seals, or Glazing Compound (includes thermopane or insulated	
			windows) - Deteriorated or missing - Window is damaged and not	
			weather-resistant OR there is damage to the surrounding structure OR	
			there is condensation or discoloration between the glass panes of a Thermopane	
Windows	Living Area missing	Unit - Damaged/Missing Screens (Windows) - L1	 Screens One or more screens in a unit are punctured, torn or otherwise damaged or missing 	

Report generation date/time: 05/13/2022 06:35 PM

Score Version: 1

Page: 14 of 22

Report template version: 04/15/2011 Note: The report generation date/time does not reflect the inspection release date/time.

ltem	Location/Comments	Deficiency/Severity	:	Decisions	
Building 1 - TBD[Sa	mple,Inspected] - Unit 202				
None	an da ang kalandaran kalandaran kalandaran kalandaran kalandaran kalandaran kalandaran kalandaran kalandaran k Manggaran kalandaran kalandaran kalandaran kalandaran kalandaran kalandaran kalandaran kalandaran kalandaran k	The state of the s			

Building 1 - TBD[Samp	ole,Inspected] - Unit 206			The second secon
Non-Health And Safety	Deficiencies			
Doors	Hallway missing	Unit - Missing Door (Doors) - L1	-	All Other Doors (includes closet or other interior doors) Door is missing One door is missing
Walls	Hallway hole	Unit - Damaged (Walls) - L1		Hole(s) Between one square inch and up to a sheet of paper, but, you cannot see through the hole
Windows	Living Area missing	Unit - Damaged/Missing Screens (Windows) - L1	-	Screens One or more screens in a unit are punctured, torn or otherwise damaged or missing
Windows	Living Area wont open	Unit - Inoperable/Not Lockable (Windows) - L1		Lock/Operability Window cannot be opened or will not stay open (If the window is designed to do so.) Window is on 3rd floor or below There IS another operable window in the same floor area. This condition DOES NOT RESULT in a Health and Safety concern.

Building 1 - TBD[Sample,Inspected] - Unit 211					
Non-Health And Safety	y Deficiencies				
Windows	Living Area issing	Unit - Damaged/Missing Screens (Windows) - L1	- Screens - One or more screens in a		
			unit are punctured, torn or otherwise damaged or		

Report generation date/time: 05/13/2022 06:35 PM Score Version: 1 Page: 15 of 22 Report template version: 04/15/2011 Note: The report generation date/time does not reflect the inspection release date/time.

ltem	Location/Comments	Deficiency/Severity	5	Decisions
				missing

Building 1 - TBD[Samp	ole,Inspected] - Unit 216		
Non-Health And Safety Deficiencies			
Doors	Hallway	Unit - Damaged Surface (Holes/Paint/Rust/Glass) (Doors) - L3	 Entry Door to Unit Surface is damaged Entry Door has holes. This condition DOES NOT RESULT in a Health and Safety concern.

Building 1 - TBD[Sam	ole,[nspected] - Unit 218		
Non-Health And Safety			
Bathroom Items	Bathroom missing	Unit - Lavatory Sink - Damaged/Missing (Bathroom) - L1	Bathroom Sink A stopper is missing (only if there is no stopper in the visible area)
Windows financy file and file	Bedroom missing	Unit - Damaged/Missing Screens (Windows) - L1	- Screens - One or more screens in a unit are punctured, torn or otherwise damaged or missing

Building 1 - TBD[Sam	ole,Inspected] - Unit 220		
Non-Health And Safety	y Deficiencies		
Health And Safety Def	iciencies		
Doors	Hallway not latching	Unit - Damaged Frames/ Threshold/Lintels/Trim (Doors) (NLT) - L3	Entry Door to Unit Frame is damaged causing the door not to function or
egel (1915) popularis autoria de la compania de la La compania de la compania del compania de la compania del compania de la compania del compania de la compania del compania de la compania del compania dela			lock (this includes thresholds, lintels, trim, headers, and jambs) or ligh- can be observed around the
			edges and you observe no seal deterioration - This condition MAY RESULT in a Health and Safety concern

Building 1 - TBD[Sample,Inspected] - Unit 302

ltem	Location/Comments	Deficiency/Severity	Decisions
Non-Health And Saf	ety Deficiencies		
Bathroom Items	Bathroom inop	Unit - Lavatory Sink - Damaged/Missing (Bathroom) - L1	Bathroom Sink A stopper is missing (only if there is no stopper in the visible area)
Windows	Bedroom missing	Unit - Damaged/Missing Screens (Windows) - L1	- Screens - One or more screens in a unit are punctured, torn or otherwise damaged or
The state of the s			missing

Building 1 - TBD[Sam	ple,Inspected] - Unit 309		
Non-Health And Safet	y Deficiencies		
Bathroom Items	Bathroom missing	Unit - Lavatory Sink - Darnaged/Missing (Bathroom) - L1	 Bathroom Sink A stopper is missing (only if there is no stopper in the visible area)
Ceiling	Bathroom needs paint	Unit - Peeling/Needs Paint (Ceiling) - L1	Peeling Paint or NeedsPaintGreater than 1 and less than4 square feet
Doors	Hallway hole in door	Unit - Damaged Surface (Holes/Paint/Rust/Glass) (Doors) - L3	 Entry Door to Unit Surface is damaged Entry Door has holes. This condition DOES NOT RESULT in a Health and Safety concern.
Kitchen Items	Kitchen damaged fridge seal	Unit - Refrigerator - Missing /Damaged/Inoperable (Kitchen) - L1	Refrigerator Door seals are deteriorated
Walls	Bedroom needs paint	Unit - Peeling/Needs Paint (Walls) - L2	Peeling Paint or NeedsPaintGreater than 4 square feetof wall area
Walls	Hallway needs paint	Unit - Peeling/Needs Paint (Walls) - L1	Peeling Paint or NeedsPaint1 to 4 square feet of wall area
Windows	Living Area	Unit - Damaged/Missing	- Screens

Report generation date/time: 05/13/2022 06:35 PM Score Version: 1 Page: 17 of 22 Report template version: 04/15/2011 Note: The report generation date/time does not reflect the inspection release date/time.

ltem	Location/Comments	Deficiency/Severity	Decisions
	missing	Screens (Windows) - L1	- One or more screens in a
			unit are punctured, torn or
je i užita izdane se			otherwise damaged or
ut energy in the area with	the state		missing

Building 1 - TBD[Sample,Inspected] - Unit 313

None

Building 1 - TBD[Samp	ole,Inspected] - Unit 318		
Non-Health And Safety	/ Deficiencies		
Ceiling	Hallway peeling paint	Unit - Peeling/Needs Paint (Ceiling) - L1	Peeling Paint or NeedsPaintGreater than 1 and less than4 square feet
	Hallway hole	Unit - Damaged Surface (Holes/Paint/Rust/Glass) (Doors) - L3	 Entry Door to Unit Surface is damaged Entry Door has holes. This condition DOES NOT RESULT in a Health and Safety concern.
Windows 2 - 1 - 2 - 2 - 2 - 2 - 2 - 2 - 2 - 2 -	Living Area missing	Unit - Damaged/Missing Screens (Windows) - L1	- Screens - One or more screens in a unit are punctured, torn or otherwise damaged or missing

Building 1 - TBD[Samp	ole,Inspected] - Unit 322		
Non-Health And Safety	/ Deficiencies	and the second s	
Bathroom Items	Bathroom missing	Unit - Lavatory Sink - Damaged/Missing (Bathroom) - L1	 Bathroom Sink A stopper is missing (only if there is no stopper in the visible area)
Doors	Bedroom missing	Unit - Missing Door (Doors) - L1	 All Other Doors (includes closet or other interior doors) Door is missing One door is missing
HVAC System	Living Area sharp edges	Unit - Convection/Radiant Heat System Covers Missing/Damaged (HVAC)	- Convection/Radiant Heat System Cover Missing or Damaged

Report generation date/time: 05/13/2022 06:35 PM Score Version: 1 Page: 18 of 22 Report template version: 04/15/2011 Note: The report generation date/time does not reflect the inspection release date/time.

ltem	Location/Comments	Deficiency/Severity	Decisions
		- L3	- This condition MAY RESULT in a Health and Safety concern
HVAC System	Bedroom missing cover	Unit - Convection/Radiant Heat System Covers Missing/Damaged (HVAC) - L3	 Convection/Radiant Heat System Cover Missing or Damaged This condition MAY RESULT in a Health and Safety concern
HVAC System	Bathroom missing cover	Unit - Convection/Radiant Heat System Covers Missing/Damaged (HVAC) - L3	 Convection/Radiant Heat System Cover Missing or Damaged This condition MAY RESULT in a Health and Safety concern
	Bedroom missing cove base	Unit - Damaged/ Deteriorated Trim (Walls - L3	- Trim is Damaged or Decayed - Greater than 50% of wall area
Walls	Living Area missing cove base	Unit - Damaged/ Deteriorated Trim (Walls - L2	- Trim is Damaged or Decayed - Greater than 10% to 50% of wall area
Walls	Bathroom issing cove base	Unit - Damaged/ Deteriorated Trim (Walls - L2	- Trim is Damaged or Decayed - Greater than 10% to 50% of wall area
Health And Safety Def	iciencies		
Hazards		HS - Sharp Edges (Hazards) (NLT) - L3	- Sharp Edges - This COULD cause cutting/breaking of skin or other bodily harm.
Hazards	missing cover	HS - Sharp Edges (Hazards) (NLT) - L3	- Sharp Edges - This COULD cause cutting/breaking of skin or other bodily harm.
Hazards	sharp edges radiator	HS - Sharp Edges (Hazards) (NLT) - L3	- Sharp Edges - This COULD cause cutting/breaking of skin or other bodily harm.

Building 1 - TBD[Sample,Inspected] - Unit 405

ltem	Location/Comments	Deficiency/Severity	Decisions
Non-Health And Safet	y Deficiencies		
Kitchen Items	Kitchen broken draw	Unit - Cabinets - Missing/ Damaged (Kitchen) - L2	 Kitchen Cabinets Cabinets, doors, shelves, o laminate damaged or missing 10% to 50% of cabinets, doors, shelves, or laminate damaged or missing
Windows	Living Area missing 2 screens	Unit - Damaged/Missing Screens (Windows) - L1	 Screens One or more screens in a unit are punctured, torn or otherwise damaged or missing
Health And Safety Def	iciencies		
Windows	Bedroom damagerbalast not syaying open	Unit - Inoperable/Not Lockable (Windows) (NLT) - L3	 Lock/Operability Window cannot be opened or will not stay open (If the window is designed to do so.) Window is on 4th floor or above There is NOT another operable window in the same floor area.
Building 1 - TBDISam	ole,Inspected] - Unit 410		
Non-Health And Safety			
Kitchen Items	Kitchen	Unit - Refrigerator - Missing	- Refrigerator

Building 1 - TBD[Sam	ole,Inspected] - Unit 410			
Non-Health And Safet	y Deficiencies		**	
Kitchen Items	Kitchen damaged seal	Unit - Refrigerator - Missing /Damaged/Inoperable	- Refrigerator - Door seals are deteriorated	
		(Kitchen) - L1		

Building 1 - TBD[Sample,Inspected] - Unit 414

None

Building 1 - TBD[Sample,Inspected] - Unit 419						
Non-Health And Safety Deficiencies						
Bathroom Items	Bathroom missing	Unit - Lavatory Sink - Damaged/Missing	- Bathroom Sink - A stopper is missing (only if			
		(Bathroom) - L1	there is no stopper in the visible area)			

Report generation date/time: 05/13/2022 06:35 PM Report template version: 04/15/2011 Note:

Page: 20 of 22

35 PM Score Version: 1 Page: 20 of 22 Note: The report generation date/time does not reflect the inspection release date/time.

		5 5 1 6 2	
ltem	Location/Comments	Deficiency/Severity	Decisions
	ple,Inspected] - Unit 502		
Non-Health And Safet	y Deficiencies		
Bathroom Items	Bathroom missing	Unit - Lavatory Sink - Damaged/Missing (Bathroom) - L1	 Bathroom Sink A stopper is missing (only if there is no stopper in the visible area)
Doors	Bathroom door not latching	Unit - Damaged Frames/ Threshold/Lintels/Trim (Doors) - L2	 All Other Doors (includes closet or other interior doors) Frame is damaged causing the door not to function or lock (this includes thresholds, lintels, trim, headers, and jambs)
Windows	Living Area damagedvseal	Unit- Missing/Deteriorated Caulking/Seals/Glazing Compound (Windows) - L3	 Caulking, Seals, or Glazing Compound (includes thermopane or insulated windows) Deteriorated or missing Window is damaged and no weather-resistant OR there is damage to the surrounding structure OR there is condensation or discoloration between the glass panes of a Thermopane

Building 1 - TBD[Sam	ole,Inspected] - Unit 506		· · · · · · · · · · · · · · · · · · ·
Non-Health And Safety	/ Deficiencies		
Health And Safety Def	iciencies		
	Bathroom not lighting at panel	Unit - Inoperable (Call-for-Aid) (NLT) - L3	Alerts local entities (on-site Tested - Call-for-Aid as installed does NOT serve i intended function

Building 1 - TBD[Sample,Inspected] - Unit 511					
Non-Health And S	afety Deficiencies				
Walls	Hallway hole in wall nis repair	Unit - Damaged (Walls) - L1	- Hole(s) - Between one square inch		

Report generation date/time: 05/13/2022 06:35 PM

Report template version: 04/15/2011

35 PM Score Version: 1 Page: 21 of 22 Note: The report generation date/time does not reflect the inspection release date/time.

ltem	Location/Comments	Deficiency/Severity	Decisions
	tape		and up to a sheet of paper,
e de la companya de l			but, you cannot see through
			the hole

Building 1 - TBD[Sample,Inspected] - Unit 602						
Non-Health And Safety	/ Deficiencies					
Health And Safety Defi	iciencies					
Call-for-Aid	Bathroom not lighting in lobby	Unit - Inoperable (Call-for-Aid) (NLT) - L3	Alerts local entering - Tested - Call-feinstalled does intended functions	or-Aid as NOT serve its		

Building 1 - TBD[Sample,Inspected] - Unit 606						
Non-Health And Safety Deficiencies						
Bathroom Items	Bathroom inop	Unit - Lavatory Sink - Damaged/Missing (Bathroom) - L1	 Bathroom Sink A stopper is missing (only if there is no stopper in the visible area) 			

Building 1 - TBD[Sample,Inspected] - Unit 612						
Non-Health And Safety Deficiencies Health And Safety Deficiencies						
Windows	Bedroom not stayin open	Unit - Inoperable/Not Lockable (Windows) (NLT) - L3	 Lock/Operability Window cannot be opened or will not stay open (If the window is designed to do 			
			so.) - Window is on 4th floor or above - There is NOT another			
			operable window in the same floor area.			

Notice: Modifications to the Inspection Summary Report

With the rollout of the new Uniform Physical Condition Standards (UPCS) inspection software (version 4.0). PIH-REAC now has the capability to collect more detailed information about observations made during the inspection of properties. Therefore, the report has been modified to provide this detailed information, and also to make the results of the inspection more clear. The following explains the major changes to the report.

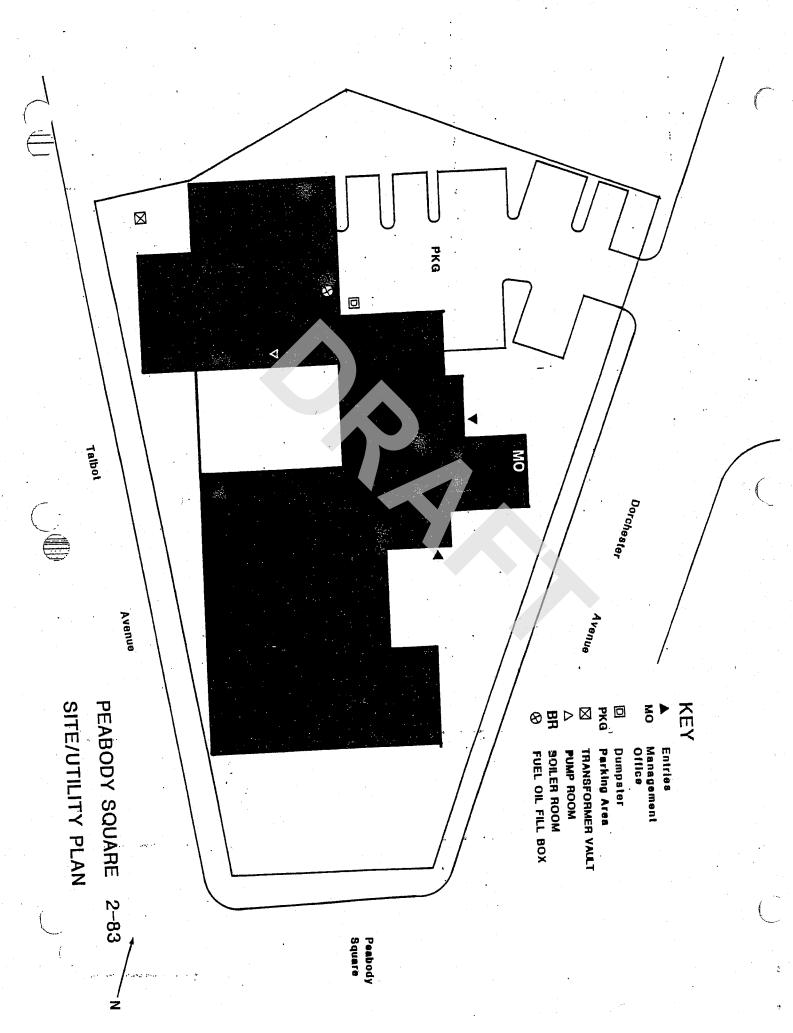
Changes to Score Summary - The section of the report, which summarizes the score, has been modified to better explain how the final score was derived for the property, and the source of lost points. Additionally, score information from the two most recent inspections of the property is provided to allow comparison to this inspection's score.

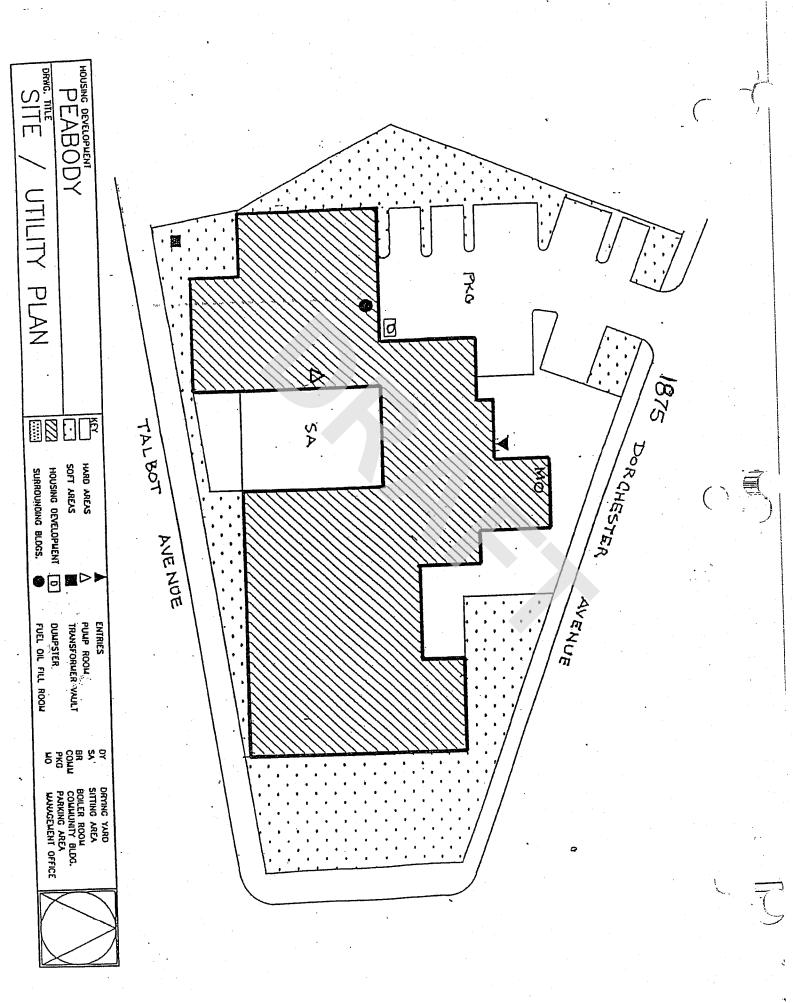
Addition of scored and non-scored deficiency reports - The section of the report that displays observed deficiencies has been divided into two sections: the Score Report and the Deficiency Report. Non-scored deficiencies refer to multiple deficiencies of the same type observed with the same sub-area, they are reported for informational purposes only and are not scored. Only one deficiency of the same type for the same sub-area is counted for scoring purposes.

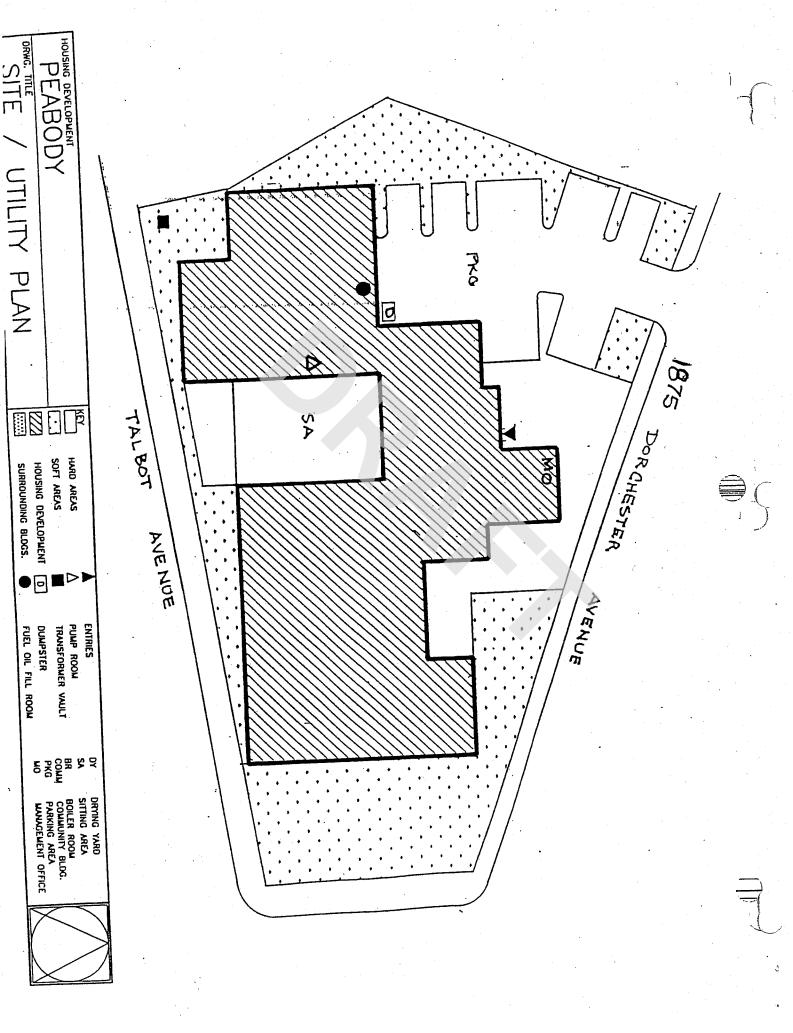
Score Report - a detailed account of only the scored deficiencies by sub-area.

Deficiency Report - A detailed account of all deficiencies, both scored and non-scored, by sub-area. In addition, standardized locations and more descriptive information for each deficiency are provided.

To read more about the above, and for additional assistance in understanding the report, you may access the Inspection Summary Report Guide (version 4.0) at http://www.hud.gov/offices/reac/products/pass/inspectionrpt40.cfm







APPENDIX G Property Evaluator Qualifications





KEITH HOFFSES ASSOCIATE CONSULTANT

EDUCATION

- Certificate, Franklin Institute of Boston (1980)
- Bachelor of Architecture, Boston Architectural College (1986)
- Certificate, Theater Design, Harvard University (1996)

CERTIFICATIONS

- Registered Architect, MA 6933
- Registered Architect, ME 3973
- National Council of Architectural Registration Boards, 58035

SUMMARY OF PROFESSIONAL EXPERIENCE

Mr. Hoffses has been active in the construction industry since 1980. His experience includes Property Condition Assessments (PCAs), Equity Property Condition Assessments (PCEs), HUD MAP, RAD and LEAN property condition assessments, feasibility studies, architectural design, construction supervision and construction.

PROJECT EXPERIENCE

Project experience for Mr. Hoffses includes:

- Various Locations throughout the United States and Puerto Rico, Property Condition Assessments for debt, equity and HUD - Mr. Hoffses has performed Property Condition Assessments on various property types including retail, multi-family, healthcare, hotel and industrial properties.
- Various Locations, FL, Roof Inspection Mr. Hoffses served as project manager for the roof inspections and report for several hospitality properties.
- State of FL, Project Manager Mr. Hoffses performed a comprehensive wind mitigation inspection of approximately 700 state owned buildings.
- Norfolk County, MA, Courthouse Study Mr. Hoffses served as project manager and performed a comprehensive analysis for potential capital improvements to the Norfolk County courthouses.
- MA, Public Facilities Department Study Mr. Hoffses performed cost estimating and reports for improvements to several city-owned buildings, including the police department, library and courthouse.
- Milwaukie, WI, Federal Plaza Study As project manager Mr. Hoffses performed a code and condition analysis on an existing downtown office building.
- Boston, MA, Student Housing Mr. Hoffses performed a feasibility study including schematic designs and reports for alterations to several Greater Boston buildings to house special needs students.
- New York, NY, High Rise Office Mr. Hoffses served as project manager for an analysis for potential buyers of a new high rise office building in mid-town Manhattan.
- Northampton, MA, State Hospital As project manager Mr. Hoffses prepared a study regarding the adaptive reuse of 5000 SF of ward space into offices.



Jeb Bonnett

Director of Building Assessments - HUD

EDUCATION

- B.B.A Finance, James Madison University
- Principles of Real Estate Program, James Madison University

CERTIFICATIONS

- HUD Multi-Family Accelerated Processing (MAP) Cost/A&E Seminar New York City
- HUD Multi-Family Accelerated Processing (MAP) PCNA Workshop Columbus
- Virginia Housing Development Authority Universal Design Training
- Fair Housing Act Accessibility Training Course- Phillip Zook
- Fair Housing Act Accessibility Training Seminar- Fair Housing Act First
- Elevator Training Courses Sanjay Kamani, QEI, KP Property Advisors LLC
- Building Performance Institute Training Services
- Building Specs Training Institute, Building/Design Inspection Courses

SUMMARY OF PROFESSIONAL EXPERIENCE

Mr. Bonnett has worked exclusively in the niche HUD real estate due diligence consulting industry since 2005. He has performed and directed thousands of building assessment projects for HUD MAP, HUD LEAN, and Public Housing Authority clients. He has expert knowledge of HUD's Capital Needs Assessment guidelines and software reporting requirements. In addition, he has extensive experience and training on numerous accessibility standards, including, UFAS, ADA, ANSI, and the Fair Housing Act Guidelines.

As Director of Building Assessments - HUD, Mr. Bonnett is responsible for providing direction for the development of HUD Building Assessment services throughout AEI. Day to day responsibilities include, creating organizational process assets, training internal and external stakeholders, identifying and understanding industry guidelines for HUD Building Assessment services, senior reviewing, project oversight, business development and client management.

PROJECT EXPERIENCE

Project experience for Mr. Bonnett includes:

- Performing and directing the successful completion of over 3,000 HUD MAP and HUD LEAN compliant Capital Needs Assessments.
- Performing and directing the successful completion of RAD and GPNA projects for over 100 HUD Public Housing Authority AMPs.
- Leading the creation of software reporting platforms to efficiently populate HUD's CNA E-Tool, RAD Tool, and GPNA Tool software systems.
- More than 5 years' experience in multifamily assessments including numerous assignments for Freddie Mac, Fannie Mae and HUD execution.
- Creating and performing HUD E-Tool training seminars for HUD MAP lenders and internal staff.

William David Taylor - National Client Manager - HUD

Training/Licenses/Registrations:

International Code Council Certified Building Inspector

International Code Council Certified Commercial Building Inspector

International Code Council Certified Residential Building Inspector

International Code Council Certified Accessibility Inspector / Plan

Examiner

Commonwealth of Virginia Certified Commercial Building Inspector

Commonwealth of Virginia Certified Residential Building Inspector

Integrated Pest Management in Multifamily Housing (Training)

International Code Council Accessibility & Usability for Residential Buildings (Training)

Integrated Pest Management in Multifamily Housing Course - National Healthy Homes Training Center

Property Maintenance Inspection, Electrical Inspection & Understanding Braced Walls Training by Virginia

Building Code Academy

Building Performance Institute (BPI) Certified Multifamily Building Analyst Professional Basics of Elevator Inspections given by Sanjay Kamani, QEI, KP Property Advisors LLC VHDA Universal Design Course

Education:

J. Sargent Reynolds Community College – Courses in Architectural Design

Experience:

Mr. Taylor has extensive experience with regards to commercial and residential construction, design, and inspection issues. Mr. Taylor has greater than fifteen (15) years' experience in the construction field. He was in the Building Inspections for the City of Richmond and did construction design for Virginia based construction and engineering firms. During his former employment he was responsible for design, review, and inspection for code compliance on multiple projects throughout the Commonwealth of Virginia. Mr. Taylor has attended specialized building classes and has in depth understanding regarding building construction and inspection. He has performed and multiple building assessment projects for HUD MAP, HUD LEAN, and Public Housing Authority clients. He is knowledgeable of HUD's Capital Needs Assessment guidelines and software. In addition, he has extensive experience and training on numerous accessibility standards, including, UFAS, ADA, ANSI, and the Fair Housing Act Guidelines.

As a Project Manager - HUD, Mr. Taylor is responsible for conducting and preparing Property Condition Reports, Project Capital Needs Assessments, and Phase I Environmental Site Assessments throughout AEI.



Mr. Taylor's HUD's industry experience includes:

- Performing RAD Physical Condition Assessments at more than 50 Public Housing Authority's
- More than 5 years' experience in multifamily assessments including numerous assignments for Freddie Mac, HUD, and Fannie Mae execution
- Performing over 200 HUD MAP 223(f) assessments.
- Preforming HUD Map 202 assessments in multiple states.
- Preforming over 100 HUD LEAN assessments.
- Preforming HUD MAP 223(a)(7) assessments.
- Preforming Tax Credit assessments in multiple states.
- Preforming HUD (SPRAC), HUD OAHP, Standard and Poor, ASTM, and Freddie Mac assessments.





INTERNATIONAL CODE COUNCIL WILLIAM TAYLOR

The International Code Council attests that the individual named on this certificate has satisfactorily demonstrated knowledge as required by the International Code Council by successfully completing the prescribed written examination based on codes and standards then in effect, and is hereby issued this certification as:

Accessibility Inspector/Plans Examiner

Given this day October 19, 2021

Certificate No. 8076685

Cindy Davis, CBO President, Board of Directors

Dominic Sims, CBO Chief Executive Officer



Roy Anderson PE - Seismic Services Manager, Building Assessments

University of California, San Diego; BS Structural Engineering 1990

Professional Engineer, California, Civil 82059
California Licensed General Contractor, B641049, Inactive
ATC First Responder Training, California OES Volunteer
Redwood Empire Remodelers Association, Board Member, Past President
Appointed to the City of Santa Rosa Board of Building Regulations Appeals, Chairman
Committee Member ASTM WK55885 Seismic Risk Assessment of Real Estate Portfolios
American Society of Civil Engineers (ASCE)
Structural Engineers Association of Northern California (SEAONC)
Earthquake Engineering Research Institute (EERI)

Mr. Anderson has over 39 years of construction, construction management, structural design, seismic retrofit, structural assessment, and commercial due diligence experience. He owned and operated a successful structural design consulting firm for over 14 years. His project experience includes public infrastructure, public works, and private developments including both residential and commercial projects. He has acted as a regional manager for a national consulting services firm overseeing property and casualty and seismic risk assessment operations in the western states, performing over 2000 Seismic Risk Assessment (Probable Maximum Loss) assessments and reports in the seismically active United States, Europe, and Mexico, over 100 Property Condition Assessments, and over 400 Property Damage Assessments for the insurance industry in 38 states. He has investigated and assessed damage in the 2014 Napa 6.0, Virginia 5.8, Oklahoma 5.7, and Northridge 6.7 earthquakes.

Mr. Anderson currently oversees and manages the Seismic Services Division of AEI's Building Assessments Department. Responsibilities include Senior Assessment of Seismic Risk Assessment Reports, Conducting Peer Reviews, scheduling, Seismic Retrofit Design, interfacing with Clients, providing outreach and education to Clients and Building Owners.

Some of his specific areas of expertise include: forensic analysis of architectural and structural damage, seismic assessments of buildings, structural remediation and rehabilitation of properties (URM, Historic, seismic, tornado, hurricane, flood, and fire), and structural design of swimming pools, wood and timber framed structures, structural steel structures, reinforced concrete structures, reinforced masonry structures, and premanufactured light gage steel structures.

Key experience for Mr. Anderson includes:

- Structural Design since 1991
- Seismic Retrofit Design since 1991
- Seismic Risk Assessments since 1994
- Forensic Assessments since 2007

Publications: 2016 ASTM Seismic Standards Update, California Mortgage Finance News, Fall 2016





Karla King, P.E., Esq., LEED AP

Executive Vice President

EDUCATION

- JD Law, Concentration in Environmental Law, Massachusetts School of Law, Andover, MA
- MS Engineering Management, Certificate in Environmental Management, Tufts University, Medford, MA
- BS Civil/Environmental Engineering, Minor in Business Management, Northeastern University, Boston, MA

CERTIFICATIONS

- Professional Engineer, Licensed in MA, CT, RI, VT, NH, ME, NY, NC
- LEED AP BD+C (Leadership in Energy and Environmental Design Accredited Professional Building Design and Construction)
- State Bar of Massachusetts, Admitted June 2017
- Massachusetts Certified Public Purchasing Official (MCPPO) Program Certification for School Project Designers and Owner's Project Managers
- OSHA 10-Hour Construction Certificate
- Confined Space and First Aid Training

SUMMARY OF PROFESSIONAL EXPERIENCE

Ms. King is both an environmental engineer and an attorney specializing in navigating sustainability and regulatory compliance to ensure business continuity and operational objectives. Ms. King works across multiple markets including retail, healthcare, life science, industrial, aerospace, municipal, water, telecommunications, and education through the investigate, plan, design, construct, and operate stages of a project's life cycle. Ms. King holds a BS in Civil/Environmental Engineering from Northeastern, a MS in Engineering Management from Tufts, and a JD from Massachusetts School of Law. She is a Professional Engineer licensed in MA, CT, RI, VT, NH, ME, NY, and NC.

As Executive Vice President at AEI, Ms. King will leverage AEI's existing building assessment, capital planning, construction risk management, energy efficiency, industrial hygiene, environmental health & safety, zoning and permitting, and resilience consulting expertise to provide full-service sustainability services to our clients.

In her previous role, Ms. King managed the Environmental, Social, & Governance (ESG) business unit which consisted of four practices:

 Environmental, Social & Governance Services: Supporting clients with ESG initiatives and goals including ESG benchmarking, reporting, and supporting services to improve ESG scores.

- Energy & Sustainability Services: Energy Audits (ASHRAE Level 1-3), Retro-Commissioning, Commissioning, Mechanical Electrical Plumbing (MEP) assessments, ESG consulting, Carbon Footprint Evaluations, Energy & Water Benchmarking
- Building Sciences: Asbestos Management, Lead-based Paint Management, Mold and Radon Investigation and Remediation, Indoor air quality services, Safety services, Building Construction and Demolition Environmental services
- Environmental, Health & Safety Services: Environmental Health & Safety (EHS) on-site support services, industrial hygiene, environmental permitting and compliance, Stormwater Pollution Prevention Plans (SWPPP), Spill Prevention Control & Countermeasure Plans (SPCC), air permitting, tank registration, wastewater permitting, wastewater operations support.
- Owner's Project Management Services: Owner's Project Management/Representation services supporting clients through the full project life cycle including pre-deal approval, due diligence, entitlements and permitting, design, and construction.

PROJECT EXPERIENCE

Project experience for Ms. King includes:

- Fox Rock Properties, Environmental Health & Safety and Energy & Sustainability Services: Services included indoor air quality assessments, Mechanical Electrical Plumbing (MEP) assessment, energy audits.
- Newton Pavilion, DCAMM, Boston, MA, Environmental Health & Safety/ COVID-19: Ms. King serviced as Principal-In-Charge for DCAMM for the Newton Pavilion Hospital with COVID-19 rapid response efforts by reviewing and approving cleaning protocols, including recommendations for the decontamination process and how the selected contractor should develop their work scope and plan. EBI also provided post-decommissioning assessment services, on-site coordination and facilitation of cleaning services, a mold assessment, and a review of the post-cleaning verification sampling plan and report.
- 7 -11 Project Management Services, Nationwide: Ms. King served as Principal-In-Charge for 7-11 Stores in multiple states. Projects included portfolio management, ground-up with and without gas, tenant improvements, business conversion programs, and build-to-suit projects. 7- 11 required a Program Manager to help manage their portfolio of projects from site due diligence through store turnover within the Northeast, Mid- Atlantic, and Florida regions. Services included Owner's Representation for projects in their portfolios throughout these regions.
- Novartis Institutes for BioMedical Research, Inc., Cambridge, MA: Compliance and Commissioning Services: Ms. King served as Principal- In-Charge for Novartis services from 2014-2020. She oversaw all permitting and environmental health and safety compliance efforts associated with Novartis' existing facilities as well as the \$600 Million Cambridge Campus Expansion Project. The Cambridge Campus Expansion project is a LEED Gold building consisting of two main biomedical buildings built upon a common below grade structure, vehicle parking garage, loading dock, building support spaces and central utilities trigeneration plant. Compliance and permitting services included stormwater, wastewater, health and safety, and laboratory safety. Services included full-time support throughout

- the project to ensure compliance and health and safety program implementation with the new buildings as well as serving as the Commissioning Agent for the Cambridge Campus Expansion Project through Skanska.
- Steward Healthcare, Compliance and CMMS Services: Services included Joint Commission compliance mock surveys, indoor air quality assessments, mold remediation, asset management, and CMMS implementation and management services.
- EMD Serono, Compliance and Commissioning Services, Billerica, MA: Ms. King served as Principal-In-Charge for EMD Serono. She managed the teams supporting EMD Serono for environmental health and safety compliance for the existing facilities as well as for their Billerica Campus Expansion including the addition of the Sagamore building, a R&D facility that received both LEED Platinum certification from the U.S. Green Building Council as well as LEED Gold certification for New and Existing Buildings from the International WELL Building Institute. Services also included commissioning services and energy audits.
- Borrego Solar: Services included preparation of SPCCs and Tier II reports for several solar facilities.
- AT& T Environmental Compliance and Regulatory Services, Nationwide: Ms. King served as Client Manager for all Environmental, Health, and Safety (EHS) services. The entire portfolio consists of sites across 34 states, largely in the Midwest, for which EBI has been serving since 2016. EH&S Services to AT&T have included: Air assessment and permitting; tank assessment and permitting; industrial hygiene services; hazardous materials inventory forms; air emissions inventory and reporting; methane site assessment; Spill Prevention, Control, and Countermeasure (SPCC) planning, facilities' plans, and construction phase services; site-specific Health and Safety Plans (HASPs).
- McDonald's Restaurants, Multiple Locations, Multiple States: Ms. King served as Principal-In-Charge for McDonald's architectural and engineering services. Services included project and portfolio management to 273 locations across 14 states simultaneously. Additional tasks have included MEP, structural, ADA audits, asbestos surveys, permit plans, and existing conditions plans. This work is being done concurrently with other large portfolios. Services included both new construction as well as renovations, additions and modifications to existing restaurants.
- Interplex, Environmental Health & Safety Support: Services included EHS gap assessment, air permitting, SPCC planning, wastewater operations support.
- AJAX, Groundwater Discharge Permitting Services: Ms. King managed the review and provided consulting services to assist in the purchase of a MassDEP Groundwater Discharge Permit associated with real estate property.
- Emmanuel College, Wastewater and EHS Services: Services included EHS and wastewater operation and maintenance services for Industrial Wastewater Treatment System and prepared Tier II report for hazardous materials stored onsite
- Good Start Genetics, Wastewater Operations & Maintenance: Services included wastewater operations and maintenance services for Industrial Wastewater Treatment System.
- GreenLight Biosciences: Services included preparation of MWRA Sewer User Discharge Permit Applications for Industrial Wastewater Treatment System (IWTS) for two new facilities in Medford, MA.

- Maverick Real Estate Partners LLC, Swansea Mall Wastewater Treatment Facility Assessment: As part of due diligence on retail mall property, Ms. King managed and prepared an assessment for a 90,000 gallon per day on-site wastewater treatment facility with groundwater discharge.
- Micron, Wastewater, SPCC, and SWPPP Services: Services included updates to Industrial Wastewater System Operations and Maintenance Manuals, Spill Prevention, Control and Countermeasure Plan and Stormwater Pollution Prevention Plan.
- Town of Milford, Site Development Water Peer Review: Services included peer review of the Water Distribution System Assessment for site development with significant water use.
- Belchertown NPDES Permitting Compliance: Services included management of the review of a draft National Pollutant Discharge Elimination System (NPDES) permit for the Belchertown Wastewater Treatment Facility.
- Marshfield Main Lift Station and Headworks Upgrade: Services included pump station upgrades and a headworks building for handling grit and screenings at a 2.1-mgd wastewater treatment facility in Marshfield, MA. Services included preparation of final design plans for the replacement of pumps at pump station, addition of building for the screenings and grit washing equipment, and addition of vortex grit removal system.
- Marshfield Avon Street and Central Street Pump Stations Upgrade: Services included design of a pump station upgrade for two pump stations in Marshfield, MA.
- Village Greens Wastewater Treatment Facility and Groundwater Discharge: Services included design and construction oversite of a 55,000 gallon per day onsite wastewater treatment facility system and on-site effluent disposal system in Littleton, MA. Services included preparation of a hydrogeologic report and corresponding permits for groundwater disposal and developed a set of permit plans for the design of a membrane bioreactor wastewater treatment facility.
- Madison Place Wastewater Treatment Facility and Groundwater Discharge: Services included design and oversite of the construction of a 22,000 gallon per day on-site wastewater treatment facility system and on-site effluent disposal system in Southborough, MA. Services included preparation of a hydrogeologic report and corresponding permits for groundwater disposal and developed a set of permit plans for the design of a membrane bioreactor wastewater treatment facility.
- Wayland Groundwater Discharge: Services included design of a wastewater effluent disposal area in Wayland, MA and completion of hydrogeologic reports and corresponding permits for groundwater disposal.
- Seabrook, NH MS4 and MSGP Stormwater Compliance Program: Services included coordination and completion of stormwater outfall mapping and investigations in Seabrook, NH as part of the Municipal Separate Storm Sewer Systems (MS4) permit program and the Multi-Sector General Permit (MSGP) at the Town's transfer station. MS4 permit program compliance included peer reviews of site developments and assessment for compliance with stormwater control measures.
- Westborough Wastewater Treatment Plant Upgrade: Services included design and management of upgrades to 7.68-mgd advanced treatment facility in Westborough, MA for phosphorus removal. As part of the preliminary design, coordinated pilot testing of four phosphorous treatment systems. Oversaw design and construction of the project including: tertiary treatment building for

- phosphorus removal utilizing Kruger ActiFlo®; modifications to the headworks, primary treatment facilities, and activated sludge process to achieve biological phosphorus reduction; addition of a third secondary clarifier; rehabilitation of filters; and upgrade to UV disinfection.
- Glen Ellen Country Club Wastewater Treatment Facility: Services included preparation of a Preliminary design report and designed wastewater collection system and wastewater treatment facility for a 341-unit housing development and 9-hole golf course at Glen Ellen Country Club in Millis, MA. Initiated design utilizing membrane bioreactor technology with potential for effluent wastewater reuse for use as golf course irrigation with the remaining effluent being discharged to subsurface disposal beds beneath the golf course.
- Nantucket Downtown Sewer Replacement: Services included design and construction services for replacement of wastewater infrastructure in the downtown area of Nantucket, MA to eliminate surge charging, infiltration/inflow problems, and deteriorated structural integrity of the pipes. Designed and oversaw replacement of 2.4 miles of sewer using pipe bursting and open trench excavation due to numerous utilities, high tidal influenced groundwater conditions, narrow roadways, and difficult soil conditions.
- North Weymouth/ Mill River Infiltration Rehabilitation: Services included oversite of the construction phase of this project, which consisted of pipe cleaning, inspection, testing, and sealing; manhole coating and repairs; chemical root treatment; cured-in-place pipe repairs using short liner technology; sealing and testing service connections; and other repairs and replacements.
- Sea Quarters Sewer System: Services included design and construction oversite
 of gravity sewer, force mains, and pump stations in a new development in New
 Seabury, MA.
- Bayview Sewer Extension Design: Services included the design of 13,000 linear feet of 8- and 10-inch gravity sewer, 1,000 linear feet of low-pressure sewer, 6,750 linear feet of force main, and two package suction lift pump stations to eliminate failing septic systems and provide service to properties within a coastal flood hazard area in Dartmouth, MA.
- Logan International Airport BIF Sewer Lift Station Upgrade: Services included the design of the replacement of self-priming suction pumps with submersible pumps for Massachusetts Port Authority.

PRESENTATIONS:

CREW Coastal Virginia "February Luncheon: Due Diligence & Construction in 2021", presentation on changes to the ASTM due diligence standard and the impacts of the pandemic on construction and transformation in the marketplace, February 2021.

Bisnow Boston "Health & Safety: What's Next for Building Management", a panel discussion on COVID-19 return to workplace, April 2020.